SECTION CONTENTS

Department Narrative
Department Budget
Distribution by Appropriation Classification
Personal Services, Summary of Positions
Summary of Positions by Grade
Grant Summary
Grant Budget(s)

070 - County Auditor	. H-	- 1
----------------------	------	-----

070 COUNTY AUDITOR

http://www.co.cook.il.us

OVERVIEW

DEPARTMENT MISSION

The Cook County Auditor maintains a proficient staff which audits County fee offices and information systems, works with external auditors on the County's annual audit and performs special audits as directed by the President and the County Board of Commissioners.

GOALS AND OBJECTIVES

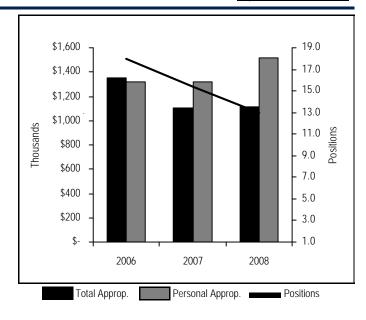
- Conduct work in a professional, efficient and timely manner.
- Effect change when needed and support existing good practices with technical assistance and audits.
- Promote efficiency, effectiveness, and accountability in government by providing independent and impartial reviews.

SUMMARY OF OPERATIONS

The County Auditor's Office is responsible for auditing the financial records of all County fee departments. The Auditor works with the external auditors on the County's annual financial audit, and performs audits of information systems in the County. The Auditor's Office also performs special audits as directed by the County Board President and County Board of Commissioners.

	Appropriations (\$thousands)						
Fund Category	2006 Adopted	2007 Adopted	2008 Approved & Adopted				
General	1,353.8	1,102.0	1,109.6				
Total	1,353.8	1,102.0	1,109.6				
	Adopted	Adopted	Adopted				
FTE Positions	18.0	15.4	13.0				

 $^{^{\}star}$ Grants prior to FY2008 can be found in Tab Z of the corresponding fiscal year.



MAJOR ACCOMPLISHMENTS

- Conducted a special audit of the controls of the financial operations of the Juvenile Temporary Detention Center.
- Issued a monthly report on the Status of Audit Recommendations to present the actions taken by various departments to implement audit recommendations.

KEY BUDGET INITIATIVES

 Create a financial control unit to perform functions such as reconciling timesheets to payroll records, looking for duplicate payments, determining that overtime has been properly authorized, and performing random payroll audits to deter potential payroll fraud.

PROGRAMS

AUDITS

The County Auditor's Office audits the financial records of all County departments that collect fees, works with the external auditors on the County's annual financial audit and performs special audits as directed by the President of the County Board or the County Board of Commissioners.

PERFORMANCE MEASURES AVAILABLE AT http://www.cookcountygov.com/taxonomy/Budget/Reports/cc_FY 2008-Q1_Performance_Report.pdf

Department 070 County Auditor

ACCOUNT NUMBER AND TITLE	2007 EXPENDITURES	07 ADJUSTED APPROPRIATION	APPROVED & ADOPTED	DIFFERENCE
PERSONAL SERVICES				
110 / 501010 Salaries and Wages of Regular Employees	1,087,006.94	1,141,048	1,071,700	(69,348)
185 / 501810 Professional and Technical Membership Fees	1,955.00	2,000	3,300	1,300
186 / 501860 Training Programs for Staff Personnel	6,426.44	6,750	9,000	2,250
190 / 501970 Transportation and Other Travel Expenses for Employees	75.00	75	1,000	925
PERSONAL SERVICES TOTAL	\$1,095,463.38	\$1,149,873	\$1,085,000	(64,873)
CONTRACTUAL SERVICES				
225 / 520260 Postage			100	100
240 / 520490 Printing and Publishing			300	300
250 / 520730 Premiums on Fidelity, Surety Bonds and Public Liability	272.00	275	300	25
260 / 520830 Professional and Managerial Services			15,000	15,000
CONTRACTUAL SERVICES TOTAL	\$272.00	\$275	\$15,700	15,425
SUPPLIES AND MATERIALS				
350 / 530600 Office Supplies	996.23	1,000	3,000	2,000
353 / 530640 Books, Periodicals, Publications, Archives and Data Services	1,736.62	1,750	2,500	750
388 / 531650 Computer Operation Supplies	129.00	717	1,000	283
SUPPLIES AND MATERIALS TOTAL	\$2,861.85	\$3,467	\$6,500	3,033
OPERATION AND MAINTENANCE				
441 / 540170 Maintenance and Repair of Data Processing Equipment and Software	1,368.00	1,368		(1,368)
441 / 540172 County Wide Contract for Maintenance of Data Processing Equipment			1,400	1,400
OPERATION AND MAINTENANCE TOTAL	\$1,368.00	\$1,368	\$1,400	32
RENTAL AND LEASING				
630 / 550010 Rental of Office Equipment	921.00	921		(921)
630 / 550018 County Wide Canon Photocopier Lease			1,000	1,000
RENTAL AND LEASING TOTAL	\$921.00	\$921	\$1,000	79
CONTINGENCY				
818 / 580033 Reimbursement to Designated Fund		(75,977)		75,977
CONTINGENCY TOTAL		(\$75,977)		75,977
OPERATING FUNDS TOTAL	\$1,100,886.23	\$1,079,927	\$1,109,600	29,673
New/Replacement Capital Equipment Request - 71700070*				
579 / 560450 Computer Equipment	81,916.12	110,120	8,000	(102,120)
NEW/REPLACEMENT CAPITAL EQUIPMENT REQUEST TOTAL	\$81,916.12	\$110,120	\$8,000	(102,120)

^{*} FY2007 Adjusted Appropriation and Expenditures for all capital equipment accounts represent the year-end balance and accummulated charges, respectively from current and previous fiscal years.

Department 070 County Auditor

			2007 Opriation		PROVED DOPTED
JOB CODE AND TITLE	GRADE	FTE POS.	SALARIES	FTE POS.	SALARIES
01 ADMINISTRATION					
01 SUPERVISORY AND CLERICAL - 0701406					
0128 County Auditor	24	1.0	\$143,061	1.0	\$150,299
0051 Administrative Assistant V	20			1.0	\$56,633
0936 Stenographer V	13		\$1		
		1.0	\$143,062	2.0	\$206,932
02 AUDITING					
01 PERFORMING FINANCIAL AND SPECIAL AUDITS AND INTERNAL CONTROL REVIEWS - 0701226					
0127 Auditing Supervisor	23	2.0	\$173,683	2.0	\$182,471
0137 Field Auditor V	21	5.0	\$385,198	4.0	\$387,975
0133 Field Auditor IV	19	4.2	\$255,770	1.0	\$324,468
0132 Field Auditor III	17	2.0	\$104,636	2.0	\$244,037
		13.2	\$919,287	9.0	\$1,138,951
02 PERFORMING AUDITS OF INFORMATION SYSTEMS AND APPLICATIONS - 0701227					
0127 Auditing Supervisor	23	1.0	\$91,023	1.0	\$95,628
0140 EDP Auditor V	21	0.2	\$20,712	1.0	\$79,820
		1.2	\$111,735	2.0	\$175,448
03 FINANCIAL CONTROL UNIT - 0700203					
0132 Field Auditor III	17		\$3		
			\$3		
TOTAL BUDGETED SALARIES AND POSITIONS		15.4	\$1,174,087	13.0	\$1,521,400
TURNOVER ADJUSTMENT					(\$449,700)
OPERATING FUNDS TOTAL		15.4	\$1,174,087	13.0	\$1,071,700

PERSONAL SERVICES - SUMMARY OF POSITIONS BY GRADE

Department 070 County Auditor

GRADE	2007 APPROPRIATIO			PROVED DOPTED	
	FTE POS.	SALARIES	FTE POS.	SALARIES	
24	1.0	\$143,061	1.0	\$150,299	
23	3.0	\$264,706	3.0	\$278,099	
21	5.2	\$405,910	5.0	\$467,795	
20			1.0	\$56,633	
19	4.2	\$255,770	1.0	\$324,468	
17	2.0	\$104,639	2.0	\$244,037	
13		\$1			
TOTAL BUDGETED SALARIES AND POSITIONS	15.4	\$1,174,087	13.0	\$1,521,400	
TURNOVER ADJUSTMENT				(449,700)	
OPERATING FUNDS TOTAL	15.4	\$1,174,087	13.0	\$1,071,700	

SECTION CONTENTS

Department Narrative
Department Budget
Distribution by Appropriation Classification
Personal Services, Summary of Positions
Summary of Positions by Grade
Grant Summary
Grant Budget(s)
- · ·

080 - C	Office of the Inspecto	r General	<i>I</i> -	1
---------	------------------------	-----------	------------	---

080 OFFICE OF THE INSPECTOR GENERAL

http://www.co.cook.il.us

OVERVIEW

DEPARTMENT MISSION

The Office of the Inspector General investigates citizen complaints relative to the performance of County employees with respect to any fraud, corruption or deceit in operating procedures. In addition, to improve the efficiency, effectiveness and economy through independent and objective investigations relating to the prevention of fraud, waste, mismanagment or misconduct in the operations of Cook County Government.

GOALS AND OBJECTIVES

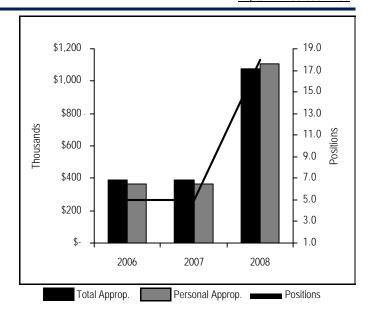
 By Fiscal Year 2008, fulfill the requirements of the new Office of the Independent Inspector General (OIIG) ordinance by having an operational fraud hotline. The OIIG will continue to identify fraud, waste, abuse or management within government and those who do business with the County.

SUMMARY OF OPERATIONS

Under the direction of the OIIG, the OIIG will investigate allegations of criminality, Shakman violations and Cook County administration rule violations. The OIIG will continue to review unsaafe and deficient services and make reasonable recommendations for improvement in an objective, timely and constructive way. The Office of the Inspector General has peace officer status in Illinois and has arrest, subpoena and warrant authority.

	Appropriations (\$thousands)						
Fund Category	2006 Adopted	2007 Adopted	2008 Approved & Adopted				
General	387.8	391.8	1,078.5				
Total	387.8	391.8	1,078.5				
	Adopted	Adopted	Adopted				
FTE Positions	5.0	5.0	18.0				

 $^{^{\}star}$ Grants prior to FY2008 can be found in Tab Z of the corresponding fiscal year.



MAJOR ACCOMPLISHMENTS

 The Office of the Inspector General increased its role in the reviewing of contract compliance involving County vendors.

KEY BUDGET INITIATIVES

 With increased staff, the Office of the Inspector General will work towards achieving the Board of Commissioners ordinance set forth,

PERFORMANCE MEASURES AVAILABLE AT http://www.cookcountygov.com/taxonomy/Budget/Reports/cc_FY 2008-Q1_Performance_Report.pdf

Department 080 Office of the Inspector General

ACCOUNT NUMBER AND TITLE	2007 EXPENDITURES	07 ADJUSTED APPROPRIATION	APPROVED & ADOPTED	DIFFERENCE
PERSONAL SERVICES				
110 / 501010 Salaries and Wages of Regular Employees	371,415.13	371,415	1,046,100	674,685
185 / 501810 Professional and Technical Membership Fees	194.70	392	400	8
186 / 501860 Training Programs for Staff Personnel		245	2,500	2,255
190 / 501970 Transportation and Other Travel Expenses for Employees		196	600	404
PERSONAL SERVICES TOTAL	\$371,609.83	\$372,248	\$1,049,600	677,352
CONTRACTUAL SERVICES				
225 / 520260 Postage	33.91	245	300	55
240 / 520490 Printing and Publishing	99.00	490	500	10
CONTRACTUAL SERVICES TOTAL	\$132.91	\$735	\$800	65
SUPPLIES AND MATERIALS				
350 / 530600 Office Supplies	2,399.51	2,951	4,000	1,049
353 / 530640 Books, Periodicals, Publications, Archives and Data Services		245	300	55
388 / 531650 Computer Operation Supplies		98	5,000	4,902
SUPPLIES AND MATERIALS TOTAL	\$2,399.51	\$3,294	\$9,300	6,006
OPERATION AND MAINTENANCE				
440 / 540130 Maintenance and Repair of Office Equipment		196	200	4
441 / 540170 Maintenance and Repair of Data Processing Equipment and Software	477.00	320	1,000	680
441 / 540172 County Wide Contract for Maintenance of Data Processing Equipment			400	400
444 / 540250 Maintenance and Repair of Automotive Equipment	1,569.85	5,390	5,500	110
445 / 540290 Operation of Automotive Equipment	1,185.37	980	3,000	2,020
OPERATION AND MAINTENANCE TOTAL	\$3,232.22	\$6,886	\$10,100	3,214
RENTAL AND LEASING				
630 / 550010 Rental of Office Equipment	475.00	466		(466)
630 / 550018 County Wide Canon Photocopier Lease			700	700
660 / 550130 Rental of Facilities	4,860.00	7,840	8,000	160
RENTAL AND LEASING TOTAL	\$5,335.00	\$8,306	\$8,700	394
OPERATING FUNDS TOTAL	\$382,709.47	\$391,469	\$1,078,500	687,031
New/Replacement Capital Equipment Request - 71700080*				
530 / 560510 Office Furnishings and Equipment	12,551.02	12,625		(12,625)
549 / 560610 Vehicle Purchase	59,181.57	84,326	18,000	(66,326)
579 / 560450 Computer Equipment	25,600.00	36,045		(36,045)
NEW/REPLACEMENT CAPITAL EQUIPMENT REQUEST TOTAL	\$97,332.59	\$132,996	\$18,000	(114,996)

^{*} FY2007 Adjusted Appropriation and Expenditures for all capital equipment accounts represent the year-end balance and accummulated charges, respectively from current and previous fiscal years.

Department 080 Office of the Inspector General

			2007 DPRIATION		ROVED OPTED	
JOB CODE AND TITLE	GRADE	FTE POS.	SALARIES	FTE POS.	SALARIES	
01 ADMINISTRATION						
01 SUPERVISORY AND CLERICAL - 0801224						
9028 Deputy Inspector General	24			1.0	\$105,000	
0062 Inspector General	24	1.0	\$99,969	1.0	\$150,000	
0048 Administrative Assistant III	16	1.0	\$48,757	1.0	\$51,555	
		2.0	\$148,726	3.0	\$306,555	
02 INVESTIGATIONS						
01 INVESTIGATIONS - 0801225						
0642 Investigator V	22	1.0	\$80,068	2.0	\$155,107	
0149 Investigator IV (Accountant)	21	1.0	\$74,864	1.0	\$78,652	
0150 Investigator III (Accountant)	20	1.0	\$67,703	4.0	\$242,305	
0639 Investigator II	16			8.0	\$327,096	
		3.0	\$222,635	15.0	\$803,160	
TOTAL BUDGETED SALARIES AND POSITIONS		5.0	\$371,361	18.0	\$1,109,800	
TURNOVER ADJUSTMENT					(\$63,700)	
OPERATING FUNDS TOTAL		5.0	\$371,361	18.0	\$1,046,100	

PERSONAL SERVICES - SUMMARY OF POSITIONS BY GRADE

Department 080 Office of the Inspector General

		2007 Appropriation		ROVED OOPTED
GRADE	FTE POS.	SALARIES	FTE POS.	SALARIES
24	1.0	\$99,969	2.0	\$255,000
22	1.0	\$80,068	2.0	\$155,107
21	1.0	\$74,864	1.0	\$78,652
20	1.0	\$67,703	4.0	\$242,305
16	1.0	\$48,757	9.0	\$378,651
TOTAL BUDGETED SALARIES AND POSITIONS	5.0	\$371,361	18.0	\$1,109,800
TURNOVER ADJUSTMENT				(63,700)
OPERATING FUNDS TOTAL	5.0	\$371,361	18.0	\$1,046,100

SECTION CONTENTS

Department Narrative
Department Budget
Distribution by Appropriation Classification
Personal Services, Summary of Positions
Summary of Positions by Grade
Grant Summary
Grant Budget(s)

OVERVIEW

DEPARTMENT MISSION

The Public Administrator's Office serves the citizens of Cook County by providing comprehensive investigative and estate administrative services for decedents dying in Cook County with unknown heirs.

GOALS AND OBJECTIVES

- Investigate existence of heirs.
- Address Claims against the estates.
- Ensure that the estate is administered according to Illinois Probate Law.
- Conduct investigations to discover all assets.
- · Secure the decedent's property.
- Make arrangements for the disposition of the decedent's remains.
- The Office of the Public Administrator is established by 755 ILCS 5/13-1 through 5/13-4. The Public Administrator's Office serves the citizens of Cook County by providing comprehensive investigative and estate administrative services for people who die in Cook County intestate (without a will), or where there is no person in Illinois with the right or desire to administer the estate. The services provided by the Public Administrator are to:
- The Public Administrator's Office serves the citizens of Cook County and the State of Illinois by providing comprehensive investigation and estate administrative services for decedents dying in Cook County with unknown heirs or known heirs at unknown locations and/or heirs who wish not or are unable to act.

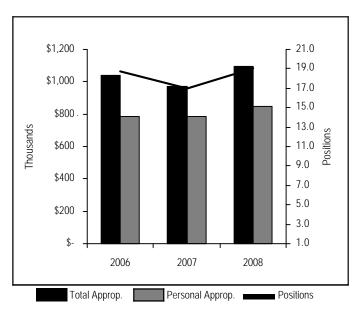
SUMMARY OF OPERATIONS

Investigations: Receive and write up cases from hospitals, nursing homes, funeral homes, police departments, Medical Examiner's Office, attorney's and the public. Authorize transfer of bodies to/from hospitals, funeral homes, nursing homes, and the Medical Examiners Office. Coordinate burial arrangements for all estates with friends, relatives, funeral homes, cemeteries. Conduct thorough investigations at decedent's residence and with friends relatives, coworkers and neighbors of decedent's. Collect all asset confirmations, real estate information to approximate total value of an estate. Properly clean out decedent's residences and sell goods and chattels pursuant to

Court Order. Heirship and Opening: Investigate possible heirs and collect all proper documents to Petition the Court to amend heirships. Open all estates with Court. Claims: Coordinate claims department. Send proper notice to claimants to file claims with Court. Document all Claim Orders in each file. Collections Bank Accounts/Stocks and Bonds: Collect all bank accounts and Stocks and Bonds of Decedents pursuant to Court Order. Coordinate with Banks and Brokerage Houses to collect all assets of decedents. Bookkeeping: Maintain accurate accounts of all decedents. Cut checks and make deposit for all decedents accounts. Accounts: Complete final accounts of decedents to prepare for attorney's to present to Court. document all estate transactions. Send notice to all heirs and obtain signed forms to present in Court. Contact accountants to prepare final returns and prepare Prepare and file inventory of final returns. Inventory: estates assets. Obtain an Administrator's bond if needed to protect estate assets. Send notice to heirs/attorneys.

	Appropriations (\$thousands)				
Fund Category	2006 Adopted	2007 2008 Ap d Adopted & Ado			
General	1,038.0	969.1	1,095.1		
Total	1,038.0	969.1	1,095.1		
	Adopted	Adopted	Adopted		
FTE Positions	18.7	17.0	19.0		

^{*} Grants prior to FY2008 can be found in Tab Z of the corresponding fiscal year.



390 PUBLIC ADMINISTRATOR

http://www.co.cook.il.us

MAJOR ACCOMPLISHMENTS

- 2007 year to date over 1.1 Million in Revenue
- 2006 year end over 1.3 Million in Revenue

STATISTICS

CRITERIA	2006	2007	2008 E
Estates Closed	88	90	90
Estates Opened	81	75	75
Investigations	1,215	900	900
Monies Deposited to County for Unknown Heirs	2,848,866	2,000,000	2,000,000

Department 390 Public Administrator

ACCOUNT NUMBER AND TITLE	2007 EXPENDITURES	07 ADJUSTED APPROPRIATION	APPROVED & ADOPTED	DIFFERENCE
PERSONAL SERVICES				
110 / 501010 Salaries and Wages of Regular Employees	752,286.24	752,286	846,500	94,214
190 / 501970 Transportation and Other Travel Expenses for Employees	8,177.00	8,820	8,900	80
PERSONAL SERVICES TOTAL	\$760,463.24	\$761,106	\$855,400	94,294
CONTRACTUAL SERVICES				
225 / 520260 Postage	4,870.64	4,900	4,900	
240 / 520490 Printing and Publishing	890.56	490	500	10
250 / 520730 Premiums on Fidelity, Surety Bonds and Public Liability	7,489.00	7,350	7,400	50
263 / 520930 Legal Fees	53,666.59	54,880	56,000	1,120
CONTRACTUAL SERVICES TOTAL	\$66,916.79	\$67,620	\$68,800	1,180
SUPPLIES AND MATERIALS				
350 / 530600 Office Supplies	3,085.30	3,430	3,500	70
353 / 530640 Books, Periodicals, Publications, Archives and Data Services	95.00	245	300	55
355 / 530700 Photographic and Reproduction Supplies	544.59	445	400	(45)
388 / 531650 Computer Operation Supplies	315.00	683	800	117
SUPPLIES AND MATERIALS TOTAL	\$4,039.89	\$4,803	\$5,000	197
OPERATION AND MAINTENANCE				
440 / 540130 Maintenance and Repair of Office Equipment	245.00	245	300	55
441 / 540170 Maintenance and Repair of Data Processing Equipment and Software	20,261.00	20,261	17,500	(2,761)
441 / 540172 County Wide Contract for Maintenance of Data Processing Equipment			2,000	2,000
OPERATION AND MAINTENANCE TOTAL	\$20,506.00	\$20,506	\$19,800	(706)
RENTAL AND LEASING				
630 / 550010 Rental of Office Equipment	2,529.00	3,204	3,300	96
630 / 550018 County Wide Canon Photocopier Lease			1,700	1,700
660 / 550130 Rental of Facilities	22,208.75	27,930	28,500	570
RENTAL AND LEASING TOTAL	\$24,737.75	\$31,134	\$33,500	2,366
CONTINGENCY				
834 / 580100 Reimbursement of Estates of Heirs' Deposit Account		9,800	5,000	(4,800)
890 / 580300 General and Contingent Expenses	55,635.94	58,814	107,600	48,786
CONTINGENCY TOTAL	\$55,635.94	\$68,614	\$112,600	43,986
OPERATING FUNDS TOTAL	\$932,299.61	\$953,783	\$1,095,100	141,317
New/Replacement Capital Equipment Request - 71700390*				
530 / 560510 Office Furnishings and Equipment	2,657.92	6,634		(6,634)
579 / 560450 Computer Equipment	44,367.69	48,000	1,000	(47,000)
590 / 567020 Equipment or Improvements Not Otherwise Classified	4,900.00	4,900		(4,900)
NEW/REPLACEMENT CAPITAL EQUIPMENT REQUEST TOTAL	\$51,925.61	\$59,534	\$1,000	(58,534)

^{*} FY2007 Adjusted Appropriation and Expenditures for all capital equipment accounts represent the year-end balance and accummulated charges, respectively from current and previous fiscal years.

Department 390 Public Administrator

		2007 Appropriation			PROVED DOPTED
JOB CODE AND TITLE	GRADE	FTE POS.	SALARIES	FTE POS.	SALARIES
01 ADMINISTRATIVE & CLERICAL					
01 ADMINISTRATIVE AND CLERICAL - 3900642					
0644 Assistant To Public Administrator	21	1.0	\$62,454	1.0	\$68,728
0252 Business Manager II	20	1.0	\$60,849	1.0	\$66,793
0048 Administrative Assistant III	16	1.0	\$52,094	1.0	\$54,729
1512 Caseworker II	14	1.0	\$42,697	1.0	\$45,691
		4.0	\$218,094	4.0	\$235,941
02 INVESTIGATIONS					
01 INVESTIGATIONS - 3900643					
0641 Investigator IV	20	1.0	\$71,933	1.0	\$75,573
0640 Investigator III	18	1.0	\$56,541	2.0	\$107,220
0638 Investigator I	14	2.0	\$84,287	2.0	\$90,458
		4.0	\$212,761	5.0	\$273,251
03 CLERICAL					
01 CLERICAL - 3900644					
0907 Clerk V	11	4.0	\$131,274	5.0	\$168,193
0935 Stenographer IV	11	5.0	\$166,314	5.0	\$169,034
		9.0	\$297,588	10.0	\$337,227
TOTAL BUDGETED SALARIES AND POSITIONS		17.0	\$728,443	19.0	\$846,500
TURNOVER ADJUSTMENT					
OPERATING FUNDS TOTAL		17.0	\$728,443	19.0	\$846,500

PERSONAL SERVICES - SUMMARY OF POSITIONS BY GRADE

Department 390 Public Administrator

		2007 APPROPRIATION		ROVED OPTED	
GRADE	FTE POS.	SALARIES	FTE POS.	SALARIES	
21	1.0	\$62,454	1.0	\$68,728	
20	2.0	\$132,782	2.0	\$142,366	
18	1.0	\$56,541	2.0	\$107,220	
16	1.0	\$52,094	1.0	\$54,729	
14	3.0	\$126,984	3.0	\$136,149	
11	9.0	\$297,588	10.0	\$337,227	
TOTAL BUDGETED SALARIES AND POSITIONS	17.0	\$728,443	19.0	\$846,500	
TURNOVER ADJUSTMENT					
OPERATING FUNDS TOTAL	17.0	\$728,443	19.0	\$846,500	



SECTION CONTENTS

Department Narrative
Department Budget
Distribution by Appropriation Classification
Personal Services, Summary of Positions
Summary of Positions by Grade
Grant Summary
Grant Budget(s)

018 -	Office of the Coun	ty Commissioners	K-	- 1
-------	--------------------	------------------	----	-----

018 OFFICE OF THE COUNTY COMMISSIONERS

http://www.co.cook.il.us

OVERVIEW

DEPARTMENT MISSION

The Office of the Board of Commissioners assists all committees and subcommittees of the Board of Commissioners in performing their duties pursuant to County Ordinances and Board Rules.

GOALS AND OBJECTIVES

- Schedules inner-office and public use of the County Board Room
- Coordinate public hearings on various issues as well as the annual budget meetings.
- Prepare the public meeting notices and write the Committee Reports for all meetings called by the respective Chairman
- Hold the communication and backup records of all items referred to the Board's legislative committees and subcommittees
- Prepare the regularly scheduled Finance, Roads & Bridges, and Zoning & Building meetings notices, agendas and reports
- Staff the regular County Board meetings
- · oversee the Board's administrative and office budgets

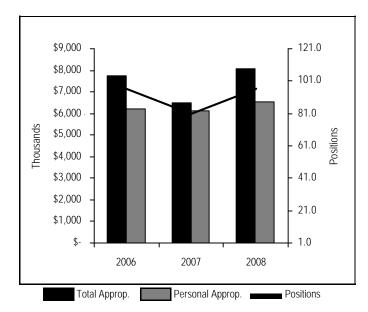
SUMMARY OF OPERATIONS

The Secretary of the Board of Commissioners serves as the liason between the President's Office and the Board of Commissioners, attends all County Board Meetings and committee meetings and works with the Clerk of the Board to prepare the agenda for Board Meetings. Further responsibilities include preparing of meeting notices and agendas, recording all meetings, and handling the payroll and accounts payable functions for the Board. Additionally, the Secretary's Office drafts resolutions and ordinances, and monitors all proposed legislation in the Illinois General Assembly. For Fiscal Year 2007 Budgets for the Secretary of the Board and each Cook County Commissioners are presented separately. Some accounts in the Secretary of the Board's Business Unit are shared by all Commissioners.

	Appropriations (\$thousands)					
Fund Category	2006 Adopted	2007 Adopted	2008 Approved & Adopted			
General	7,755.2	6,483.3	8,092.8			

	Appropriations (\$thousands)					
Fund Category	2006 Adopted	2007 Adopted	2008 Approved & Adopted			
Total	7,755.2	6,483.3	8,092.8			
	Adopted	Adopted	Adopted			
FTE Positions	96.0	81.1	96.5			

^{*} Grants prior to FY2008 can be found in Tab Z of the corresponding fiscal year.



MAJOR ACCOMPLISHMENTS

- Installing Wireless Internet Access to the Cook County Board Room
- Renovation of the Cook County Board Room

KEY BUDGET INITIATIVES

 Increased the number of households able to view Cook County Board Meetings while decreasing production cost.

PERFORMANCE MEASURES AVAILABLE AT http://www.cookcountygov.com/taxonomy/Budget/Reports/cc_FY 2008-Q1_Performance_Report.pdf

ACCOUNT NUMBER AND TITLE	2007 EXPENDITURES	07 ADJUSTED APPROPRIATION	APPROVED & ADOPTED	DIFFERENCE
0181439 Finance Committee				
PERSONAL SERVICES				
109 / 501030 Turnover Adjustment	070.047.40	000 407	(9,707)	(9,707)
110 / 501010 Salaries and Wages of Regular Employees	270,216.63	302,107	347,302	45,195
PERSONAL SERVICES TOTAL	\$270,216.63	\$302,107	\$337,595	35,488
SUPPLIES AND MATERIALS 353 / 530640 Books, Periodicals, Publications, Archives and Data Services	709.00	1,000	500	(500)
398 / 531940 Office Expenses - Chairman, Committee on Finance		5,000	5,000	, ,
SUPPLIES AND MATERIALS TOTAL	\$709.00	\$6,000	\$5,500	(500)
BUSINESS UNIT OPERATING FUNDS TOTAL	\$270,925.63	\$308,107	\$343,095	34,988
0181901 First District				
PERSONAL SERVICES				
109 / 501030 Turnover Adjustment			(104,242)	(104,242)
110 / 501010 Salaries and Wages of Regular Employees	262,052.89	304,884	352,000	47,116
PERSONAL SERVICES TOTAL	\$262,052.89	\$304,884	\$247,758	(57,126)
CONTRACTUAL SERVICES 260 / 520830 Professional and Managerial Services	24,000.00		104,242	104,242
CONTRACTUAL SERVICES TOTAL	\$24,000.00	· 	\$104,242	104,242
SUPPLIES AND MATERIALS	Ψ2 1,000.00		\$101,212	101,212
350 / 530600 Office Supplies	11,231.49	8,000	5,820	(2,180)
SUPPLIES AND MATERIALS TOTAL	\$11,231.49	\$8,000	\$5,820	(2,180)
OPERATION AND MAINTENANCE				
429 / 540090 Utilities	3,600.00	4,410		(4,410)
OPERATION AND MAINTENANCE TOTAL	\$3,600.00	\$4,410		(4,410)
RENTAL AND LEASING 660 / 550130 Rental of Facilities	16,800.00	18,825	18,825	
RENTAL AND LEASING TOTAL	\$16,800.00	\$18,825	\$18,825	
CONTINGENCY	\$10,000.00	\$10,025	\$10,025	
890 / 580300 General and Contingent Expenses	14,400.00	12,400	14,400	2,000
CONTINGENCY TOTAL	\$14,400.00	\$12,400	\$14,400	2,000
BUSINESS UNIT OPERATING FUNDS TOTAL	\$332,084.38	\$348,519	\$391,045	42,526
0181902 Second District				
PERSONAL SERVICES				
109 / 501030 Turnover Adjustment			(28,680)	(28,680)
110 / 501010 Salaries and Wages of Regular Employees	264,048.87	265,013	352,000	86,987
PERSONAL SERVICES TOTAL	\$264,048.87	\$265,013	\$323,320	58,307
CONTRACTUAL SERVICES 260 / 520830 Professional and Managerial Services			10,000	10,000
289 / 521220 Technical Services for the Cook County Board of Commissioner			8,000	8,000
CONTRACTUAL SERVICES TOTAL		· ——	\$18,000	18,000
SUPPLIES AND MATERIALS			4.0,000	.5,555
350 / 530600 Office Supplies	12,439.88	6,000	14,000	8,000
SUPPLIES AND MATERIALS TOTAL	\$12,439.88	\$6,000	\$14,000	8,000
OPERATION AND MAINTENANCE				
429 / 540090 Utilities	2,340.00	4,410	6,600	2,190
OPERATION AND MAINTENANCE TOTAL	\$2,340.00	\$4,410	\$6,600	2,190

ACCOUNT NUMBER AND TITLE	2007 EXPENDITURES	07 ADJUSTED APPROPRIATION	APPROVED & ADOPTED	DIFFERENCE
RENTAL AND LEASING				
660 / 550130 Rental of Facilities	18,060.00	18,825	19,000	175
RENTAL AND LEASING TOTAL	\$18,060.00	\$18,825	\$19,000	175
CONTINGENCY				
890 / 580300 General and Contingent Expenses	9,771.43	10,400	14,400	4,000
CONTINGENCY TOTAL	\$9,771.43	\$10,400	\$14,400	4,000
BUSINESS UNIT OPERATING FUNDS TOTAL	\$306,660.18	\$304,648	\$395,320	90,672
0181903 Third District				
PERSONAL SERVICES				
109 / 501030 Turnover Adjustment			(125,750)	(125,750)
110 / 501010 Salaries and Wages of Regular Employees	202,988.84	281,024	352,000	70,976
PERSONAL SERVICES TOTAL	\$202,988.84	\$281,024	\$226,250	(54,774)
CONTRACTUAL SERVICES				
260 / 520830 Professional and Managerial Services			115,070	115,070
289 / 521220 Technical Services for the Cook County Board of Commissioner			23,400	23,400
CONTRACTUAL SERVICES TOTAL			\$138,470	138,470
SUPPLIES AND MATERIALS 250 / 520400 Office Supplies	10.873.51	12,000	12 000	
350 / 530600 Office Supplies		12,000	12,000	
SUPPLIES AND MATERIALS TOTAL	\$10,873.51	\$12,000	\$12,000	
CONTINGENCY 890 / 580300 General and Contingent Expenses	14,400.00	14,400	14,400	
CONTINGENCY TOTAL	\$14,400.00	\$14,400	\$14,400	
BUSINESS UNIT OPERATING FUNDS TOTAL	\$228,262.35	\$307,424	\$391,120	83,696
0181917 Fourth District	1 1	7551,121	,,,,,,,	55,515
PERSONAL SERVICES				
109 / 501030 Turnover Adjustment			(29,000)	(29,000)
110 / 501010 Salaries and Wages of Regular Employees	205,233.66	285,160	352,001	66,841
130 / 501320 Salaries and Wages of Extra Employees	20,666.19			
PERSONAL SERVICES TOTAL	\$225,899.85	\$285,160	\$323,001	37,841
CONTRACTUAL SERVICES				
289 / 521220 Technical Services for the Cook County Board of Commissioner			10,000	10,000
CONTRACTUAL SERVICES TOTAL			\$10,000	10,000
SUPPLIES AND MATERIALS	7,022,07	12,000	12,000	
350 / 530600 Office Supplies	7,023.06	12,000	12,000	
SUPPLIES AND MATERIALS TOTAL OPERATION AND MAINTENANCE	\$7,023.06	\$12,000	\$12,000	
429 / 540090 Utilities		4,410	4,410	
OPERATION AND MAINTENANCE TOTAL		\$4,410	\$4,410	
RENTAL AND LEASING		¥ 1/1.13	4.7.10	
660 / 550130 Rental of Facilities	11,000.00	18,825	18,825	
RENTAL AND LEASING TOTAL	\$11,000.00	\$18,825	\$18,825	_
CONTINGENCY				
890 / 580300 General and Contingent Expenses	14,400.00	14,400	22,720	8,320
CONTINGENCY TOTAL	\$14,400.00	\$14,400	\$22,720	8,320
BUSINESS UNIT OPERATING FUNDS TOTAL	\$258,322.91	\$334,795	\$390,956	56,161

ACCOUNT NUMBER AND TITLE	2007 EXPENDITURES	07 ADJUSTED APPROPRIATION			
0181904 Fifth District					
PERSONAL SERVICES					
110 / 501010 Salaries and Wages of Regular Employees °	300,903.30	281,953	338,920	56,967	
PERSONAL SERVICES TOTAL	\$300,903.30	\$281,953	\$338,920	56,967	
SUPPLIES AND MATERIALS 350 / 530600 Office Supplies	11,922.26	12,000	12,000		
SUPPLIES AND MATERIALS TOTAL	\$11,922.26	\$12,000	\$12,000		
OPERATION AND MAINTENANCE					
429 / 540090 Utilities	3,600.00	4,410	4,410		
OPERATION AND MAINTENANCE TOTAL	\$3,600.00	\$4,410	\$4,410		
RENTAL AND LEASING 660 / 550130 Rental of Facilities	17,520.00	18,825	18,825		
RENTAL AND LEASING TOTAL CONTINGENCY	\$17,520.00	\$18,825	\$18,825		
890 / 580300 General and Contingent Expenses	13,828.57	14,400	16,800	2,400	
CONTINGENCY TOTAL	\$13,828.57	\$14,400	\$16,800	2,400	
BUSINESS UNIT OPERATING FUNDS TOTAL	\$347,774.13	\$331,588	\$390,955	59,367	
0181905 Sixth District					
PERSONAL SERVICES					
109 / 501030 Turnover Adjustment		(48,464)		48,464	
110 / 501010 Salaries and Wages of Regular Employees	279,740.00	327,309	352,000	24,691	
PERSONAL SERVICES TOTAL	\$279,740.00	\$278,845	\$352,000	73,155	
SUPPLIES AND MATERIALS 350 / 530600 Office Supplies	3,955.17	3,976	4,344	368	
SUPPLIES AND MATERIALS TOTAL	\$3,955.17	\$3,976	\$4,344	368	
OPERATION AND MAINTENANCE	40/100111	40,77.0	ψ.,e		
429 / 540090 Utilities	4,080.00	4,320	4,320		
OPERATION AND MAINTENANCE TOTAL	\$4,080.00	\$4,320	\$4,320		
RENTAL AND LEASING					
660 / 550130 Rental of Facilities	15,600.00	15,600	15,600		
RENTAL AND LEASING TOTAL CONTINGENCY	\$15,600.00	\$15,600	\$15,600		
890 / 580300 General and Contingent Expenses	11,952.00	11,952	14,448	2,496	
CONTINGENCY TOTAL	\$11,952.00	\$11,952	\$14,448	2,496	
BUSINESS UNIT OPERATING FUNDS TOTAL	\$315,327.17	\$314,693	\$390,712	76,019	
0181906 Seventh District	,	, , , , , ,	, ,		
PERSONAL SERVICES					
110 / 501010 Salaries and Wages of Regular Employees °	287,884.21	272,621	340,120	67,499	
PERSONAL SERVICES TOTAL	\$287,884.21	\$272,621	\$340,120	67,499	
SUPPLIES AND MATERIALS	4 4 7 0 0 4	10.000	10.000		
350 / 530600 Office Supplies	4,173.24	10,000	10,000		
SUPPLIES AND MATERIALS TOTAL OPERATION AND MAINTENANCE	\$4,173.24	\$10,000	\$10,000		
429 / 540090 Utilities	598.05	1,000	1,000		
OPERATION AND MAINTENANCE TOTAL	\$598.05	\$1,000	\$1,000		
	40.000	71,000	÷1,000		

[°] This difference is due to employees on the payroll between December 2006 thru April 2007. Cook County was obligated to payout any incurred payroll and compensation benefits during this period. Layoffs occurred during March and April 2007, which was after the FY2007 budget was passed on February 23, 2007.

ACCOUNT NUMBER AND TITLE	2007 EXPENDITURES	07 ADJUSTED APPROPRIATION	APPROVED & ADOPTED	DIFFERENCE
RENTAL AND LEASING				
660 / 550130 Rental of Facilities	12,600.00	12,600	13,800	1,200
RENTAL AND LEASING TOTAL	\$12,600.00	\$12,600	\$13,800	1,200
CONTINGENCY				
890 / 580300 General and Contingent Expenses	14,288.00	8,288	14,412	6,124
CONTINGENCY TOTAL	\$14,288.00	\$8,288	\$14,412	6,124
BUSINESS UNIT OPERATING FUNDS TOTAL	\$319,543.50	\$304,509	\$379,332	74,823
0181907 Eighth District				
PERSONAL SERVICES				
109 / 501030 Turnover Adjustment		(52,732)		52,732
110 / 501010 Salaries and Wages of Regular Employees	271,667.73	325,052	299,604	(25,448)
130 / 501320 Salaries and Wages of Extra Employees	1,138.76			
PERSONAL SERVICES TOTAL	\$272,806.49	\$272,320	\$299,604	27,284
CONTRACTUAL SERVICES 289 / 521220 Technical Services for the Cook County Board of Commissioner	3,866.66		49,716	49,716
CONTRACTUAL SERVICES TOTAL	\$3,866.66	· ·	\$49,716	49,716
SUPPLIES AND MATERIALS				
350 / 530600 Office Supplies	1,000.00	1,000	1,000	
SUPPLIES AND MATERIALS TOTAL	\$1,000.00	\$1,000	\$1,000	
OPERATION AND MAINTENANCE	4 000 00			
429 / 540090 Utilities	4,080.00	4,410	4,410	
OPERATION AND MAINTENANCE TOTAL	\$4,080.00	\$4,410	\$4,410	
RENTAL AND LEASING 660 / 550130 Rental of Facilities	15,600.00	18,825	18,825	
	-			
RENTAL AND LEASING TOTAL CONTINGENCY	\$15,600.00	\$18,825	\$18,825	
890 / 580300 General and Contingent Expenses	14,400.00	14,400	14,400	
CONTINGENCY TOTAL	\$14,400.00	\$14,400	\$14,400	
BUSINESS UNIT OPERATING FUNDS TOTAL	\$311,753.15	\$310,955	\$387,955	77,000
0181908 Ninth District	ψ511,755.15	\$0.10,700	4307,703	77,000
PERSONAL SERVICES				
109 / 501030 Turnover Adjustment			(27,000)	(27,000)
110 / 501010 Salaries and Wages of Regular Employees °	301,160.97	299,067	352,000	52,933
PERSONAL SERVICES TOTAL	\$301,160.97	\$299,067	\$325,000	25,933
SUPPLIES AND MATERIALS				
350 / 530600 Office Supplies	1,526.97	4,000	28,320	24,320
SUPPLIES AND MATERIALS TOTAL	\$1,526.97	\$4,000	\$28,320	24,320
RENTAL AND LEASING				
660 / 550130 Rental of Facilities	16,664.00	14,193	18,672	4,479
RENTAL AND LEASING TOTAL CONTINGENCY	\$16,664.00	\$14,193	\$18,672	4,479
890 / 580300 General and Contingent Expenses	13,200.00	14,400	14,400	
CONTINGENCY TOTAL	\$13,200.00	\$14,400	\$14,400	
BUSINESS UNIT OPERATING FUNDS TOTAL	\$332,551.94	\$331,660	\$386,392	54,732

[°] This difference is due to employees on the payroll between December 2006 thru April 2007. Cook County was obligated to payout any incurred payroll and compensation benefits during this period. Layoffs occurred during March and April 2007, which was after the FY2007 budget was passed on February 23, 2007.

ACCOUNT NUMBER AND TITLE	2007 EXPENDITURES	07 ADJUSTED APPROPRIATION	APPROVED & ADOPTED	DIFFERENCE
0181909 Tenth District				_
PERSONAL SERVICES 110 / 501010 Salaries and Wages of Regular Employees °	276,658.88	274,259	341,320	67,061
PERSONAL SERVICES TOTAL	\$276,658.88	\$274,259	\$341,320	67,061
SUPPLIES AND MATERIALS				
350 / 530600 Office Supplies	6,778.62	7,000	7,000	
SUPPLIES AND MATERIALS TOTAL	\$6,778.62	\$7,000	\$7,000	
RENTAL AND LEASING 660 / 550130 Rental of Facilities	16,800.00	16,800	16,800	
RENTAL AND LEASING TOTAL	\$16,800.00	\$16,800	\$16,800	
CONTINGENCY	\$10,000.00	\$10,000	\$10,000	
890 / 580300 General and Contingent Expenses	11,250.00	11,400	11,400	
CONTINGENCY TOTAL	\$11,250.00	\$11,400	\$11,400	
BUSINESS UNIT OPERATING FUNDS TOTAL	\$311,487.50	\$309,459	\$376,520	67,061
0181910 Eleventh District				
PERSONAL SERVICES				
110 / 501010 Salaries and Wages of Regular Employees	72,318.50	146,447	267,000	120,553
PERSONAL SERVICES TOTAL	\$72,318.50	\$146,447	\$267,000	120,553
SUPPLIES AND MATERIALS 350 / 530600 Office Supplies	3,571.47	12,000	12,000	
SUPPLIES AND MATERIALS TOTAL	\$3,571.47	\$12,000	\$12,000	
OPERATION AND MAINTENANCE	ψ3,371.47	\$12,000	\$12,000	
429 / 540090 Utilities		1	3,236	3,235
OPERATION AND MAINTENANCE TOTAL		\$1	\$3,236	3,235
RENTAL AND LEASING				
660 / 550130 Rental of Facilities		1	14,119	14,118
RENTAL AND LEASING TOTAL		\$1	\$14,119	14,118
CONTINGENCY 890 / 580300 General and Contingent Expenses		1	9,600	9,599
CONTINGENCY TOTAL		\$1	\$9,600	9,599
BUSINESS UNIT OPERATING FUNDS TOTAL	\$75,889.97	\$158,450	\$305,955	147,505
0181911 Twelfth District	Ψ/0,007.77	ψ130, 130	Ψ000,700	117,500
PERSONAL SERVICES				
110 / 501010 Salaries and Wages of Regular Employees	248,890.85	263,364	311,320	47,956
PERSONAL SERVICES TOTAL	\$248,890.85	\$263,364	\$311,320	47,956
CONTRACTUAL SERVICES				
289 / 521220 Technical Services for the Cook County Board of Commissioner	4,000.00		34,000	34,000
CONTRACTUAL SERVICES TOTAL	\$4,000.00		\$34,000	34,000
SUPPLIES AND MATERIALS 350 / 530600 Office Supplies	13,426.57	12,000	12,000	
SUPPLIES AND MATERIALS TOTAL	\$13,426.57	\$12,000	\$12,000	
OPERATION AND MAINTENANCE	7.0,120.07	¥.2,000	4.2,550	
429 / 540090 Utilities		1,608	1,062	(546)
OPERATION AND MAINTENANCE TOTAL		\$1,608	\$1,062	(546)
RENTAL AND LEASING				=
660 / 550130 Rental of Facilities	9,600.00	9,654	10,200	546

[°] This difference is due to employees on the payroll between December 2006 thru April 2007. Cook County was obligated to payout any incurred payroll and compensation benefits during this period. Layoffs occurred during March and April 2007, which was after the FY2007 budget was passed on February 23, 2007.

ACCOUNT NUMBER AND TITLE	2007 EXPENDITURES	07 ADJUSTED APPROPRIATION	APPROVED & ADOPTED	DIFFERENCE
RENTAL AND LEASING TOTAL	\$9,600.00	\$9,654	\$10,200	546
CONTINGENCY				
890 / 580300 General and Contingent Expenses	14,400.00	14,400	14,400	
CONTINGENCY TOTAL	\$14,400.00	\$14,400	\$14,400	
BUSINESS UNIT OPERATING FUNDS TOTAL	\$290,317.42	\$301,026	\$382,982	81,956
0181912 Thirteenth District				
PERSONAL SERVICES 110 / 501010 Salaries and Wages of Regular Employees °	267,386.55	264,270	285,987	21,717
PERSONAL SERVICES TOTAL	\$267,386.55	\$264,270	\$285,987	21,717
SUPPLIES AND MATERIALS				
350 / 530600 Office Supplies	9,400.29	12,000	51,233	39,233
SUPPLIES AND MATERIALS TOTAL	\$9,400.29	\$12,000	\$51,233	39,233
OPERATION AND MAINTENANCE	4 000 00	4.410	4.410	
429 / 540090 Utilities	4,200.00	4,410	4,410	
OPERATION AND MAINTENANCE TOTAL	\$4,200.00	\$4,410	\$4,410	
RENTAL AND LEASING 660 / 550130 Rental of Facilities	19,200.00	18,825	20,025	1,200
RENTAL AND LEASING TOTAL	\$19,200.00	\$18,825	\$20,025	1,200
CONTINGENCY	\$17,200.00	\$10,023	Ψ20,023	1,200
890 / 580300 General and Contingent Expenses		1	14,400	14,399
CONTINGENCY TOTAL		\$1	\$14,400	14,399
BUSINESS UNIT OPERATING FUNDS TOTAL	\$300,186.84	\$299,506	\$376,055	76,549
0181913 Fourteenth District				
PERSONAL SERVICES				
110 / 501010 Salaries and Wages of Regular Employees	255,093.96	284,001	295,142	11,141
PERSONAL SERVICES TOTAL	\$255,093.96	\$284,001	\$295,142	11,141
CONTRACTUAL SERVICES	47.000.04		47.000	47.000
289 / 521220 Technical Services for the Cook County Board of Commissioner	47,000.01		47,000	47,000
CONTRACTUAL SERVICES TOTAL	\$47,000.01		\$47,000	47,000
SUPPLIES AND MATERIALS 350 / 530600 Office Supplies	19,479.10	20,781	67,059	46,278
SUPPLIES AND MATERIALS TOTAL	\$19,479.10	\$20,781	\$67,059	46,278
OPERATION AND MAINTENANCE		4		(1)
429 / 540090 Utilities	-	1		(1)
OPERATION AND MAINTENANCE TOTAL RENTAL AND LEASING		\$1		(1)
660 / 550130 Rental of Facilities	3,600.00	3,600	18,825	15,225
RENTAL AND LEASING TOTAL	\$3,600.00	\$3,600	\$18,825	15,225
CONTINGENCY 890 / 580300 General and Contingent Expenses	12,000.00	12,000	14,400	2,400
CONTINGENCY TOTAL	\$12,000.00	\$12,000	\$14,400	2,400
BUSINESS UNIT OPERATING FUNDS TOTAL	\$337,173.07	\$320,383	\$442,426	122,043
0181914 Fifteenth District	,30.,	7020,000		.22,5.0
PERSONAL SERVICES				
110 / 501010 Salaries and Wages of Regular Employees	251,558.43	263,209	271,320	8,111
PERSONAL SERVICES TOTAL	\$251,558.43	\$263,209	\$271,320	8,111

[°] This difference is due to employees on the payroll between December 2006 thru April 2007. Cook County was obligated to payout any incurred payroll and compensation benefits during this period. Layoffs occurred during March and April 2007, which was after the FY2007 budget was passed on February 23, 2007.

ACCOUNT NUMBER AND TITLE	2007 EXPENDITURES	07 ADJUSTED APPROPRIATION	APPROVED & ADOPTED	DIFFERENCE	
CONTRACTUAL SERVICES					
289 / 521220 Technical Services for the Cook County Board of Commissioner	23,447.00		70,000	70,000	
CONTRACTUAL SERVICES TOTAL	\$23,447.00		\$70,000	70,000	
SUPPLIES AND MATERIALS					
350 / 530600 Office Supplies	12,655.68	12,000	12,000		
SUPPLIES AND MATERIALS TOTAL	\$12,655.68	\$12,000	\$12,000		
OPERATION AND MAINTENANCE 429 / 540090 Utilities	100.00	4,410	4,410		
OPERATION AND MAINTENANCE TOTAL RENTAL AND LEASING	\$100.00	\$4,410	\$4,410		
660 / 550130 Rental of Facilities	400.00	18,825	18,825		
RENTAL AND LEASING TOTAL	\$400.00	\$18,825	\$18,825		
CONTINGENCY	¥ 100.00	¥.0/020	¥10/020		
890 / 580300 General and Contingent Expenses	14,400.00	14,400	14,400		
CONTINGENCY TOTAL	\$14,400.00	\$14,400	\$14,400		
BUSINESS UNIT OPERATING FUNDS TOTAL	\$302,561.11	\$312,844	\$390,955	78,111	
0181915 Sixteenth District					
PERSONAL SERVICES					
110 / 501010 Salaries and Wages of Regular Employees °	280,406.61	262,278	341,320	79,042	
PERSONAL SERVICES TOTAL	\$280,406.61	\$262,278	\$341,320	79,042	
SUPPLIES AND MATERIALS					
350 / 530600 Office Supplies	11,819.59	12,000	15,000	3,000	
SUPPLIES AND MATERIALS TOTAL	\$11,819.59	\$12,000	\$15,000	3,000	
OPERATION AND MAINTENANCE	05/ 00	4.000	5.040	4.040	
429 / 540090 Utilities	856.32	4,000	5,010	1,010	
OPERATION AND INTERNANCE TOTAL	\$856.32	\$4,000	\$5,010	1,010	
RENTAL AND LEASING 660 / 550130 Rental of Facilities	17,000.00	18,000	18,000		
RENTAL AND LEASING TOTAL	\$17,000.00	\$18,000	\$18,000		
CONTINGENCY	\$17,000.00	\$10,000	\$10,000		
890 / 580300 General and Contingent Expenses	14,400.00	14,400			
CONTINGENCY TOTAL	\$14,400.00	\$14,400	14,400 14,400 \$14,400 \$14,400		
BUSINESS UNIT OPERATING FUNDS TOTAL	\$324,482.52	\$310,678	\$393,730	83,052	
0181916 Seventeenth District	, , , , , , , , , , , , , , , , , , , ,	*******	7212/122	,	
PERSONAL SERVICES					
110 / 501010 Salaries and Wages of Regular Employees °	295,258.17	277,015	305,000	27,985	
PERSONAL SERVICES TOTAL	\$295,258.17	\$277,015	\$305,000	27,985	
CONTRACTUAL SERVICES					
260 / 520830 Professional and Managerial Services			20,000	20,000	
CONTRACTUAL SERVICES TOTAL			\$20,000	20,000	
SUPPLIES AND MATERIALS					
350 / 530600 Office Supplies	9,403.02	8,155	41,190	33,035	
SUPPLIES AND MATERIALS TOTAL	\$9,403.02	\$8,155	\$41,190	33,035	
OPERATION AND MAINTENANCE	100.00	1	າາດ	າາດ	
429 / 540090 Utilities	100.00	1	239	238	
OPERATION AND MAINTENANCE TOTAL	\$100.00	\$1	\$239	238	

[°] This difference is due to employees on the payroll between December 2006 thru April 2007. Cook County was obligated to payout any incurred payroll and compensation benefits during this period. Layoffs occurred during March and April 2007, which was after the FY2007 budget was passed on February 23, 2007.

ACCOUNT NUMBER AND TITLE	2007 EXPENDITURES	07 ADJUSTED APPROPRIATION	APPROVED & ADOPTED	DIFFERENCE
RENTAL AND LEASING				
660 / 550130 Rental of Facilities	7,874.00	10,000	5,761	(4,239)
RENTAL AND LEASING TOTAL	\$7,874.00	\$10,000	\$5,761	(4,239)
CONTINGENCY				
890 / 580300 General and Contingent Expenses	14,400.00	14,400	14,400	
CONTINGENCY TOTAL	\$14,400.00	\$14,400	\$14,400	
BUSINESS UNIT OPERATING FUNDS TOTAL	\$327,035.19	\$309,571	\$386,590	77,019
0181440 Secretary To The Board				
PERSONAL SERVICES				
109 / 501030 Turnover Adjustment			(14,048)	(14,048)
110 / 501010 Salaries and Wages of Regular Employees °	604,653.11	594,326	681,470	87,144
190 / 501970 Transportation and Other Travel Expenses for Employees	32,201.11	43,895	43,895	
PERSONAL SERVICES TOTAL	\$636,854.22	\$638,221	\$711,317	73,096
CONTRACTUAL SERVICES				
224 / 520240 Cable Casting	111,589.57	105,000	123,600	18,600
225 / 520260 Postage	354.03	3,500	3,500	
240 / 520490 Printing and Publishing	1,796.54	7,500	1,800	(5,700)
260 / 520830 Professional and Managerial Services	130,000.00	35,000	130,000	95,000
268 / 521030 Court Reporting, Stenographic, Transcribing, or Interpreter Services	34,080.00	50,000	95,000	45,000
CONTRACTUAL SERVICES TOTAL	\$277,820.14	\$201,000	\$353,900	152,900
SUPPLIES AND MATERIALS				
353 / 530640 Books, Periodicals, Publications, Archives and Data Services	13,401.00	13,632	1,997	(11,635)
353 / 530675 County Wide Lexis-Nexis Contract		569		(569)
397 / 531920 Office Expense - Secretary to the Board of Commissioners	34,556.78	25,000	25,000	
SUPPLIES AND MATERIALS TOTAL	\$47,957.78	\$39,201	\$26,997	(12,204)
OPERATION AND MAINTENANCE				
441 / 540170 Maintenance and Repair of Data Processing Equipment and Software	3,011.00	10,663	3,463	(7,200)
441 / 540172 County Wide Contract for Maintenance of Data Processing Equipment		3,011		(3,011)
OPERATION AND MAINTENANCE TOTAL	\$3,011.00	\$13,674	\$3,463	(10,211)
RENTAL AND LEASING 630 / 550010 Rental of Office Equipment	14,127.00	8,300	12,702	4,402
630 / 550018 County Wide Canon Photocopier Lease	14,127.00	14,127	10,640	(3,487)
RENTAL AND LEASING TOTAL	\$14,127.00	\$22,427	\$23,342	915
CONTINGENCY	ψ11,127.00	¥22,127	\$20,0 iz	710
880 / 580220 Institutional Memberships & Fees	9,372.08	50,000	71,000	21,000
CONTINGENCY TOTAL	\$9,372.08	\$50,000	\$71,000	21,000
BUSINESS UNIT OPERATING FUNDS TOTAL	\$989,142.22	\$964,523	\$1,190,019	225,496
OPERATING FUNDS TOTAL	\$6,281,481.18	\$6,483,338	\$8,092,114	1,608,776
New/Replacement Capital Equipment Request - 71700018*				
530 / 560510 Office Furnishings and Equipment	29,526.62	28,200		(28,200)
579 / 560450 Computer Equipment			3,067	3,067
579 / 560450 Computer Equipment	142,694.27	146,507		(146,507)
NEW/REPLACEMENT CAPITAL EQUIPMENT REQUEST TOTAL	\$172,220.89	\$174,707	\$3,067	(171,640)

^{*} FY2007 Adjusted Appropriation and Expenditures for all capital equipment accounts represent the year-end balance and accummulated charges, respectively from current and previous fiscal years.

[°] This difference is due to employees on the payroll between December 2006 thru April 2007. Cook County was obligated to payout any incurred payroll and compensation benefits during this period. Layoffs occurred during March and April 2007, which was after the FY2007 budget was passed on February 23, 2007.

			2007 Opriation		APPROVED & ADOPTED	
JOB CODE AND TITLE	GRADE	FTE POS. SALARIES		FTE POS.	SALARIES	
01 OFFICE OF THE COUNTY COMMISSIONERS						
01 FINANCE COMMITTEE - 0181439						
4783 Commissioners Staff	24	2.7	\$212,107	3.0	\$257,302	
0007 County Commissioner Chairman of Finance	S	1.0	\$90,000	1.0	\$90,000	
		4	302,107	4	347,302	
TURNOVER ADJUSTMENT			(101,196)		(9,707)	
OPERATING FUNDS TOTAL		3.7	\$200,911	4.0	\$337,595	
02 COMMISSIONERS OFFICE						
01 FIRST DISTRICT - 0181901						
4783 Commissioners Staff	24	4.0	\$219,884	4.0	\$267,000	
0006 County Commissioner	S	1.0	\$85,000	1.0	\$85,000	
		5	304,884	5	352,000	
TURNOVER ADJUSTMENT			(101,196)		(104,242)	
OPERATING FUNDS TOTAL		5.0	\$203,688	5.0	\$247,758	
02 SECOND DISTRICT - 0181902						
4783 Commissioners Staff	24 S	3.0	\$180,013	4.0	\$267,000	
0006 County Commissioner	3	1.0	\$85,000	1.0	\$85,000	
		4	265,013	5	352,000	
TURNOVER ADJUSTMENT			(101,196)		(28,680)	
OPERATING FUNDS TOTAL		4.0	\$163,817	5.0	\$323,320	
03 THIRD DISTRICT - 0181903						
4783 Commissioners Staff	24	3.0	\$196,024	4.0	\$267,000	
0006 County Commissioner	S	1.0	\$85,000	1.0	\$85,000	
		4	281,024	5	352,000	
TURNOVER ADJUSTMENT			(101,196)		(125,750)	
OPERATING FUNDS TOTAL		4.0	\$179,828	5.0	\$226,250	
04 FOURTH DISTRICT - 0181917			4000 4 / 0		4017.004	
4783 Commissioners Staff 0006 County Commissioner	24 S	3.0 1.0	\$200,160 \$85,000	4.0 1.0	\$267,001 \$85,000	
County Commissioner	3					
		4	285,160	5	352,001	
TURNOVER ADJUSTMENT			(101,196)		(29,000)	
OPERATING FUNDS TOTAL		4.0	\$183,964	5.0	\$323,001	
05 FIFTH DISTRICT - 0181904	24	2.0	¢107.0E2	4.0	¢2E2 020	
4783 Commissioners Staff 0006 County Commissioner	24 S	3.0 1.0	\$196,953 \$85,000	4.0 1.0	\$253,920 \$85,000	
County Commissioner	3					
		4	281,953	5	338,920	
TURNOVER ADJUSTMENT			(101,196)			
OPERATING FUNDS TOTAL		4.0	\$180,757	5.0	\$338,920	
06 SIXTH DISTRICT - 0181905	24	4.0	¢2.42.200	4.0	¢2/7.000	
4783 Commissioners Staff 0006 County Commissioner	24 S	4.0 1.0	\$242,309 \$85,000	4.0 1.0	\$267,000 \$85,000	
Sound Commissioner	3					
TUDINOVED ID HOTHELIT		5	327,309	5	352,000	
TURNOVER ADJUSTMENT			(101,196)			
OPERATING FUNDS TOTAL		5.0	\$226,113	5.0	\$352,000	
07 SEVENTH DISTRICT - 0181906	0.4	2.0	¢107 / 01	4.0	¢0FF 100	
4783 Commissioners Staff	24	3.0	\$187,621	4.0	\$255,120	

			2007 DPRIATION		APPROVED & ADOPTED	
JOB CODE AND TITLE	GRADE		SALARIES		SALARIES	
0006 County Commissioner	S	1.0	\$85,000	1.0	\$85,000	
		4	272,621	5	340,120	
TURNOVER ADJUSTMENT			(101,196)			
OPERATING FUNDS TOTAL		4.0	\$171,425	5.0	\$340,120	
08 EIGHTH DISTRICT - 0181907						
4783 Commissioners Staff	24	4.0	\$240,052	4.0	\$214,604	
0006 County Commissioner	S		\$85,000	1.0	\$85,000	
		5	325,052	5	299,604	
TURNOVER ADJUSTMENT			(101,196)			
OPERATING FUNDS TOTAL		5.0	\$223,856	5.0	\$299,604	
09 NINTH DISTRICT - 0181908	24	2.2	¢214.0/7	4.0	¢2/7.000	
4783 Commissioners Staff 0006 County Commissioner	24 S	3.2 1.0	\$214,067 \$85,000	4.0 1.0	\$267,000 \$85,000	
County Commissioner	3	4		5		
TUDNOVED AD INSTANT		4	299,067	5	352,000	
TURNOVER ADJUSTMENT			(101,196)		(27,000)	
OPERATING FUNDS TOTAL 10 TENTH DISTRICT - 0181909		4.2	\$197,871	5.0	\$325,000	
4783 Commissioners Staff	24	3.0	\$189,259	4.0	\$256,320	
0006 County Commissioner	S	1.0	\$85,000	1.0	\$85,000	
•		4	274,259	5	341,320	
TURNOVER ADJUSTMENT			(101,196)			
OPERATING FUNDS TOTAL		4.0	\$173,063	5.0	\$341,320	
11 ELEVENTH DISTRICT - 0181910		1.0	ψ170,000	0.0	ψ0 11,020	
4783 Commissioners Staff	24	2.4	\$146,447	4.0	\$267,000	
		2	146,447	4	267,000	
TURNOVER ADJUSTMENT			(101,196)			
OPERATING FUNDS TOTAL		2.4	\$45,251	4.0	\$267,000	
12 TWELFTH DISTRICT - 0181911						
4783 Commissioners Staff	24	2.8	\$178,364	4.0	\$226,320	
0006 County Commissioner	S	1.0	\$85,000	1.0	\$85,000	
		4	263,364	5	311,320	
TURNOVER ADJUSTMENT			(101,196)			
OPERATING FUNDS TOTAL		3.8	\$162,168	5.0	\$311,320	
13 THIRTEENTH DISTRICT - 0181912			4470.070		****	
4783 Commissioners Staff	24	3.1	\$179,270	4.0	\$200,987	
0006 County Commissioner	S	1.0	\$85,000	1.0	\$85,000	
		4	264,270	5	285,987	
TURNOVER ADJUSTMENT			(101,196)			
OPERATING FUNDS TOTAL		4.1	\$163,074	5.0	\$285,987	
14 FOURTEENTH DISTRICT - 0181913 4783 Commissioners Staff	24	2.9	\$199,001	4.0	\$210,142	
0006 County Commissioner	24 S	1.0	\$199,001	1.0	\$210,142	
• • • • • • • • • • • • • • • • • • • •	-	4	284,001	5	295,142	
TURNOVER ADJUSTMENT			(101,196)	3	270,112	
		20		<u> </u>	¢20E 142	
OPERATING FUNDS TOTAL		3.9	\$182,805	5.0	\$295,142	

			2007 DPRIATION		APPROVED & ADOPTED	
JOB CODE AND TITLE	GRADE	FTE POS.	SALARIES	FTE POS.	SALARIES	
15 FIFTEENTH DISTRICT - 0181914						
4783 Commissioners Staff	24	3.2	\$178,209	4.0	\$186,320	
0006 County Commissioner	S	1.0	\$85,000	1.0	\$85,000	
		4	263,209	5	271,320	
TURNOVER ADJUSTMENT			(101,196)			
OPERATING FUNDS TOTAL 16 SIXTEENTH DISTRICT - 0181915		4.2	\$162,013	5.0	\$271,320	
4783 Commissioners Staff	24	2.8	\$177,278	4.0	\$256,320	
0006 County Commissioner	S	1.0	\$85,000	1.0	\$85,000	
		4	262,278	5	341,320	
TURNOVER ADJUSTMENT			(101,196)			
OPERATING FUNDS TOTAL		3.8	\$161,082	5.0	\$341,320	
17 SEVENTEENTH DISTRICT - 0181916						
4783 Commissioners Staff	24	3.0	\$192,015	4.0	\$220,000	
0006 County Commissioner	S	1.0	\$85,000	1.0	\$85,000	
		4	277,015	5	305,000	
TURNOVER ADJUSTMENT			(101,196)			
OPERATING FUNDS TOTAL		4.0	\$175,819	5.0	\$305,000	
03 SECRETARY TO THE BOARD						
01 SECRETARY TO THE BOARD - 0181440						
0040 Secretary To The Board of County Commissioners	24	1.0	\$141,725	1.0	\$148,895	
0253 Business Manager III	22	1.0	\$79,917	1.0	\$86,787	
0619 Legislative Coordinator II	22	1.0	\$71,392	1.0	\$82,231	
0051 Administrative Assistant V	20	3.0	\$207,790	3.0	\$221,150	
0050 Administrative Assistant IV	18	1.0	\$53,447	1.0	\$56,610	
0048 Administrative Assistant III	16		\$1	1.0	\$42,971	
0047 Administrative Assistant II	14	1.0	\$40,054	1.0	\$42,826	
		8	594,326	9	681,470	
TURNOVER ADJUSTMENT			(101,196)		(14,048)	
OPERATING FUNDS TOTAL		8.0	\$493,130	9.0	\$667,422	
OPERATING FUNDS TOTAL		81.1	\$5,472,163	97.0	\$6,199,399	

PERSONAL SERVICES - SUMMARY OF POSITIONS BY GRADE

		2007 Deriation		APPROVED & ADOPTED	
GRADE	FTE POS.	SALARIES	FTE POS.	SALARIES	
S	17.0	\$1,450,000	17.0	\$1,450,000	
24	57.1	\$3,670,758	72.0	\$4,555,251	
22	2.0	\$151,309	2.0	\$169,018	
20	3.0	\$207,790	3.0	\$221,150	
18	1.0	\$53,447	1.0	\$56,610	
16		\$1	1.0	\$42,971	
14	1.0	\$40,054	1.0	\$42,826	
TOTAL SALARIES AND POSITIONS	81.1	\$5,573,359	97.0	\$6,537,826	
TURNOVER ADJUSTMENT		(101,196)		(338,427)	
OPERATING FUNDS TOTAL	81.1	\$5,472,163	97.0	\$6,199,399	



SECTION CONTENTS

040 - County Assessor L-

040 COUNTY ASSESSOR

http://www.co.cook.il.us

OVERVIEW

DEPARTMENT MISSION

To serve the public professionally and responsibly by establishing fair and accurate assessments, seeking equitable tax policies and communicating this information simply and understandably.

GOALS AND OBJECTIVES

- Promote and inform the debate for changes in tax policy
- Ensure that taxpayer receive all exemptions to which they are entitled
- Ensure that no taxpayer pays more than their fair share of property taxes
- · Assist taxpayers in understanding their assessment
- Timely completion of the assessment
- Fair and accurate assessments

SUMMARY OF OPERATIONS

The primary role of the Assessor is to estimate the property value of approximately 1.8 million parcels of real estate in Cook County. This is accomplished by reassessing one third of the County each year. There are seven major steps critical to the assessment: Parcel Consolidation, Building Division and Permits, Taxpayer Valuation, Services, Reassessment Assessment Appeals, Board of Review Processing and Tax Bill and Certificate of Error.

The process begins by ensuring that all requests for new parcels or parcel consolidations are processed. Then, all of the building permits submitted from the individual municipality are reviewed, inspected and valued. Next, the Assessor's Office uses a combination of computer assisted mass appraisal models and manual review to create initial assessment for all reassessment parcels for that taxable year.

At this point taxpayers have an opportunity to contact our office to have their new assessments explained to them and to file appeals challenging their assessments or point out errors in the assessment.

The Assessor's staff carefully reviews each appeal and responds to each taxpayer. Once all appeals are processed and certified to the Board of Review, the Assessor's Office then acts as the clerk for the Board of

Review to ensure that all changes made by the Board are properly reconciled to the Assessor's records and accurately applied.

Besides valuing real property located within Cook County, the Assessor's Office also administers all of the taxpayer exemptions including the homeowner's exemption, the senior citizen exemption, the senior freeze assessment freeze, and the disabled veterans. In addition to those homestead exemptions, the Illinois General Assembly is set to create additional exemptions beginning in taxable year 2007 that include the disabled persons homestead exemption, the returning veterans homestead exemption, the disabled veterans standard homestead exemption, and the long-time occupant homestead exemption. As part of this process many of these exemptions are only applied for after tax bills have been issued and then must be processed as Certificates of Error.

The Cook County Assessor's Office is deeply involved in numerous tax policy initiatives including the incentive property program, the affordable housing assessment program, the landmark property program, and numerous other programs.

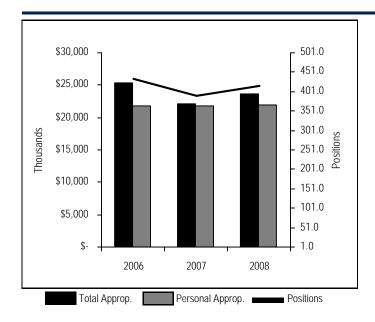
In addition, the Assessor's Office in conjunction with the Cook County Board of Commissioners is constantly seeking new programs and initiatives to make the property tax system more fair and equitable.

	Appropriations (\$thousands)					
Fund Category	2006 Adopted	2007 Adopted	2008 Approved & Adopted			
General	25,331.1	22,077.2	23,712.8			
Total	25,331.1	22,077.2	23,712.8			
	Adopted	Adopted	Adopted			
FTE Positions	433.8	390.0	417.0			

^{*} Grants prior to FY2008 can be found in Tab Z of the corresponding fiscal year.

040 COUNTY ASSESSOR

http://www.co.cook.il.us



PROGRAMS

OUTREACH PROGRAM

The Cook County Assessor coordinates and staffs community outreach programs to explain the process to the public and to assist with taxpayer inquiries.

STATISTICS

CRITERIA	2006	2007	2008 E
Taxpayer Assistance Requests	4,730,247	4,235,000	4,770,000
Parcels Processed	1,261,260	800,363	767,946
Parcels Reviewed	3,795,967	3,820,756	3,884,154

MAJOR ACCOMPLISHMENTS

- Completion of Survey and Valuation Estimate for all Cook County Not-for-Profit Exempt Hospitals
- Completion of Top 100 Office Building Assessment Presention
- Renewal of the 7% Expanded Homeowner Exemption
- Review of over 100,000 annual Assessment Appeals
- Admistration of over 1,000,000 taxpayer exemptions
- Accurate assessment of 1.8 million parcels

KEY BUDGET INITIATIVES

- Work with Recorder of Deeds to streamline Real Estate sales information capture
- Reduce head count through consolidation of positions
- Reduced publishing costs by modifying state publication requirements
- Reduced mailing costs by reducing assessment notice mailing packages
- Increase automation of valuation techniques to increase uniformity and accuracy
- · Scanning of documents to decrease retrieval time
- Greater use of technology to increase efficency

Department 040 County Assessor

ACCOUNT NU	MBER AND TITLE	2007 EXPENDITURES	07 ADJUSTED APPROPRIATION	APPROVED & ADOPTED	DIFFERENCE
PERSONAL SE	ERVICES				
110 / 501010	Salaries and Wages of Regular Employees	19,576,339.24	19,576,339	20,900,900	1,324,561
120 / 501210	Overtime Compensation	21,453.05	21,453	22,500	1,047
178 / 501660	Unemployment Compensation			15,000	15,000
185 / 501810	Professional and Technical Membership Fees	9,842.20	9,800	25,000	15,200
186 / 501860	Training Programs for Staff Personnel	36,703.99	38,612	33,300	(5,312)
190 / 501970	Transportation and Other Travel Expenses for Employees	27,263.54	39,200	52,500	13,300
PERSONAL SE	ERVICES TOTAL	\$19,671,602.02	\$19,685,404	\$21,049,200	1,363,796
CONTRACTUA	AL SERVICES				
225 / 520260	Postage	636,957.65	637,000	1,027,700	390,700
228 / 520280	Delivery Services		490	500	10
240 / 520490	Printing and Publishing	790,263.74	931,000	1,090,800	159,800
242 / 520550	Surveys, Operations and Reports	9,435.00	9,435	10,000	565
246 / 520650	Imaging of Records	(2,000.00)	3,920	4,000	80
260 / 520830	Professional and Managerial Services	97,679.50	98,000	126,600	28,600
CONTRACTUA	AL SERVICES TOTAL	\$1,532,335.89	\$1,679,845	\$2,259,600	579,755
SUPPLIES AN	D MATERIALS				
350 / 530600	Office Supplies	78,433.69	78,400	90,000	11,600
353 / 530640	Books, Periodicals, Publications, Archives and Data Services	95,723.28	97,963	105,000	7,037
388 / 531650	Computer Operation Supplies	34,213.10	39,011	30,000	(9,011)
	D MATERIALS TOTAL	\$208,370.07	\$215,374	\$225,000	9,626
	ND MAINTENANCE				
440 / 540130	Maintenance and Repair of Office Equipment	8,918.75	9,800	10,000	200
441 / 540170	Maintenance and Repair of Data Processing Equipment and Software	88,734.87	105,890	50,000	(55,890)
441 / 540172	County Wide Contract for Maintenance of Data Processing Equipment			9,500	9,500
444 / 540250	Maintenance and Repair of Automotive Equipment	279.48	490	3,000	2,510
445 / 540290	Operation of Automotive Equipment	4,668.92	4,900	6,000	1,100
461 / 540370	Maintenance of Facilities		490	500	10
	IND MAINTENANCE TOTAL	\$102,602.02	\$121,570	\$79,000	(42,570)
RENTAL AND		70.047.00	00.444	07.000	(45.04.1)
630 / 550010	Rental of Office Equipment	79,967.00	83,614	37,800	(45,814)
630 / 550018	County Wide Canon Photocopier Lease	14,000,00	15 (00	47,200	47,200
660 / 550130	Rental of Facilities	14,000.00	15,680	15,000	(680)
	LEASING TOTAL	\$93,967.00	\$99,294	\$100,000	706
OPERATING F		\$21,608,877.00	\$21,801,487	\$23,712,800	1,911,313
New/Rep	lacement Capital Equipment Request - 71700040*				
510 / 560410	Fixed Plant Equipment	58.30			
530 / 560510	Office Furnishings and Equipment	1,182,660.64	1,200,077		(1,200,077)
549 / 560610	Vehicle Purchase	41,693.00	41,693		(41,693)
579 / 560450	Computer Equipment	1,710,317.54	3,154,691		(3,154,691)
NEW/REPLAC	EMENT CAPITAL EQUIPMENT REQUEST TOTAL	\$2,934,729.48	\$4,396,461		(4,396,461)
Major Ca	pital Equipment Request				
•	GFOGRAPH, INFORM, SYSTEM				
	Computer Equipment	33,700,474.95	9,875,000		(9,875,000)
MAJOR CAPIT	AL EQUIPMENT REQUEST TOTAL	\$33,700,474.95	\$9,875,000		(9,875,000)

^{*} FY2007 Adjusted Appropriation and Expenditures for all capital equipment accounts represent the year-end balance and accummulated charges, respectively from current and previous fiscal years.

			2007 Appropriation		APPROVED & ADOPTED	
JOB C	ODE AND TITLE	GRADE	FTE POS.	SALARIES	FTE POS.	SALARIES
01 EX	ECUTIVE DIVISION					
01	EXECUTIVE - EXTERNAL AFFAIRS - 0401416					
0004	County Assessor	S	1.0	\$125,000	1.0	\$125,000
0330	Chief Deputy Assessor	24	1.0	\$131,209	1.0	\$137,846
0744	Assistant Chief Deputy Assessor	24		\$1	1.0	\$104,955
0335	Director of Appraisals	24	1.0	\$99,900	1.0	\$104,955
0339	Chief of Taxpayer Services	24	1.0	\$89,468	1.0	\$128,343
0045	Administrative Assistant To Assessor	22	1.0	\$78,346	1.0	\$83,155
0308	Appraiser V (Building)	21	2.0	\$138,254	2.0	\$146,924
0342	Assessment Analyst III	21		\$1	1.0	\$73,024
0051	Administrative Assistant V	20	2.0	\$130,897	2.0	\$139,881
0307	Appraiser IV (Building)	20	2.0	\$136,377	2.0	\$130,717
0310	Appraiser III (Land)	18	1.0	\$52,094	1.0	\$48,178
0144	Accountant IV	17	2.0	\$96,426	2.0	\$105,098
0315	Appraiser I (Building)	13	1.0	\$39,795	1.0	\$41,859
0907	Clerk V	11	1.0	\$31,456	1.0	\$34,583
0707	GIGIK V	11				
02 AS	SESSMENT PLANNING & ADMINISTRATIVE SUPPORT		16.0	\$1,149,224	18.0	\$1,404,518
	ASSESSMENT PLANNING & ADMINISTRATIVE SUPPORT					
0057	Director of Communications	24	1.0	\$115,087	1.0	\$120,909
0323	Director of Computer Systems (Assessor)	24	1.0	\$105,502	1.0	\$110,840
0332	Chief Commercial Appraiser	24	1.0	\$99,901	1.0	\$104,955
0333	Chief of Real Estate Division	24	1.0	\$119,628	1.0	\$115,567
0336	First Assistant Deputy Assessor	24	1.0	\$128,644	1.0	\$135,153
0344	Chief Residential Appraiser	24	1.0	\$99,901	1.0	\$99,283
0347	Director of Assessment Standards	24	1.0	\$115,087	1.0	\$120,909
0367	Chief of Assessment Operations	24	1.0	\$127,014	1.0	\$133,439
0399	Director of Industrial/Commercial Hearings	24	1.0	\$99,901	1.0	\$93,053
1556	Director of Automation Planning & Development	24		\$1	1.0	\$90,508
0331	Chief of Land Division	23	1.0	\$91,023	1.0	\$95,628
0343	Chief Industrial-Commercial Appraiser	23	1.0	\$82,119	1.0	\$88,339
0346	Assessment Analyst V	23	7.0	\$592,125	7.0	\$576,922
0348	Director of Research	23	1.0	\$88,351	1.0	\$92,820
0335	Director of Appraisals	24	1.0	\$99,901	1.0	\$104,955
0045	Administrative Assistant To Assessor	22	1.0	\$82,670	2.0	\$168,126
0338	Assessment Analyst IV	22	9.0	\$734,411	10.0	\$813,788
0308	Appraiser V (Building)	21	7.0	\$423,484	7.0	\$413,755
0342	Assessment Analyst III	21	10.0	\$694,326	10.0	\$731,387
0051	Administrative Assistant V	20	7.0	\$439,299	7.0	\$464,422
0307	Appraiser IV (Building)	20	13.0	\$771,791	14.0	\$894,391
0341	Assessment Analyst II	20	11.0	\$701,034	11.0	\$744,922
0050	Administrative Assistant IV	18	8.0	\$394,894	9.0	\$487,214
0306	Appraiser III (Building)	18	22.0	\$1,106,952	26.0	\$1,373,378
0310	Appraiser III (Land)	18	2.0	\$94,128	2.0	\$103,516
0340	Assessment Analyst I	18	5.0	\$265,005	5.0	\$265,715
0144	Accountant IV	17	6.0	\$282,818	6.0	\$271,473
0048	Administrative Assistant III	16	9.0	\$448,782	9.0	\$452,730
0143	Accountant III	15	1.0	\$46,850	1.0	\$49,222
0302	Appraiser II (Personal Property)	15	1.0	\$46,850	1.0	\$49,222
0305	Appraiser II (Building)	15	21.0	\$896,121	21.0	\$937,718
0317	Appraiser II (Land)	15	3.0	\$137,146	3.0	\$146,278
	E.L	.5	3.3	+ . 37 1. 13	3.3	

			2007 Appropriation		APPROVED & ADOPTED	
JOB C	CODE AND TITLE	GRADE	FTE POS.	SALARIES	FTE POS.	SALARIES
0047	Administrative Assistant II	14	6.0	\$247,761	6.0	\$264,031
0328	Research Technician	14	6.0	\$261,991	6.0	\$278,005
2264	Draftsman III	14	4.0	\$162,035	4.0	\$162,382
0142	Accountant II	13	5.0	\$200,073	7.0	\$273,246
0315	Appraiser I (Building)	13	24.0	\$916,661	27.0	\$1,028,212
0316	Appraiser I (Land)	13	3.0	\$114,559	3.0	\$112,236
0924	Assessment Correspondent I	13	1.0	\$42,231	1.0	\$33,800
0936	Stenographer V	13	4.0	\$153,921	4.0	\$146,943
0046	Administrative Assistant I	12	2.0	\$74,820	2.0	\$70,055
2263	Draftsman II	12	3.0	\$112,201	4.0	\$158,261
0141	Accountant I	11		\$1	1.0	\$34,583
0322	Appraiser Technician II	11	7.0	\$229,703	7.0	\$244,100
0907	Clerk V	11	12.0	\$408,718	12.0	\$411,091
0935	Stenographer IV	11	1.0	\$33,811	1.0	\$36,336
0948	Calculating Machine Operator II	10	1.0	\$32,130		
0321	Appraiser Technician I	09	1.0	\$28,072	1.0	\$30,050
0906	Clerk IV	09	10.3	\$282,509	8.0	\$210,304
0947	Calculating Machine Operator I	09	4.0	\$109,331	1.0	\$32,704
2416	Security Officer I	09	1.0	\$23,796	·	
			251.3	\$12,965,070	260.0	\$13,976,876
	SSESSMENT OPERATIONS					
	ADMINISTRATION AND TAX PAYER SERVICES - 0401417	0.4	1.0	#00.000	1.0	\$104.0FF
0334	Chief of Assessment Appeals	24	1.0	\$99,900	1.0	\$104,955
0337	Technical Coordinator	24	1.0	\$105,502	1.0	\$110,842
0345	Chief of Audit Division	24	1.0	\$99,903	1.0	\$104,957
0746	Post Assessment Coordinator	24	1.0	\$119,831	1.0	\$125,895
0036	Chief of Administrative Service Division	23	1.0	\$87,479	1.0	\$76,201
0346 0045	Assessment Analyst V	23 22	2.0	\$177,227	2.0 3.0	\$162,175
0338	Administrative Assistant To Assessor	22	2.0 0.9	\$147,423 \$59,610	1.0	\$249,674 \$65,733
0308	Assessment Analyst IV Appraiser V (Building)	21	1.0	\$69,376	1.0	\$75,005
0342	Assessment Analyst III	21	2.0	\$145,469	2.0	\$114,223
0307	Appraiser IV (Building)	20	1.0	\$57,121	1.0	\$62,849
0341	Assessment Analyst II	20	5.0	\$311,285	5.0	\$311,859
2267	Map Division Supervisor II	20	1.0	\$69,828	1.0	\$73,362
0050	Administrative Assistant IV	18	1.0	\$49,151	1.0	\$43,493
0306	Appraiser III (Building)	18	2.0	\$85,916	2.0	\$96,579
0144	Accountant IV	17	1.0	\$52,934	1.0	\$55,721
0048	Administrative Assistant III	16		**=,	7.0	\$286,209
0143	Accountant III	15	2.0	\$88,914	2.0	\$93,511
0305	Appraiser II (Building)	15	7.0	\$305,898	7.0	\$309,807
0317	Appraiser II (Land)	15	4.0	\$171,992	4.0	\$183,489
0925	Assessment Correspondent II	15	1.0	\$43,861	1.0	\$37,763
0047	Administrative Assistant II	14	1.0	\$44,009	1.0	\$47,632
0328	Research Technician	14	3.0	\$126,976	9.0	\$337,191
0142	Accountant II	13	3.0	\$110,117	3.0	\$118,293
0315	Appraiser I (Building)	13	12.0	\$436,123	13.0	\$483,295
0316	Appraiser I (Land)	13	1.0	\$34,949	1.0	\$38,457
0936	Stenographer V	13	1.0	\$42,216	1.0	\$44,352
0046	Administrative Assistant I	12	2.0	\$76,703	2.0	\$81,379
0949	Calculating Machine Operator III	12	1.0	\$37,773	1.0	\$39,685

			2007 Appropriation			PROVED DOPTED
JOB (CODE AND TITLE	GRADE	FTE POS.	SALARIES	FTE POS.	SALARIES
0322	Appraiser Technician II	11	10.0	\$335,076	11.0	\$365,542
0907	Clerk V	11	11.0	\$369,223	12.0	\$416,838
0906	Clerk IV	09	16.8	\$440,507	13.0	\$345,484
0934	Stenographer III	09	1.0	\$29,967	1.0	\$25,000
0947	Calculating Machine Operator I	09	1.0	\$33,225	2.0	\$62,754
			101.7	\$4,465,484	116.0	\$5,150,204
05 EX	TERNAL REVIEW					
01	LEGAL - 0401419					
0745	Chief Counsel	24	1.0	\$124,778	1.0	\$131,090
0346	Assessment Analyst V	23	2.0	\$160,399	2.0	\$170,633
0338	Assessment Analyst IV	22	1.0	\$84,153	1.0	\$88,411
0308	Appraiser V (Building)	21	2.0	\$138,148	2.0	\$121,377
0342	Assessment Analyst III	21	1.0	\$54,566	1.0	\$60,108
0307	Appraiser IV (Building)	20	3.0	\$211,589	3.0	\$205,545
0341	Assessment Analyst II	20	1.0	\$63,859	2.0	\$143,845
0314	Appraiser III (Railroad Land)	18	1.0	\$57,702	1.0	\$61,196
0380	Divisions Supervisor II	17		\$1	1.0	\$52,993
0305	Appraiser II (Building)	15	1.0	\$46,348	1.0	\$49,222
0328	Research Technician	14	1.0	\$41,721	1.0	\$44,858
0315	Appraiser I (Building)	13	2.0	\$69,404	3.0	\$107,414
0316	Appraiser I (Land)	13	1.0	\$42,216	1.0	\$44,352
0379	Divisions Supervisor I	13	1.0	\$37,398	1.0	\$39,816
0936	Stenographer V	13	1.0	\$40,976	1.0	\$43,050
0046	Administrative Assistant I	12	1.0	\$29,703		
0906	Clerk IV	09	1.0	\$30,820	1.0	\$32,499
			21.0	\$1,233,781	23.0	\$1,396,409
TOTA	L BUDGETED SALARIES AND POSITIONS		390.0	\$19,813,559	417.0	\$21,928,100
TURN	OVER ADJUSTMENT					(\$1,027,200)
OPER	ATING FUNDS TOTAL		390.0	\$19,813,559	417.0	\$20,900,900

PERSONAL SERVICES - SUMMARY OF POSITIONS BY GRADE

		2007 APPROPRIATION		
GRADE	FTE POS.	SALARIES	FTE POS.	OOPTED SALARIES
S	1.0	\$125,000	1.0	\$125,000
24	18.0	\$1,981,059	20.0	\$2,283,409
23	15.0	\$1,278,723	15.0	\$1,262,718
22	14.9	\$1,186,613	18.0	\$1,468,887
21	25.0	\$1,663,624	26.0	\$1,735,803
20	46.0	\$2,893,080	48.0	\$3,171,793
18	42.0	\$2,105,842	47.0	\$2,479,269
17	9.0	\$432,179	10.0	\$485,285
16	9.0	\$448,782	16.0	\$738,939
15	41.0	\$1,783,980	41.0	\$1,856,232
14	21.0	\$884,493	27.0	\$1,134,099
13	60.0	\$2,280,639	67.0	\$2,555,325
12	9.0	\$331,200	9.0	\$349,380
11	42.0	\$1,407,988	45.0	\$1,543,073
10	1.0	\$32,130		
09	36.1	\$978,227	27.0	\$738,795
TOTAL BUDGETED SALARIES AND POSITIONS	390.0	\$19,813,559	417.0	\$21,928,100
TURNOVER ADJUSTMENT				(1,027,200)
OPERATING FUNDS TOTAL	390.0	\$19,813,559	417.0	\$20,900,900



SECTION CONTENTS

Department Narrative
Department Budget
Distribution by Appropriation Classification
Personal Services, Summary of Positions
Summary of Positions by Grade
Grant Summary
Grant Budget(s)

050 -	Board of Review	1-1
σ	DODIU OI NEVIEW	ı- ı

OVERVIEW

DEPARTMENT MISSION

The mission of the Board of Review is to comply with its statutory mandate and the oath taken by each Commissioner to perform all duties of the office as required by law, to fairly and impartially review the assessments of all property to the extent authorized by the Property Tax Code, to correct all assessments which should be corrected, to raise, lower, and or direct the Cook County Assessor to change, correct, alter, or modify assessments as justice may require, and to do all acts necessary within the authority provided by the Code to procure a full, fair and impartial assessment of all property.

GOALS AND OBJECTIVES

- Continue our successful efforts to improve processes at the Board and apply technological solutions where practicable.
- Close the Board earlier than the prior 2004 reassessment of the Northern Triennial in an effort to save revenue for both the County and taxing districts.
- Accurately evaluate the anticipated increase in appeals filed for the 2007 Northern Triennial reassessment with a reduced staff.

SUMMARY OF OPERATIONS

The Cook County Board of Review is a quasi-judicial office as determined by the Illinois law and the practical prosecution of its mission. The analysis process is by definition multi-faceted and analytical. Each complaint is reviewed by multiple parties to varying degrees. There are intellectually simple cases and extraordinarily complicated cases. Cook County contains approximately one million six hundred thousand parcels of real estate. They are constantly being combined, classified, and divided in various ways. This, as well as normal forces of the marketplace, makes the assessment base a virtual living organism, changing constantly.

The Cook County Board of Review adheres to concepts of determining market value as proposed by, but not limited to, the International Association of Assessing Officers and the Appraisal Foundation. These organizations as well as other authorities consider recent judicial decisions and current thinking to arrive at reasonable methods to determine market value.

The evidence that supports these reasons may be found either in law or valuation theory. The analysis process

evaluates the evidence presented in such a manner that the Board of Review can make a judicial decision, which best supports the concept of market value. There can be hundreds of derivations of this concept on a case by case basis. "The difficulty in analyzing assessment performance and, principally, the existence of vertical assessment equity, emerges from the fact that assessed values, that is, the actual basis on which property tax is allocated, must be compared to market values." ("A New Approach to the Analysis of Assessment Equity," Assessment Journal, March/April 1998).

As useful as information technology procedures are for assessing bodies, they became too simple or group specific instead of case specific for an appeal body. Just as an assessor will rely on multiple regression analysis to establish correct assessments, an appeal body such as the Board of Review must painstakingly review each case with its unique issues. A simple case may include four or five counts. Each count could be a different issue relating back to the four reasons for a taxpayer to request a review.

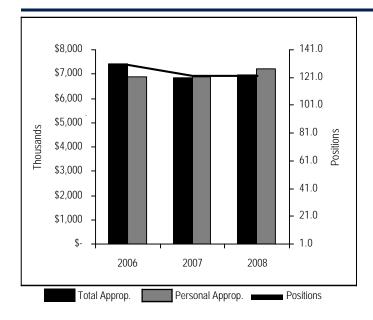
The Cook County Board of Review is the highest volume intermediate real property tax review body of its type in the United States. The manner by which the Board arrives at its decisions likens it more to an appellate court than an assessing office. Between the requirements of the law and the nature by which evidence is presented and assimilated, the analytical process of the Board of Review must continue in its present format. Both the individual taxpayers representing themselves and the commercial/industrial property owners represented by legal counsel benefit from the present process.

	Appropriations (\$thousands)						
Fund Category	2006 2007 Adopted Adopted		2008 Approved & Adopted				
General	7,417.0	6,835.8	6,973.6				
Total	7,417.0	6,835.8	6,973.6				
	Adopted	Adopted	Adopted				
FTE Positions	130.0	122.0	122.0				

 $^{^{\}star}$ Grants prior to FY2008 can be found in Tab Z of the corresponding fiscal year.

050 BOARD OF REVIEW

http://www.co.cook.il.us



PROGRAMS OUTREACH PROGRAM

Each Commissioner leads an active outreach program bringing access to the Board of Review's appeal process into the communities that are underserved, to the citizens that lack access to the internet or ready transportation downtown, and to the elderly.

STATISTICS

CRITERIA	2006	2007	2008 E
Hearings/Cases	750,397	925,000	925,000
Re-reviewed Parcels	157,130	210,000	214,000
Property Exemption Investigations	28,975	35,000	35,000
Cost per Hearing/Case	10	7	8

MAJOR ACCOMPLISHMENTS

- The Board of Review has made substantial efforts in conjunction with the Property Tax Appeal Board to create interagency efficiencies.
- The Board of Review's diligence in meeting the overwhelming filing volume has saved taxing districts and the County millions of dollars in interest by finishing its review early.
- The Board of Review has finished its two previous sessions in record time despite facing record filing volumes and substantial budget cuts. For example, the Board of Review finished the 2006 session 47 days earlier than it did in the last City Triennial (2003) despite reviewing the greatest volume of parcels appealed in the histrory of the agency regardless of triennial (249,907).

KEY BUDGET INITIATIVES

- Crosstrain more employees so that additional staff is not required as filing volume increases.
- Close earlier for the 2007 Northern Triennial than the Board had in the previous 2004 Northern Triennial, which can translate into savings for taxing districts and the County.
- Reduce demand for additional staff through technology initiatives.

DISTRIBUTION BY APPROPRIATION CLASSIFICATION

ACCOUNT NUMBER AND TITLE	2007 EXPENDITURES	07 ADJUSTED APPROPRIATION	APPROVED & ADOPTED	DIFFERENCE
PERSONAL SERVICES				
110 / 501010 Salaries and Wages of Regular Employees	6,505,855.60	6,505,856	6,649,200	143,344
120 / 501210 Overtime Compensation	15,357.53	15,358	59,200	43,842
129 / 501300 Salaries and Wages of Seasonal Work Employees	3,066.37			
178 / 501660 Unemployment Compensation			25,000	25,000
185 / 501810 Professional and Technical Membership Fees	1,487.50	4,900	2,000	(2,900)
186 / 501860 Training Programs for Staff Personnel		980	100	(880)
190 / 501970 Transportation and Other Travel Expenses for Employees	3,258.24	4,900	4,000	(900)
PERSONAL SERVICES TOTAL	\$6,529,025.24	\$6,531,993	\$6,739,500	207,507
CONTRACTUAL SERVICES				
217 / 520100 Transportation for Specific Activities and Purposes		490	500	10
225 / 520260 Postage	28,425.78	29,400	19,600	(9,800)
240 / 520490 Printing and Publishing	66,930.11	66,640	68,000	1,360
242 / 520550 Surveys, Operations and Reports	2,767.54	4,900	2,500	(2,400)
245 / 520610 Advertising For Specific Purposes	6,964.56	8,330	5,500	(2,830)
268 / 521030 Court Reporting, Stenographic, Transcribing, or Interpreter Services	640.75	6,860	2,000	(4,860)
CONTRACTUAL SERVICES TOTAL	\$105,728.74	\$116,620	\$98,100	(18,520)
SUPPLIES AND MATERIALS				
350 / 530600 Office Supplies	34,696.90	39,690	40,000	310
353 / 530640 Books, Periodicals, Publications, Archives and Data Services	1,771.40	1,960	5,000	3,040
354 / 530680 Data Services for PTAB	45,222.15	49,000	54,300	5,300
388 / 531650 Computer Operation Supplies	4,440.30	7,840	8,000	160
SUPPLIES AND MATERIALS TOTAL	\$86,130.75	\$98,490	\$107,300	8,810
OPERATION AND MAINTENANCE				
440 / 540130 Maintenance and Repair of Office Equipment	1,979.40	1,960	5,000	3,040
441 / 540170 Maintenance and Repair of Data Processing Equipment and Software	3,843.00	3,766		(3,766)
441 / 540172 County Wide Contract for Maintenance of Data Processing Equipment			4,500	4,500
OPERATION AND MAINTENANCE TOTAL	\$5,822.40	\$5,726	\$9,500	3,774
RENTAL AND LEASING				
630 / 550010 Rental of Office Equipment	27,767.00	27,212		(27,212)
630 / 550018 County Wide Canon Photocopier Lease			19,200	19,200
RENTAL AND LEASING TOTAL	\$27,767.00	\$27,212	\$19,200	(8,012)
OPERATING FUNDS TOTAL	\$6,754,474.13	\$6,780,041	\$6,973,600	193,559
New/Replacement Capital Equipment Request - 7170005	0*			
530 / 560510 Office Furnishings and Equipment	412,980.16	548,506	207,320	(341,186)
579 / 560450 Computer Equipment	420,307.89	1,287,937	169,380	(1,118,557)
NEW/REPLACEMENT CAPITAL EQUIPMENT REQUEST TOTAL	\$833,288.05	\$1,836,443	\$376,700	(1,459,743)

^{*} FY2007 Adjusted Appropriation and Expenditures for all capital equipment accounts represent the year-end balance and accummulated charges, respectively from current and previous fiscal years.

			2007 APPROPRIATION		APPROVED & ADOPTED	
IOB CODE AND TITLE		GRADE	FTE POS.	SALARIES	FTE POS.	SALARIES
1 EXECUTIVE DIVISION						
01 HEARINGS - 050125	54					
0009 Commissioner Boar	d of Appeals	S	3.0	\$300,000	3.0	\$300,000
376 Chief Deputy Comm	nissioner	24	1.0	\$113,431	1.0	\$133,833
377 First Assistant Com	missioner	24	2.0	\$207,660	2.0	\$249,202
0036 Chief of Administrat	ive Service Division	23	1.0	\$88,351	1.0	\$92,820
324 Administrative Assis	stant To Commissioners II (Board of Appeals)	23	2.0	\$150,279	2.0	\$165,145
383 Deputy In Charge of	f Real Estate Complaints Property Complaints	23	1.0	\$86,888	1.0	\$92,381
0065 Administrative Assis	stant To Commissioner Board of Appeals	22	3.0	\$243,366	3.0	\$263,437
0051 Administrative Assis	stant V	20	3.0	\$177,594	3.0	\$191,296
366 Appeals Analyst II		19	1.0	\$63,228	1.0	\$66,831
365 Appeals Analyst I		18	1.0	\$49,104	2.0	\$102,325
907 Clerk V		11	1.0	\$29,824		
			19.0	\$1,509,725	19.0	\$1,657,270
02 REAL ESTATE TAX	ANALYTICAL SECTION - 0501411					
114 Systems Analyst V		23			1.0	\$71,609
137 Manager-Systems [Development	23	1.0	\$82,119	1.0	\$88,667
0065 Administrative Assis	stant To Commissioner Board of Appeals	22	3.0	\$215,245	3.0	\$234,155
338 Assessment Analys	t IV	22	1.0	\$71,729	1.0	\$79,012
342 Assessment Analys	t III	21	1.0	\$66,815	1.0	\$73,503
0051 Administrative Assis	stant V	20	3.0	\$194,573	3.0	\$200,876
1145 Accountant V		19	2.0	\$102,993	2.0	\$108,032
366 Appeals Analyst II		19	2.0	\$108,387	2.0	\$118,704
0050 Administrative Assis	stant IV	18	3.0	\$135,795	2.0	\$97,833
365 Appeals Analyst I		18	5.0	\$231,312	6.0	\$309,131
0389 Deputy Member III		18	4.0	\$212,068	5.0	\$265,126
381 Board of Appeals Cl	hief Deputy	16		\$1	1.0	\$40,887
103 Computer Operator	III	16	1.0	\$43,872	1.0	\$45,642
0384 Deputy Member I		14	2.0	\$79,114	2.0	\$81,041
			28.0	\$1,544,023	31.0	\$1,814,218
03 ADMINISTRATIVE A	AND CLERICAL - 0501256					
387 Secretary of The Bo	pard of Appeals	23	1.0	\$68,160	1.0	\$74,932
253 Business Manager I	III	22	1.0	\$86,674	1.0	\$91,061
103 Computer Operator	III	16	1.0	\$45,980	1.0	\$49,269
384 Deputy Member I		14	1.0	\$39,538	1.0	\$42,826
102 Computer Operator	II	14	1.0	\$37,229	1.0	\$35,568
1906 Clerk IV		09	1.0	\$23,796	1.0	\$25,676
			6.0	\$301,377	6.0	\$319,332
	TIVE REVIEW SECTION - 0501257					
	stant To Commissioners II (Board of Appeals)	23	1.0	\$88,351	1.0	\$92,820
365 Appeals Analyst I		18	3.0	\$159,528	3.0	\$160,459
0048 Administrative Assis		16			1.0	\$40,887
103 Computer Operator	III	16	1.0	\$42,724	1.0	\$46,952
	NUCE DIVISION		5.0	\$290,603	6.0	\$341,118
2 ADMINISTRATIVE SER						
01 SUPERVISORY AND		າາ	1.0	\$40.140	1.0	¢74 022
O382 Chief Clerk Board of Appeals Applyed II	і Аррсаіз	23	1.0	\$68,160 \$126,609	1.0	\$74,932
Appeals Analyst II		19	2.0	\$126,608	2.0	\$133,013
0365 Appeals Analyst I		18	1.0	\$56,885 \$40,045	1.0	\$60,789
1144 Accountant IV		17	1.0	\$48,065	1.0	\$52,993

			2007 APPROPRIATION		APPROVED & ADOPTED	
JOB (CODE AND TITLE	GRADE		SALARIES		SALARIES
0388	Deputy Member II	15	1.0	\$46,850	1.0	\$49,222
0047	Administrative Assistant II	14	2.0	\$70,841	1.0	\$76,974
0936	Stenographer V	13	2.0	\$81,355	2.0	\$85,690
0907	Clerk V	11	2.0	\$63,417	1.0	\$37,346
0906	Clerk IV	09	3.0	\$78,566	1.0	\$53,599
			15.0	\$640,747	11.0	\$624,558
02	PROPERTY EXEMPTION SECTION - 0501259					
0324	Administrative Assistant To Commissioners II (Board of Appeals)	23	2.0	\$150,279	2.0	\$148,305
0145	Accountant V	19	1.0	\$62,053	1.0	\$65,783
0050	Administrative Assistant IV	18	1.0	\$52,878	1.0	\$56,610
0144	Accountant IV	17	1.0	\$52,934	1.0	\$55,613
1103	Computer Operator III	16	1.0	\$49,072	1.0	\$51,555
	CONDUCTED OF COURSE		6.0	\$367,216	6.0	\$377,866
	COMPUTER SECTION - 0501412	00	1.0	407.774	1.0	401.0/1
0065	Administrative Assistant To Commissioner Board of Appeals	22	1.0	\$86,674	1.0	\$91,061
0050	Administrative Assistant IV	18	1.0	\$58,249	1.0	\$61,196
0046 0907	Administrative Assistant I Clerk V	12 11	1.0 1.0	\$37,583 \$34,277	1.0 1.0	\$36,044 \$36,336
0707	CIGIX V	11	4.0	\$216,783	4.0	\$224,637
04	FIELD INVESTIGATION SECTION - 0501261		4.0	\$210,703	4.0	ψ224,03 <i>1</i>
0936	Stenographer V	13	1.0	\$41,344	1.0	\$44,352
0907	Clerk V	11	2.0	\$63,550	2.0	\$68,402
			3.0	\$104,894	3.0	\$112,754
05	TAXPAYER ASSISTANCE SECTION - 0501262					
0145	Accountant V	19	1.0	\$63,613	1.0	\$66,831
0365	Appeals Analyst I	18	2.0	\$115,951	1.0	\$93,996
0389	Deputy Member III	18	1.0	\$58,249	1.0	\$61,196
0048	Administrative Assistant III	16	1.0	\$50,565	1.0	\$53,124
0143	Accountant III	15	1.0	\$43,861	1.0	\$46,543
0047	Administrative Assistant II	14	2.0	\$78,809	1.0	\$73,799
0384	Deputy Member I	14	1.0	\$42,748	1.0	\$45,861
1235	Storekeeper V	14	1.0	\$37,378	1.0	\$35,716
0906	Clerk IV	09	1.0	\$30,820	1.0	\$32,380 \$509,446
06	PRE-HEARING - 0501263		11.0	\$521,994	9.0	\$309,440
0295	Administrative Analyst V	23	1.0	\$88,351	1.0	\$92,820
0389	Deputy Member III	18	1.0	\$50,081	1.0	\$52,860
0384	Deputy Member I	14	1.0	\$44,009	1.0	\$46,237
0046	Administrative Assistant I	12	1.0	\$37,583	1.0	\$39,685
			4.0	\$220,024	4.0	\$231,602
07	COMPUTER ENTRY SECTION - 0501264					
0145	Accountant V	19	1.0	\$63,302	1.0	\$66,831
0050	Administrative Assistant IV	18	1.0	\$57,702	1.0	\$60,877
1103	Computer Operator III	16	1.0	\$50,081	1.0	\$52,614
0047	Administrative Assistant II	14	1.0	\$39,906	1.0	\$42,826
0384	Deputy Member I	14	2.0	\$87,472	2.0	\$92,018
0936	Stenographer V	13	1.0	\$40,891	1.0	\$43,050
0907	Clerk V	11	2.0	\$65,026	2.0	\$68,902
0906	Clerk IV	09	2.0	\$52,710	2.0	\$57,964

		2007 Appropriation		APPROVED & ADOPTED	
JOB CODE AND TITLE	GRADE	FTE POS.	SALARIES	FTE POS.	SALARIES
		11.0	\$457,090	11.0	\$485,082
08 PTAB CLERICAL SECTION - 0501413					
0365 Appeals Analyst I	18			2.0	\$93,996
0388 Deputy Member II	15	1.0	\$45,925	1.0	\$48,248
1102 Computer Operator II	14	2.0	\$85,394	2.0	\$80,235
0907 Clerk V	11	2.0	\$65,938	2.0	\$70,919
		5.0	\$197,257	7.0	\$293,398
03 BRANCH OFFICES					
01 MARKHAM BRANCH - 0501267					
0047 Administrative Assistant II	14	1.0	\$44,009	1.0	\$46,237
		1.0	\$44,009	1.0	\$46,237
02 BRIDGEVIEW BRANCH - 0501268					
0384 Deputy Member I	14	1.0	\$42,697	1.0	\$44,858
		1.0	\$42,697	1.0	\$44,858
03 MAYWOOD BRANCH - 0501269					
0384 Deputy Member I	14	1.0	\$43,576	1.0	\$46,157
		1.0	\$43,576	1.0	\$46,157
05 SKOKIE - 0501271					
0907 Clerk V	11	2.0	\$69,683	2.0	\$73,398
		2.0	\$69,683	2.0	\$73,398
TOTAL BUDGETED SALARIES AND POSITIONS		122.0	\$6,571,698	122.0	\$7,202,000
TURNOVER ADJUSTMENT					(\$552,800)
OPERATING FUNDS TOTAL		122.0	\$6,571,698	122.0	\$6,649,200

PERSONAL SERVICES - SUMMARY OF POSITIONS BY GRADE

		2007 Opriation		ROVED OOPTED
GRADE	FTE POS.	SALARIES	FTE POS.	SALARIES
S	3.0	\$300,000	3.0	\$300,000
24	3.0	\$321,091	3.0	\$383,035
23	11.0	\$870,938	12.0	\$994,431
22	9.0	\$703,688	9.0	\$758,726
21	1.0	\$66,815	1.0	\$73,503
20	6.0	\$372,167	6.0	\$392,172
19	10.0	\$590,184	10.0	\$626,025
18	24.0	\$1,237,802	27.0	\$1,476,394
17	2.0	\$100,999	2.0	\$108,606
16	6.0	\$282,295	8.0	\$380,930
15	3.0	\$136,636	3.0	\$144,013
14	19.0	\$772,720	17.0	\$790,353
13	4.0	\$163,590	4.0	\$173,092
12	2.0	\$75,166	2.0	\$75,729
11	12.0	\$391,715	10.0	\$355,303
09	7.0	\$185,892	5.0	\$169,619
TOTAL BUDGETED SALARIES AND POSITIONS	122.0	\$6,571,698	122.0	\$7,202,000
TURNOVER ADJUSTMENT				(552,800)
OPERATING FUNDS TOTAL	122.0	\$6,571,698	122.0	\$6,649,200



SECTION CONTENTS

Department Narrative Department Budget

- -- Distribution by Appropriation Classification
 -- Personal Services, Summary of Positions
 -- Summary of Positions by Grade

Grant Summary Grant Budget(s)

120 - Board of Election Commissioners	N-1
525 - Board of Election Commissioners - Election Fund	N-6

120 BOARD OF ELECTION COMMISSIONERS

http://www.co.cook.il.us

OVERVIEW

DEPARTMENT MISSION

The Board of Elections is responsible for providing a fair and equitable electoral system for all citizens; promoting convenient voter registration; encouraging voter turnout; maintaining state-of-the-art equipment and registration records; and instituting personnel and cost efficiencies.

GOALS AND OBJECTIVES

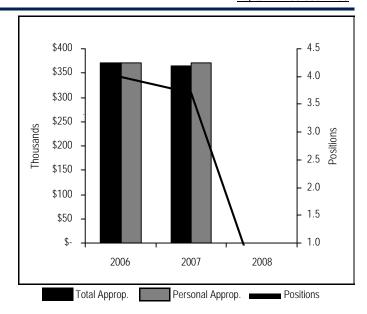
- Use roving Polling Place Administrators to reduce overall program costs.
- Work to increase precincts in areas with significant growth and consolidate precincts in areas of diminishing population.
- Increase the speed of Election Night reporting.
- Secure all balloting systems.
- Locate more than 80% of all polling places in sites that are fully accessible.
- Increase participation in Early Voting toward the level of 20% of all ballots cast.
- Complete steady canvasses that increase the accuracy of the voter rolls.

SUMMARY OF OPERATIONS

The Board of Election Commissioners for the City of Chicago is the quasi-judicial arm of the courts directly responsible for: providing an election system that is equitable and transparent for all citizens; for promoting convenient voter registration systems; for maintaining state-of-the-art equipment and registration records; for performing all statutory duties under federal and state election codes; and for providing information to build voter knowledge of and participation in the electoral process while instituting personnel and cost efficiencies wherever possible.

	Appropriations (\$thousands)				
Fund Category	2006 Adopted	2007 Adopted	2008 Approved & Adopted		
General	371.5	364.5			
Total	371.5	364.5			
	Adopted	Adopted	Adopted		
FTE Positions	4.0	3.7			

 $^{^\}star$ Grants prior to FY2008 can be found in Tab Z of the corresponding fiscal year.



MAJOR ACCOMPLISHMENTS

- Launched a new streamlined canvass to remove upward of 140,000 registrations that are believed to be outdated.
- Re-organized Web site to accommodate federal mandates for additional languages, to provide more information on candidates and ballots, and to handle surges of inquiries during peak periods.
- Expanded use of Early Voting, which grew from 3 percent to more than 8 percent of ballots cast.
- Increased speed of Election Night returns to have more than 90% of precincts report by 11 p.m.
- Continued refining the new dual balloting systems (optical scan and touch screen voting programs), which were required under federal law to replace the punch-card voting system.

KEY BUDGET INITIATIVES

- Even with potential increase in voter turnout for 2008 presiential elections, agency will continue to strive to accelerate reporting of returns on Election Night.
- Complete move to new warehouse facilities that are designed to accommodate the Board's new voting equipment and to streamline programming of equipment for elections.
- Expand use of the Early Voting option which is now mandated by state law.

120 BOARD OF ELECTION COMMISSIONERS

http://www.co.cook.il.us

 Increase voter registration efforts through new outreach programs that will involve public and parochial schools, City Colleges, community and youth organizations, news media and other public and private partners.

PROGRAMS

VOTER REGISTRATION OUTREACH

Historically, voter interest and registration have risen in years of presidential elections. To make the most of that trend, the Election Board will expand partnerships with educational programs, community organizations, the news media and other public and private entities.

VOTER ASSISTANCE PHONE SYSTEM

Answers to the voters' most common questions would be a phone-call away with a new 24-hour automated voter assistance system.

EARLY VOTING

Mandated by state law, Early Voting presents an opportunity to provide voters with the convenience of selecting the time and place that's best for their schedules – among 51 locations that are all fully accessible. This program also offers the best option for alleviating any Election Day congestion if there is strong turnout. This program has grown from 3 percent to more than 8 percent of ballots cast. The Election Board is striving to see 20 percent of all ballots cast through this system.

ACCESSIBLE POLLING PLACES

The Election Board is working with the Mayor's Office for People with Disabilities and the city's alderman toward moving closer to the goal of having 100 percent accessible polling places.

ROVING POLLING PLACE ADMINISTRATORS

This highly successful program of using trained collegestudent technicians to help judges of election with new voting equipment now can be economized by having technicians rove between multiple locations.

CANVASS OF VOTER ROLLS

Having the most current voter rolls possible provides benefits to the taxpayers, election judges, political campaigns, poll watchers and the overall integrity of the election system. To contain ever-rising postage costs, the Election Board is working to focus its mailings to households where there have been recent re-locations. By the November 2008 election, realize an increase in voter turnout to 70% – with 20% of all ballots being cast through the Early Voting option. Reduce the percentage of unqualified persons on the Chicago voter registration rolls to 4.0 percent of total registered voters. By February 2008, have more than 80% of all City of Chicago polling places accessible to persons with disabilities.

PERFORMANCE MEASURES AVAILABLE AT http://www.cookcountygov.com/taxonomy/Budget/Reports/cc_FY 2008-Q1_Performance_Report.pdf

DISTRIBUTION BY APPROPRIATION CLASSIFICATION

Department 120 Board of Election Commissioners

ACCOUNT NUMBER AND TITLE	2007 EXPENDITURES	07 ADJUSTED APPROPRIATION	APPROVED & ADOPTED	DIFFERENCE
PERSONAL SERVICES				_
110 / 501010 Salaries and Wages of Regular Employees	366,443.30	366,443		(366,443)
PERSONAL SERVICES TOTAL	\$366,443.30	\$366,443		(366,443)
CONTRACTUAL SERVICES				
217 / 520100 Transportation for Specific Activities and Purposes		12,250		(12,250)
CONTRACTUAL SERVICES TOTAL		\$12,250		(12,250)
OPERATING FUNDS TOTAL	\$366,443.30	\$378,693	_	(378,693)

Department 120 Board of Election Commissioners

			2007 Opriation		PROVED DOPTED
JOB CODE AND TITLE	GRADE	FTE POS.	SALARIES	FTE POS.	SALARIES
01 CONDUCT OF ELECTIONS					
01 ADMINISTRATION - 1201183					
0650 Chairman-Board of Election Commissioners	S	1.0	\$91,223		
0651 Executive Director-Election Commissioners	S	1.0	\$124,632		
0652 Election Commissioner	S	1.7	\$136,147		
		3.7	\$352,002		
TOTAL BUDGETED SALARIES AND POSITIONS		3.7	\$352,002		
TURNOVER ADJUSTMENT					
OPERATING FUNDS TOTAL		3.7	\$352,002		

PERSONAL SERVICES - SUMMARY OF POSITIONS BY GRADE

Department 120 Board of Election Commissioners

		2007 DPRIATION	APPROVED & ADOPTED	
GRADE	FTE POS.	SALARIES	FTE POS.	SALARIES
S	3.7	\$352,002		
TOTAL BUDGETED SALARIES AND POSITIONS	3.7	\$352,002		
TURNOVER ADJUSTMENT				
OPERATING FUNDS TOTAL	3.7	\$352,002		

DISTRIBUTION BY APPROPRIATION CLASSIFICATION

Department 525 Board of Election Commissioners - Election Fund

ACCOUNT NUMBER AND TITLE	2007 EXPENDITURES	07 ADJUSTED APPROPRIATION	APPROVED & ADOPTED	DIFFERENCE
PERSONAL SERVICES				
110 / 501010 Salaries and Wages of Regular Employees			371,500	371,500
170 / 501510 Mandatory Medicare Costs			5,400	5,400
175 / 501590 Life Insurance Program			1,400	1,400
176 / 501610 Health Insurance			29,200	29,200
177 / 501640 Dental Insurance Plan			1,100	1,100
179 / 501690 Vision Care Insurance			300	300
PERSONAL SERVICES TOTAL			\$408,900	408,900
CONTRACTUAL SERVICES				
217 / 520100 Transportation for Specific Activities and Purposes			1,604,900	1,604,900
225 / 520260 Postage			1,261,500	1,261,500
240 / 520490 Printing and Publishing			3,728,800	3,728,800
260 / 520830 Professional and Managerial Services			2,265,600	2,265,600
267 / 521010 Juror or Election Judge Fees			7,081,000	7,081,000
CONTRACTUAL SERVICES TOTAL			\$15,941,800	15,941,800
RENTAL AND LEASING				
690 / 550162 Rental and Leasing Not Otherwise Classified			1,072,000	1,072,000
RENTAL AND LEASING TOTAL			\$1,072,000	1,072,000
OPERATING FUNDS TOTAL			\$17,422,700	17,422,700

Department 525 Board of Election Commissioners - Election Fund

			007 PRIATION		PROVED DOPTED
JOB CODE AND TITLE	GRADE	FTE POS.	SALARIES	FTE POS.	SALARIES
01 ADMINISTRATION					
01 BOARD OF COMM - ELECTION FUND - 5251624					
0650 Chairman-Board of Election Commissioners	S			1.0	\$91,223
0651 Executive Director-Election Commissioners	S			1.0	\$124,632
0652 Election Commissioner	S			2.0	\$155,598
				4.0	\$371,453
TOTAL BUDGETED SALARIES AND POSITIONS				4.0	\$371,500
TURNOVER ADJUSTMENT					
OPERATING FUNDS TOTAL				4.0	\$371,500

PERSONAL SERVICES - SUMMARY OF POSITIONS BY GRADE

Department 525 Board of Election Commissioners - Election Fund

	2007 APPROPRIATION	APPROVED & ADOPTED	
GRADE	FTE POS. SALARIES	FTE POS.	SALARIES
S		4.0	\$371,453
TOTAL BUDGETED SALARIES AND POSITIONS		4.0	\$371,500
TURNOVER ADJUSTMENT			
OPERATING FUNDS TOTAL		4.0	\$371,500

SECTION CONTENTS

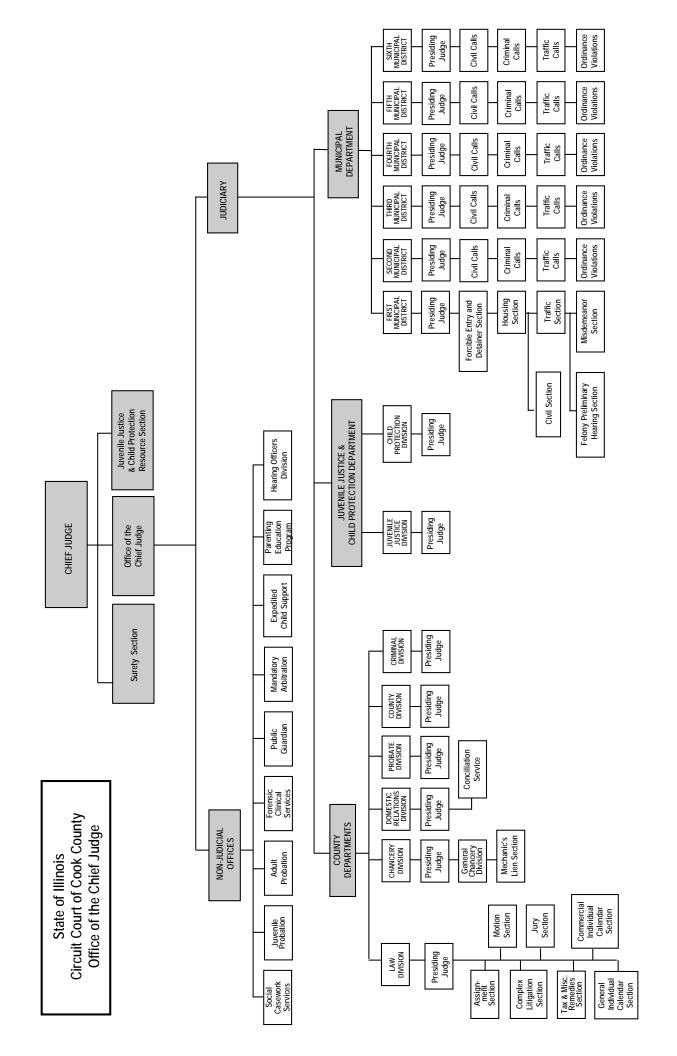
Department Narrative Department Budget

- -- Distribution by Appropriation Classification -- Personal Services, Summary of Positions
- -- Summary of Positions by Grade

Grant Summary

Grant Budget(s)

310 - Office of the Chief Judge	0-1
280 - Adult Probation Department	O-21
300 - Judiciary	O-35
305 - Public Guardian	O-41
312 - Forensic Clinical Services	O-51
313 - Social Service	0-57
326 - Juvenile Probation and Court Services	O-63
440 - Juvenile Temporary Detention Center	0-75
531 - Circuit Court - Illinois Dispute Resolution Fund	O-79
532 - Adult Probation/Probation Service Fee Fund	O-80
538 - Juvenile Probation - Supplementary Officers	0-81
541 - Social Service/Probation and Court Services Fund	0-84
569 - Juvenile Temporary Detention Center	O-85



310 OFFICE OF THE CHIEF JUDGE

http://www.co.cook.il.us

OVERVIEW

DEPARTMENT MISSION

To support the judiciary in its efforts to protect the rights and liberties of citizens and uphold the law through peaceful resolution of disputes by fair and impartial judgments.

GOALS AND OBJECTIVES

- Upgrade food service to jurors.
- Increase the realization rate of juror appearances.
- Expand the children's advocacy rooms program.

SUMMARY OF OPERATIONS

The Office of the Chief Judge is the principle administrative office serving the Circuit Court of Cook County, providing staff and program support necessary to operate the courts. In addition to overseeing and coordinating services for a number of non-judicial offices noted below, the office provides direct and indirect services to the court, including court clerks and clerical support, judicial training, legal research, court interpreter services, children's advocacy rooms, advice desk purchasing. services. human resources, management information services. The Circuit Court's thirteen non-judicial offices under the supervision of the Office of the Chief Judge provide a number of important court-related services.

The Adult Probation Department supervises adults sentenced to probation who have been convicted of felonies, including drug-related offenses, domestic battery, criminal sexual assault, retail theft and criminal damage to property, as well as some misdemeanor offenses. The department also administers pretrial services which provide supervision of accused persons released on bond and awaiting trial, as well as victim assistance, intensive probation supervision, home confinement, sex offender supervision and in the future, electronic monitoring.

The Expedited Child Support Center administers the Expedited Hearing Process to ensure all children receive prompt and regular child support payments. Specially trained hearing officers make recommendations to judges on establishing, enforcing or modifying child support orders and also make recommendations on parentage and medical support orders. Forensic Clinical Services provides comprehensive and diagnostic clinical services to the court and related agencies under the court's jurisdiction. The agency employs psychiatric,

psychological and social service methods in the delivery of clinical services and submits clinical opinions and recommendations to the court. Forensic Clinical Services also provides expert witness testimony when mandated. The Circuit Court provides persons having limited English proficiency or speech or hearing impairments with court interpreters to help facilitate court proceedings. Interpreters help ensure that all persons enjoy equal access to justice and that court proceedings function efficiently and effectively.

The Office of Jury Administration is responsible for providing the pool of qualified jurors for the Circuit Court. It accomplishes this goal by mailing out jury summonses to prospective jurors. To address service problems based on hardship, the Circuit Court makes every effort to honor requests to be rescheduled to another date or to be transferred to another courthouse. Additionally, the Circuit Court gives prospective jurors age 70 or older the option of not participating in jury service under the The Juvenile Probation and court's Opt-Out Program. Court Services Department provides a myriad of supervision and intervention programs for minors under the age of 17 who have been found delinguent by the court. In each case where a child is found delinquent, the court carefully considers how it can best meet the needs of the child and simeotaneously ensure the protection of the public. The primary objectives of the Juvenile Probation and Court Services Department are threefold: (1) to respond with a plan of action that builds the competence of the minor; (2) to redirect negative behavior while promoting accountability; and (3) to restore the victim and the community. The Mandatory Arbitration program is an alternative dispute resolution process for civil suits seeking money damages of \$30,000 or less. The process is less formal and less time consuming than a jury trial and is conducted by a three-member panel of arbitrators.

A part of the Domestic Relations Division, the Marriage and Family Counseling Service mediates custody and visitation disputes. The counseling service operates under court order and offers emergency intervention and referral services when necessary. Through its Family in Focus program, the service assists with court facilitation of custody disputes and provides supervised visitation for parents who meet the program's qualifications.

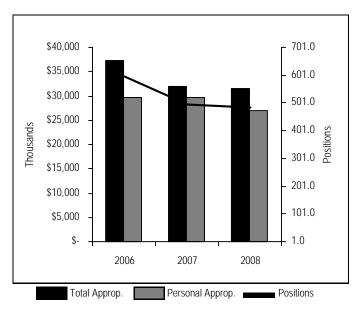
The Parenting Education Program known as Focus on Children provides half-day parenting education class sessions. The class addresses parenting in divorce situations, post-decree situations and never-been-married situations where the parents do not live together. The class is initiated by court order. The Office of the Public Guardian represents minors in juvenile court cases involving abuse, dependency and

neglect, as well as in contested child custody cases heard in the Domestic Relations Division. The Office of the Public Guardian also acts as guardian of disabled adult wards of the court.

Office of Official Court Reporters: The Office of Official Court Reporters employs court reporters licensed by the State of Illinois. An official court reporter uses a stenographic machine to record every word spoken in a court proceeding. The Social Service Department provides casework services to primarily misdemeanor offenders. Some misdemeanor offenses include theft, indecent exposure, unlawful use of a weapon, assault and battery. The department develops and implements an individualized supervision plan for each offender and monitors the offender while he or she remains under the court's supervision.

	Appropriations (\$thousands)				
Fund Category	2006 Adopted	2007 Adopted	2008 Approved & Adopted		
General	37,275.8	31,856.3	31,592.4		
Grants *	N/A	N/A	3,333.3		
Total	37,275.8	31,856.3	34,925.7		
	Adopted	Adopted	Adopted		
FTE Positions	595.7	495.3	509.0		

 $^{^\}star$ Grants prior to FY2008 can be found in Tab Z of the corresponding fiscal year.



MAJOR ACCOMPLISHMENTS

 The differential in funding levels between the court and the rest of the Cook County Public Safety Fund of 18 percent translates to about \$31 million in lost resources for the court for 2007 alone and \$103 million for all years combined. While the demand for court programs has been expanding to meet the increasing needs and diversity of litigants and probationers, the court has lost about 400 payroll positions since 2001, or roughly 13 percent if its work force.

- As noted in the bureau summary, the court has made significant progress in reducing backlogs in pending cases, reducing detention populations, and implementing award-winning treatment and support programs for litigants, offenders, victims, and courthouse visitors. The court has been provided fewer fiscal resources, relative to the Cook County Public Safety Fund as a whole, for six consecutive years. The following table highlights changes in the court's Cook County operational budget over these years, relative to the overall budget for the Cook County Public Safety Fund.
- Service enhancements accompanied by long-term budget reduction:

KEY BUDGET INITIATIVES

- Creation of a court division for senior citizens.
- · Education services to minors.
- Oversee the transfer of the jurisdiction of delinquent 17 year-olds to Juvenile Court.
- Oversee the transfer of the JTDC to the court.

PROGRAMS

COURT STAFFING AND SUPPORT

The Office of the Chief Judge provides principal staff support for court operations, including, for example, court coordination, secretarial services, legal research, information system support, finance, and human resources. State Statute(s): 55 ILCS 5/5-1106.

JURY ADMINISTRATION

The budget for the Office of the Chief Judge funds jury administration costs, including staff salaries, juror fees, facilities, postage, and supplies. Juror services are mandated by 705 ILCS 305 Jury Act and 705 LCS310 Jury Commission Act; Juror fees – 55 ILCS 5/4-11001; Jury Rooms – 55 ILCS 5/5-1107.

310 OFFICE OF THE CHIEF JUDGE

http://www.co.cook.il.us

COURT REPORTING

Cook County provides funding for a relatively small portion of court reporting services in Cook County, for criminal, civil and juvenile court proceedings. The state funds the salaries and benefits of approximately 250 official court reporters, while county funds the salaries of a limited number of court reporter specialists and administrative staff. Court reporting is governed by the Illinois Supreme Court, pursuant to the Court Reporter's Act, 705 ILCS 70.

CHILD SUPPORT ENFORCEMENT, EXPEDITED

The court's office of Expedited Child Support is funded with one of four grants awarded annually to the court and to three county agencies to facilitate and expedite the payment of child support in Cook County. The other agencies which participate in the program and administer their own grants are the Clerk of the Circuit Court, the Sheriff's Office, and the State's Attorney's Office. The court's program employs hearing officers, clerks, and other staff, with offices in downtown Chicago at 32 West Randolph Street on the 14th floor. The staff works with four Domestic Relations Division judges currently assigned to the program to expedite the resolution of parentage and child support cases. The majority of the program budget is used to pay for salaries and benefits of program staff. State Statute(s): Expedited Child Support Act of 1990, 750 ILCS 25.

MANDATORY ARBITRATION

The court's Mandatory Arbitration Program is an alternative dispute resolution process for civil suits seeking monetary damages of \$30,000 or less. The process is less formal and less time consuming than a jury trial and is conducted by a three-member panel of arbitrators. Arbitrators are licensed attorneys who have at least three years of experience and are certified by the Administrative Office of the Illinois Courts as having successfully completed a course in dispute resolution. State Statute(s): 735 ILCS 5/2-1001A -1009A

MARRIAGE AND FAMILY COUNSELING

The court's office of Marriage and Family Counseling provides a full range of services to parents involved with Title 4D cases. These services include: parent education through the Focus on Children program, mediation for visitation and custody disputes, assistance in providing parenting plans, and emergency family intervention. The office provides service to thousands of families each year. See Circuit Court of Cook County General Order 15.

GUARDIANSHIP ASSISTANCE HELP DESK

The Office of the Chief Judge has provided assessment services to pro se litigants (persons respresenting themselves without assistance of counsel) seeking to obtain guardianship of a minor since 1995. These matters involve guardianship court filings, where persons seek to gain appointment as a guardian of a minor, whose parents, for example, are deceased or are unable to care for the minor.

CHILDREN'S ADVOCACY ROOMS AND CLINICS

The court operates eight children's advocacy rooms throughout Cook County, as well as two children's clinics in Maywood and at the Domestic Violence courthouse in Chicago. This award-winning program provides a safe haven for the children of parents attending court proceedings for domestic violence, divorce and other criminal matters.

STATISTICS

CRITERIA	2006	2007	2008 E
Chancery Cases Filed	26,256	34,184	***
Chancery Cases Disposed	23,255	26,059	***
Chancery Cases Pending	23,169	***	***
Child Support Cases Filed	8,922	7,302	***
Child Support Cases Disposed	11,453	11,309	***
Child Support Cases Pending	102,062	***	***
County Division Cases Filed	16,726	21,727	***
County Division Cases Disposed	16,914	18,843	***
County Division Cases Pending	28,266	***	***
Domestic Relations Cases Filed	21,095	20,468	***
Domestic Relations Cases Disposed	20,648	20,118	***
Domestic Relations Cases Pending	9,746	***	***
Juvenile Justice Cases Filed	8,212	8,331	***
Juvenile Justice Cases Disposed	9,832	9,600	***
Juvenile Justice Cases Pending	10,290	***	***
Child Protection Cases Filed	964	942	***
Child Protection Cases Disposed	2,548	2,376	***
Child Protection Cases Pending	6,892	***	***
Probate Cases Filed	9,350	8,952	***
Probate Cases Disposed	6,649	6,849	***
Probate Cases Pending	64,526	***	***

310 OFFICE OF THE CHIEF JUDGE

http://www.co.cook.il.us

STATISTICS								
CRITERIA	2006	2007	2008 E					
Law Cases Filed	18,120	18,237	***					
Law Cases Disposed	19,061	19,115	***					
Law Cases Pending	26,047	***	***					
Municipal Civil District 1 Cases Filed	203,165	223,320	***					
Municipal Civil District 1 Cases Disposed	190,728	192,000	***					
Municipal Civil District 1 Cases Pending	242,876	***	***					
Municipal Civil Districts 2-6 Cases Filed	31,582	29,276	***					
Municipal Civil Districts 2-6 Cases Disposed	30,022	28,308	***					
Municipal Civil Districts 2-6 Cases Pending	13,424	***	***					
Criminal Cases Filed - Felonies	38,582	35,883	***					
Criminal Cases Disposed - Felonies	38,880	37,196	***					
Criminal Cases Pending - Felonies	22,379	***	***					
Criminal Cases Filed - Misdemeanors	254,639	247,109	***					
Criminal Cases Disposed - Misdemeanors	253,231	244,979	***					
Criminal Cases Pending - Misdemeanors	34,813	***	***					
Major Traffic District 1 Cases Filed	43,388	43,103	***					
Major Traffic District 1 Cases Disposed	40,794	37,326	***					
Major Traffic District 1 Cases Pending	35,711	***	***					
Major Traffic Districts 2 - 6 Cases Filed	60,010	55,814	***					
Major Traffic Districts 2 - 6 Cases Disposed	54,357	53,914	***					
Major Traffic Districts 2 - 6 Cases Pending	40,257	***	***					
Minor Traffic District 1 Cases Filed	410,220	413,272	***					
Minor Traffic District 1 Cases Disposed+++	396,579	411,122	***					
Minor Traffic District 1 Cases Pending+++	6,869	***	***					
Minor Traffic District 2 - 6 Cases Filed	637,595	672,891	***					
Minor Traffic District 2 - 6 Cases Disposed+++	596,272	596,258	***					
Minor Traffic District 2 - 6 Cases Pending+++	195,733	***	***					
Total cases filed in Circuit Court of Cook County **	637,613	1,846,534	***					

STATISTICS								
CRITERIA	2006	2007	2008 E					
Total Cases disposed in Circuit Court of Cook County **	623,221	1,715,372	***					
Total cases pending in Circuit Court of Cook County **	306,807	***	***					
State Funding Court Filing Submissions	3,537,038	3,688,988	3,840,000					

[~]Adjusted in 2004.

^{*} Caseload statistics provided through courtesy of the Clerk of the Circuit Court +++In August, 2001, 512,605 minor traffic cases were disposed as a result of supervision cases being reported as satisfied (disposed) in districts one - six.

^{**} Excludes Traffic Division

^{***} Data not available. Sufficient historical caseloads for cases filed, disposed, and pending unavailable for purpose of projections. Projections will be added when a sufficient time series is available.

DISTRIBUTION BY APPROPRIATION CLASSIFICATION

ACCOUNT NU	MBER AND TITLE	2007 EXPENDITURES	07 ADJUSTED APPROPRIATION	APPROVED & ADOPTED	DIFFERENCE
PERSONAL SI	ERVICES				
110 / 501010	Salaries and Wages of Regular Employees	24,285,980.48	24,811,277	25,293,800	482,523
120 / 501210	Overtime Compensation	6,269.83	18,000		(18,000)
133 / 501360	Per Diem Personnel	762,160.65	774,228	886,500	112,272
178 / 501660	Unemployment Compensation			150,000	150,000
186 / 501860	Training Programs for Staff Personnel	1,745.00	4,704	5,200	496
189 / 501950	Allowances Per Collective Bargaining Agreement		1,764	1,800	36
190 / 501970	Transportation and Other Travel Expenses for Employees	10,217.99	12,740	1,600	(11,140)
PERSONAL SI	ERVICES TOTAL	\$25,066,373.95	\$25,622,713	\$26,338,900	716,187
CONTRACTUA	AL SERVICES				
225 / 520260	Postage	22,399.29	22,540	24,200	1,660
228 / 520280	Delivery Services	925.31	882	1,000	118
240 / 520490	Printing and Publishing	32,989.24	32,438	27,100	(5,338)
245 / 520610	Advertising For Specific Purposes	00.407.40	98	70.000	(98)
260 / 520830	Professional and Managerial Services	80,436.40	91,385	70,900	(20,485)
261 / 520890	Legal Fees Regarding Labor Matters	214 475 01	29,400	10,000	(19,400)
263 / 520930	Legal Fees	214,475.01	98,000	100,000	2,000
267 / 521010	Juror or Election Judge Fees	3,820,016.80	3,929,539	3,412,300	(517,239)
	AL SERVICES TOTAL	\$4,171,242.05	\$4,204,282	\$3,645,500	(558,782)
	D MATERIALS				
350 / 530600	Office Supplies	106,779.58	100,901	71,000	(29,901)
353 / 530640	Books, Periodicals, Publications, Archives and Data Services	4,375.05	3,920	3,500	(420)
355 / 530700	Photographic and Reproduction Supplies	60,585.12	63,210	34,800	(28,410)
388 / 531650	Computer Operation Supplies	155,478.32	202,664	206,800	4,136
	D MATERIALS TOTAL	\$327,218.07	\$370,695	\$316,100	(54,595)
	IND MAINTENANCE				
440 / 540130	Maintenance and Repair of Office Equipment	53,028.80	53,410	31,000	(22,410)
441 / 540170	Maintenance and Repair of Data Processing Equipment and Software	257,686.00	252,109	30,000	(222,109)
441 / 540172	County Wide Contract for Maintenance of Data Processing Equipment	1.0/7.21	1 7/4	275,700	275,700
444 / 540250 445 / 540290	Maintenance and Repair of Automotive Equipment Operation of Automotive Equipment	1,067.21 2,203.41	1,764 3,920	2,000 4,000	236 80
470 / 540390	Operating Costs for the Richard J. Daley Center	849,795.00	3,920 832,799	4,000 881,400	48,601
480 / 540410	Maintenance by the Department of Facilities Management	047,773.00	2,205	2,300	46,001
	· · · · · · · · · · · · · · · · · · ·	\$1.1/2.700.42			
	IND MAINTENANCE TOTAL	\$1,163,780.42	\$1,146,207	\$1,226,400	80,193
RENTAL AND	Rental of Office Equipment	178,540.57	189,157	83,000	(106,157)
630 / 550010	County Wide Canon Photocopier Lease	170,540.57	109,137	131,700	131,700
	LEASING TOTAL	\$178,540.57	\$189,157	\$214,700	25,543
CONTINGENC		(4.00.000.44)	(4.44.705)	(4.40.000)	(7.405)
818 / 580033	Reimbursement to Designated Fund	(138,223.41)	(141,795)	(149,200)	(7,405)
CONTINGENC	Y TOTAL	(\$138,223.41)	(\$141,795)	(\$149,200)	(7,405)
OPERATING F	UNDS TOTAL	\$30,768,931.65	\$31,391,259	\$31,592,400	201,141
New/Rep	lacement Capital Equipment Request - 71700310*				
530 / 560510	Office Furnishings and Equipment	862,373.43	862,352	5,500	(856,852)
549 / 560610	Vehicle Purchase	49,263.88	49,264	3,300	(49,264)
570 / 560440	Telecommunications Equipment	9,786.75	9,787		(9,787)
579 / 560450	Computer Equipment	5,427,068.36	5,542,483	1,075,200	(4,467,283)
	EMENT CAPITAL EQUIPMENT REQUEST TOTAL	\$6,348,492.42	\$6,463,886	\$1,080,700	(5,383,186)
-	apital Equipment Request				
	5 JUVENILE COURT COUNTY-WIDE	10 EE1 077 F0	10 000 150		(12 202 150)
579 / 560450	Computer Equipment	10,551,877.52	13,202,158		(13,202,158)

DISTRIBUTION BY APPROPRIATION CLASSIFICATION

ACCOUNT NUMBER AND TITLE	2007 EXPENDITURES	07 ADJUSTED APPROPRIATION	APPROVED & ADOPTED	DIFFERENCE
Major Capital Equipment Request				
MAJOR CAPITAL EQUIPMENT REQUEST TOTAL	\$10,551,877.52	\$13,202,158		(13,202,158)

^{*} FY2007 Adjusted Appropriation and Expenditures for all capital equipment accounts represent the year-end balance and accummulated charges, respectively from current and previous fiscal years.

			2007 Appropriation			PROVED DOPTED
JOB C	CODE AND TITLE	GRADE	FTE POS.	SALARIES	FTE POS.	SALARIES
01 AE	DMINISTRATION					
01	ADMINISTRATIVE AND CLERICAL - 3100809					
0192	Executive Officer, Administration	24	1.0	\$137,864		\$137,864
0728	Executive Officer, Labor	24	1.0	\$130,556	1.0	\$138,532
0730	Executive Officer, Judiciary	24	1.0	\$131,862	1.0	\$137,161
2168	Director of Information Systems	24			1.0	\$137,534
0113	Director of Financial Control IV	24	1.0	\$130,912		
0504	Court Services Manager	23			1.0	\$90,566
0514	Court Systems Manager	23			1.0	\$91,057
0518	Director of Circuit Court Probation Services	24	1.0	\$112,435		
0538	Court Services Project Administrator	24	1.0	\$112,437		\$112,437
0752	Director of Administrative And Support Services	24	1.0	\$105,078	2.0	\$228,517
1113	Systems Analyst IV	21	1.0	\$76,351	1.0	\$80,611
0511	Court Coordinator IV	20	1.0	\$69,828	1.0	\$73,362
0292	Administrative Analyst II	19	1.0	\$62,053	1.0	\$65,821
0507	Court Coordinator I	16	1.0	\$45,204	1.0	\$49,269
0517	Legal Secretary	15	1.0	\$48,743	1.0	\$51,210
0556	Law Clerk I	14	1.0	\$38,830		
0936	Stenographer V	13	1.0	\$39,795	1.0	\$41,808
0906	Clerk IV	09	0.3	\$7,428	1.0	\$25,000
			14.3	\$1,249,376	14.0	\$1,460,749
02	LABOR RELATIONS - 3100810			41/21//010		4.7.007.17
0618	Legal Systems Analyst	22	1.0	\$78,258	1.0	\$82,310
0010	Logal Systems Attalyst	22				
00	HUMAN DECOUDOES 0400044		1.0	\$78,258	1.0	\$82,310
	HUMAN RESOURCES - 3100811	24	0.5	#FO FOF		#101 O 10
1043	Director of Human Resources	24	0.5	\$50,525	4.0	\$101,049
0514	Court Systems Manager	23	1.0	\$87,479	1.0	\$91,905
0503	Legal Services Administrator	24	1.0	\$117,882	1.0	\$138,532
0618	Legal Systems Analyst	22	1.0	\$83,834	1.0	\$88,411
0245	Payroll Division Supervisor IV	20	1.0	\$64,984	1.0	\$70,260
0511	Court Coordinator IV	20	1.0	\$64,911	1.0	\$68,272
2514	Personnel Manager III	19	2.0	¢1/0.10/	1.0	\$66,182
0510	Court Coordinator III	18	3.0	\$168,126	3.0	\$178,443
0507	Court Coordinator I	16	1.0	\$50,081	1.0	\$52,614
			9.5	\$687,822	10.0	\$855,668
	ELECTRONIC INFORMATION SERVICES - 3100813					
1128	Electronic Information Director	24	1.0	\$166,808		\$166,808
1141	Information System Project Director	24	1.0	\$90,231		\$90,231
0514	Court Systems Manager	23			1.0	\$90,566
0595	Director of Program Services	22	1.0	\$85,445	1.0	\$86,275
0618	Legal Systems Analyst	22	1.0	\$84,153	1.0	\$88,411
0513	Court Coordinator V	21	1.0	\$82,262	1.0	\$83,061
0511	Court Coordinator IV	20	2.0	\$141,773	1.0	\$75,573
1107	Programmer III	20	1.0	\$69,158	1.0	\$72,657
0510	Court Coordinator III	18	1.0	\$56,541	1.0	\$59,401
1106	Programmer II	18	2.0	\$113,082	2.0	\$119,697
1111	Systems Analyst II	18	1.0	\$56,541	1.0	\$59,401
1515	Caseworker V	18	1.0	\$57,702	1.0	\$60,622
0508	Court Coordinator II	17	1.0	\$56,154	1.0	\$56,701
0507	Court Coordinator I	16	1.0	\$52,094		

				2007 APPROPRIATION		APPROVED & ADOPTED	
JOB (CODE AND TITLE	GRADE	FTE POS.	SALARIES	FTE POS.	SALARIES	
1103	Computer Operator III	16	1.0	\$50,081	1.0	\$52,614	
1109	Programmer I	16			1.0	\$54,729	
0517	Legal Secretary	15	1.0	\$46,850	1.0	\$49,222	
0617	Legal Analyst	14	1.0	\$42,697	1.0	\$44,858	
			18.0	\$1,251,572	16.0	\$1,310,827	
	PUBLIC AFFAIRS - 3100814			404450		*00.444	
0618	Legal Systems Analyst	22	1.0	\$84,153	1.0	\$88,411	
0513	Court Coordinator V	21	1.0	\$75,327	1.0	\$79,820	
0510	Court Coordinator III	18	1.0	\$59,430	1.0	\$63,087	
0507	Court Coordinator I	16	1.0	\$49,072	1.0	\$52,429	
07	LEGAL RESEARCH - 3100815		4.0	\$267,982	4.0	\$283,747	
0195	Supervisor of Legal Research	20	1.0	\$66,054	1.0	\$71,953	
0510	Court Coordinator III	18	3.0	\$175,452	3.0	\$184,564	
0558	Law Clerk III (Attorney)	18	1.0	\$57,702	1.0	\$60,789	
0508	Court Coordinator II	17	1.0	\$53,970	1.0	\$56,701	
0048	Administrative Assistant III	16	1.0	\$52,094	1.0	\$54,729	
0507	Court Coordinator I	16	1.0	\$50,081	1.0	\$52,614	
0557	Law Clerk II (Attorney)	16	7.0	\$333,833	7.0	\$342,764	
	,		15.0	\$789,186	15.0	\$824,114	
08	CENTER FOR CONFLICT RESOLUTION - 3100816			,,		, ,	
0507	Court Coordinator I	16	1.0	\$38,917	1.0	\$44,503	
0906	Clerk IV	09	1.0	\$24,765			
1002	Telephone Operator II	09	1.0	\$26,408		\$25,333	
			3.0	\$90,090	1.0	\$69,836	
	COURT REPORTING - 3100817						
0050	Administrative Assistant IV	18	0.6	\$41,572	1.0	\$44.050	
0507	Court Coordinator I	16	4.0	* 10 701	1.0	\$46,952	
1109	Programmer I	16	1.0	\$42,724		*00.040	
0047	Administrative Assistant II	14	2.0	\$87,691	2.0	\$89,063	
0617	Legal Analyst	14	1.6	\$65,379		\$35,377	
0936	Stenographer V	13	1.0	\$39,368	2.0	\$32,954	
0907	Clerk V	11	0.6	\$17,355	2.0	\$65,065	
0935 0906	Stenographer IV Clerk IV	11 09	2.0	\$72,302 \$32,047	2.0	\$75,960 \$22,440	
0934	Stenographer III	09	1.0 1.0	\$32,047 \$29,967	1.0 1.0	\$33,669 \$31,483	
	3.1		10.8	\$428,405	9.0	\$410,523	
10	CHILDREN'S ADVOCACY ROOMS - 3100818			, ,		,	
0051	Administrative Assistant V	20	1.0	\$64,984	1.0	\$70,132	
0510	Court Coordinator III	18	1.0	\$48,062	1.0	\$52,885	
0048	Administrative Assistant III	16	1.0	\$50,081			
0507	Court Coordinator I	16	1.0	\$41,027	1.0	\$86,549	
0557	Law Clerk II (Attorney)	16	2.0	\$86,287	1.0	\$49,269	
0517	Legal Secretary	15			1.0	\$49,126	
0936	Stenographer V	13	2.0	\$78,486	2.0	\$83,415	
0907	Clerk V	11	2.0	\$67,369	2.0	\$71,018	
0906	Clerk IV	09	2.0	\$54,041	2.0	\$57,937	
0934	Stenographer III	09	6.0	\$177,569	6.0	\$181,639	
1594	Children's Attendant I	CA1	1.0	\$35,841	2.0	\$125,685	
			19.0	\$703,747	19.0	\$827,655	

				2007 APPROPRIATION		APPROVED & ADOPTED	
JOB (CODE AND TITLE	GRADE		SALARIES		SALARIES	
	JRCHASING						
	PURCHASING - 3100819						
0112	Director of Financial Control III	23	1.0	\$70,922			
0504	Court Services Manager	23				\$71,609	
0514	Court Systems Manager	23	1.0	\$70,922			
0618	Legal Systems Analyst	22	1.0	\$83,323	1.0	\$87,539	
0513	Court Coordinator V	21	1.0	\$60,962	1.0	\$67,028	
0051	Administrative Assistant V	20	1.0	\$69,411	1.0	\$73,362	
0291	Administrative Analyst I	17	1.0	\$53,970		\$44,156	
0508	Court Coordinator II	17	1.0	\$56,691	1.0	\$57,240	
0517	Legal Secretary	15	0.8	\$32,072			
0047	Administrative Assistant II	14	1.0	\$42,697	1.0	\$44,858	
0617	Legal Analyst	14	2.0	\$84,338	2.0	\$90,207	
0936	Stenographer V	13	2.0	\$79,578	2.0	\$84,448	
0935	Stenographer IV	11	1.0	\$32,916	1.0	\$36,299	
			13.8	\$737,802	10.0	\$656,746	
	ECEPTION AND SECRETARIAL POOL						
	CLERICAL - 3100820						
0511	Court Coordinator IV	20	1.0	\$72,657	1.0	\$73,362	
0292	Administrative Analyst II	19	1.0	\$65,548	1.0	\$66,182	
0507	Court Coordinator I	16	1.0	\$52,094	1.0	\$54,729	
0617	Legal Analyst	14	2.0	\$88,039	1.0	\$45,781	
0936	Stenographer V	13	4.0	\$150,609	5.0	\$196,824	
0935	Stenographer IV	11	1.0	\$34,587	1.0	\$36,336	
0934	Stenographer III	09	1.0	\$31,182	1.0	\$31,483	
04 CC	DUNTY DEPARTMENT		11.0	\$494,716	11.0	\$504,697	
	LAW DIVISION - 3100821						
0511	Court Coordinator IV	20	3.0	\$211,208	3.0	\$223,803	
0050	Administrative Assistant IV	18	1.0	\$44,735	1.0	\$59,401	
0510	Court Coordinator III	18	3.0	\$168,618	3.0	\$179,002	
1515	Caseworker V	18	2.0	\$113,380	2.0	\$122,488	
0048	Administrative Assistant III	16	1.0	\$39,391	1.0	\$43,337	
0507	Court Coordinator I	16	10.0	\$435,977	7.0	\$338,436	
0557	Law Clerk II (Attorney)	16	19.0	\$821,074	21.0	\$930,144	
0517	Legal Secretary	15	1.0	\$47,329	1.0	\$49,723	
0047	Administrative Assistant II	14	2.0	\$88,914	2.0	\$93,580	
0556	Law Clerk I	14	2.0	\$79,223	2.0	\$85,652	
0617	Legal Analyst	14	2.0	\$72,583	2.0	\$75,620	
0936	Stenographer V	13	4.0	\$152,368	4.0	\$171,018	
0935	Stenographer IV	11	4.0	\$142,643	4.0	\$149,998	
02	CRIMINAL CASE SERVICES - 3100822		54.0	\$2,417,443	53.0	\$2,522,202	
0935	Stenographer IV	11	1.0	\$35,604	1.0	\$37,405	
			1.0	\$35,604	1.0	\$37,405	
03 0514	JUVENILE DIVISION - 3100823 Court Systems Manager	23	1.0	\$91,023	1.0	\$95,628	
0514	Court Coordinator IV	20	1.0	\$91,023 \$70,922	1.0	\$95,628 \$71,609	
0050	Administrative Assistant IV	18			1.0	\$11,009	
0512			1.0	\$51,510 \$106,578	2.0	\$111,969	
UJIZ	Court Secretary	17	2.0	\$100,378	2.0	\$111,909	

			2007 Appropriation		APPROVED & ADOPTED	
JOB C	CODE AND TITLE	GRADE	FTE POS.	SALARIES	FTE POS.	SALARIES
0507	Court Coordinator I	16	2.0	\$101,166	3.0	\$156,007
0517	Legal Secretary	15	1.0	\$48,743	1.0	\$51,210
0936	Stenographer V	13	2.0	\$82,381	2.0	\$85,699
0907	Clerk V	11	1.0	\$28,453		
0935	Stenographer IV	11	3.0	\$108,189	3.0	\$114,219
0906	Clerk IV	09	2.0	\$64,094	2.0	\$67,338
			16.0	\$753,059	15.0	\$753,679
	DOMESTIC RELATIONS/CONCILIATION SERVICES - 3100824					
0514	Court Systems Manager	23	1.0	\$86,266		
0519	Assistant To Judge IV	22	1.0	\$86,674	1.0	\$72,983
0511	Court Coordinator IV	20	1.0	\$69,652	1.0	\$73,362
1542	Conciliation Counselor	19	18.7	\$1,194,096	15.0	\$1,077,853
2514	Personnel Manager III	19	1.0	\$62,995		
0050	Administrative Assistant IV	18	1.0	\$60,048	1.0	\$63,087
0510	Court Coordinator III	18	3.0	\$171,497	4.0	\$241,341
0508	Court Coordinator II	17	1.0	\$53,970	1.0	\$56,701
0512	Court Secretary	17	1.0	\$49,530	1.0	\$52,993
0048	Administrative Assistant III	16	2.0	\$99,896	2.0	\$106,713
0507	Court Coordinator I	16	7.8	\$364,645	8.0	\$418,762
0557	Law Clerk II (Attorney)	16	2.0	\$78,897	2.0	\$93,366
0517	Legal Secretary	15	2.0	\$94,634	2.0	\$98,423
0047	Administrative Assistant II	14	2.0	\$84,167	2.0	\$86,668
0617	Legal Analyst	14	6.8	\$298,471	6.0	\$283,018
0936	Stenographer V	13	5.0	\$203,546	5.0	\$215,074
0935	Stenographer IV	11	1.6	\$54,053	1.0	\$67,284
1003	Telephone Operator III	10	1.0	\$33,087	1.0	\$34,761
0906	Clerk IV	09	1.0	\$32,047	1.0	\$33,669
0934	Stenographer III	09	2.0	\$60,787	2.0	\$63,863
			61.9	\$3,238,958	56.0	\$3,139,921
	CHANCERY DIVISION - 3100825					
0511	Court Coordinator IV	20			1.0	\$68,272
1107	Programmer III	20	1.0	\$64,326	1.0	\$73,362
0050	Administrative Assistant IV	18	1.0	\$53,883	2.0	\$111,401
0510	Court Coordinator III	18	1.0	\$58,249	1.0	\$61,196
0508	Court Coordinator II	17	2.0	\$93,224	2.0	\$96,333
0649	Judicial Assistant	17	1.0	\$54,484	1.0	\$57,240
0507	Court Coordinator I	16	3.0	\$119,626	3.0	\$130,729
0557	Law Clerk II (Attorney)	16	23.0	\$971,856	24.0	\$1,063,698
0517	Legal Secretary	15	2.0	\$91,850	2.0	\$97,188
0556	Law Clerk I	14	1.0	\$36,123	2.0	\$74,602
0936	Stenographer V	13	5.0	\$192,161	4.0	\$164,886
	ODININA DIVIDIDA ACCORDA		40.0	\$1,735,782	43.0	\$1,998,907
	CRIMINAL DIVISION - 3100826	23	1.0	¢02 020	1.0	\$90,566
0514	Court Coordinator III		1.0	\$83,820 \$57,074	1.0	
0510	Court Coordinator III	18	1.0	\$57,974	1.0	\$61,196
0048	Administrative Assistant III	16	1.0	\$41,631	1.0	\$44,037
0507	Court Coordinator I	16	7.0	\$314,111	2.0	\$146,185
0557	Law Clerk II (Attorney)	16	1.7	\$77,410	1.0	\$86,365
0556	Law Clerk I	14	0.6	\$20,204	1.0	\$35,377
0936	Stenographer V	13	3.0	\$118,807	3.0	\$126,079

				2007 APPROPRIATION		PROVED DOPTED
JOB (CODE AND TITLE	GRADE	FTE POS.	SALARIES	FTE POS.	SALARIES
0907	Clerk V	11	1.0	\$35,277	1.0	\$37,062
			16.3	\$749,234	11.0	\$626,867
07	PROBATE DIVISION - 3100827					
0503	Legal Services Administrator	24	1.0	\$95,990		\$95,990
0618	Legal Systems Analyst	22	4.0	\$323,503	4.0	\$342,226
0513	Court Coordinator V	21	1.0	\$74,864	1.0	\$79,868
0511	Court Coordinator IV	20	1.0	\$64,326	1.0	\$68,272
0050	Administrative Assistant IV	18	1.0	\$58,249	1.0	\$61,196
0048	Administrative Assistant III	16	1.0	\$47,050	1.0	\$52,614
0507	Court Coordinator I	16			1.0	\$52,614
0936	Stenographer V	13	1.0	\$40,588	1.0	\$42,640
			10.0	\$704,570	10.0	\$795,420
08	COUNTY DIVISION - 3100828					
0511	Court Coordinator IV	20	1.0	\$56,067	1.0	\$60,596
0510	Court Coordinator III	18	2.0	\$92,478	2.0	\$101,612
0507	Court Coordinator I	16	1.0	\$38,917		
			4.0	\$187,462	3.0	\$162,208
05 MI	UNICIPAL DEPARTMENT					
01	ADMINISTRATION AND CLERICAL - 3100829					
0549	Chief of Administrative Services	24	1.0	\$98,609	1.0	\$103,597
0587	Director of Traffic Division	24	1.0	\$98,611		
0538	Court Services Project Administrator	24			1.0	\$103,599
0618	Legal Systems Analyst	22	2.0	\$173,348	2.0	\$182,122
0513	Court Coordinator V	21	1.0	\$71,392	1.0	\$76,759
0051	Administrative Assistant V	20	1.0	\$72,657	1.0	\$56,610
0511	Court Coordinator IV	20	1.6	\$101,376	2.0	\$132,183
1112	Systems Analyst III	20	1.0	\$67,449		\$56,610
0510	Court Coordinator III	18	2.0	\$111,585	1.0	\$60,622
0508	Court Coordinator II	17	1.0	\$54,484	1.0	\$57,240
0557	Law Clerk II (Attorney)	16	1.0	\$40,054	1.0	\$40,887
0517	Legal Secretary	15	1.0	\$47,203	2.0	\$99,446
0556	Law Clerk I	14	0.2	\$6,566		\$35,377
0617	Legal Analyst	14	1.9	\$73,780	2.0	\$91,084
0273	Statistician And Information Technician II	13	1.0	\$37,898	1.0	\$39,816
0936	Stenographer V	13	1.0	\$39,795	1.0	\$42,209
0907	Clerk V	11	1.0	\$35,277	1.0	\$37,062
0935	Stenographer IV	11	1.0	\$35,277	1.0	\$37,228
0906	Clerk IV	09	1.4	\$45,747	5.0	\$132,380
			21.1	\$1,211,108	24.0	\$1,384,831
02	ADMINISTRATION AND CLERICAL-SUBURBAN - 3100830			, , , , , , , , , , , , , , , , , , , ,		, ,,,,,,,
0618	Legal Systems Analyst	22	4.0	\$322,015	4.0	\$341,602
0513	Court Coordinator V	21	1.0	\$75,638	1.0	\$80,352
0511	Court Coordinator IV	20	2.0	\$144,412	2.0	\$132,859
0050	Administrative Assistant IV	18	2.6	\$143,140	2.0	\$168,816
0510	Court Coordinator III	18	2.0	\$113,779	2.0	\$119,697
0512	Court Secretary	17	1.0	\$54,484	1.0	\$57,240
0048	Administrative Assistant III	16	2.0	\$100,097	2.0	\$105,228
0507	Court Coordinator I	16	1.0	\$50,565	2.0	\$102,393
0557	Law Clerk II (Attorney)	16	3.0	\$145,994	1.0	\$54,729
0517	Legal Secretary	15	3.0	\$142,548	2.0	\$100,432
	•					

Department 310 Office of the Chief Judge

				2007 OPRIATION	APPROVED & ADOPTED	
JOB C	CODE AND TITLE	GRADE	FTE POS.			SALARIES
0556	Law Clerk I	14	0.5	\$17,519		\$35,377
0617	Legal Analyst	14	3.0	\$131,594	5.0	\$232,124
0936	Stenographer V	13	8.8	\$351,163	8.0	\$394,263
0907	Clerk V	11	1.0	\$35,604	2.0	\$74,633
0934	Stenographer III	09	2.0	\$61,640	2.0	\$64,760
04 111	IDV ADMINISTRATION		36.9	\$1,890,192	36.0	\$2,064,505
	RY ADMINISTRATION DALEY CENTER / 1340 S. MICHIGAN AVE 3100831					
0725	Deputy Jury Administrator	24	1.0	\$83,028	1.0	\$87,227
0618	Legal Systems Analyst	22	1.0	\$82,119	1.0	ψ07,227
0517	Legal Secretary	15	2.0	\$87,857	1.0	\$46,081
0047	Administrative Assistant II	14	1.0	\$45,092	1.0	\$47,632
0936	Stenographer V	13	3.0	\$120,279	3.0	\$118,234
0935	Stenographer IV	11	4.0	\$138,483	4.0	\$146,614
0906 0934	Clerk IV Stenographer III	09 09	2.0	\$2,288 \$55,166	1.0	\$55,050
0734	Stenographe III	07	14.0	\$614,312	11.0	\$500,838
02	2600 S. CALIFORNIA AVE 3100832			4011/012		4000,000
0618	Legal Systems Analyst	22			1.0	\$86,275
0510	Court Coordinator III	18	1.0	\$52,688	2.0	\$117,232
0508	Court Coordinator II	17			1.0	\$51,507
0517	Legal Secretary	15			1.0	\$48,605
0617	Legal Analyst	14			1.0	\$45,781
0936	Stenographer V	13	1.8	\$76,697		
0906	Clerk IV	09	1.0	\$32,047	1.0	\$33,669
			3.8	\$161,432	7.0	\$383,069
03	SUBURBAN MUNICIPAL DISTRICTS - 3100833					
0513	Court Coordinator V	21	1.0	\$76,728	1.0	\$80,611
0583	Supervisor of Jurors	18	1.0	\$57,702	1.0	\$60,622
0508	Court Coordinator II	17	3.0	\$153,037	3.0	\$163,501
0048	Administrative Assistant III	16	1.0	\$50,081	1.0	\$52,614
0507	Court Coordinator I	16	1.0	\$49,291	1.0	\$52,723
0047	Administrative Assistant II	14	1.0	\$42,697	1.0	\$44,858
0617	Legal Analyst	14	1.0	\$45,338	1.0	\$47,632
0936	Stenographer V	13	1.0	\$39,795	1.0	\$42,400
0935	Stenographer IV	11	1.0	\$35,604	1.0	\$37,405
0906	Clerk IV	09	1.0	\$30,820	1.0	\$32,380
04	SELECTION OF HIDORS 2100024		12.0	\$581,093	12.0	\$614,746
0727	SELECTION OF JURORS - 3100834 Jury Administrator	24	1.0	\$98,630	1.0	\$103,620
0618	Legal Systems Analyst	22	1.0	\$86,674	1.0	\$103,020
0617	Legal Analyst	14	1.0	\$44,986	1.0	\$47,632
0936	Stenographer V	13	1.0	\$39,795	1.0	\$41,808
0046	Administrative Assistant I	12	1.0	\$38,152	1.0	\$40,082
0907	Clerk V	11	4.0	\$141,985	3.0	\$113,022
0935	Stenographer IV	11	3.0	\$106,485	3.0	\$112,024
0906	Clerk IV	09	1.0	\$29,606	1.0	\$112,024
0906	Stenographer III	09	1.0	\$29,000	1.0	\$31,483
		٠,	14.0	\$616,280	13.0	\$612,215
			14.0	ΨΟ 10,200	13.0	Ψυ 12,213

Department 310 Office of the Chief Judge

			2007 APPROPRIATION		APPROVED & ADOPTED	
JOB CODE AND TITLE		GRADE	FTE POS.	SALARIES	FTE POS.	SALARIES
07 INTERPRETERS OFFIC	EE .					
01 INTERPRETER SER	VICES - 3100835					
0504 Court Services Man	ager	23	1.0	\$87,499	1.0	\$92,801
0510 Court Coordinator II	I	18	4.0	\$234,248	4.0	\$234,626
4670 Court Interpreter Sig	jn	17	1.0	\$56,691	1.0	\$60,160
0196 Sign Language Inte	preter I	16	1.0	\$41,490	1.0	\$44,858
4651 Court Interpreter		15	24.0	\$1,139,387	24.0	\$1,232,501
0853 Interpreter		14	10.5	\$388,992	12.0	\$484,963
0907 Clerk V		11	2.0	\$71,975	2.0	\$75,960
0935 Stenographer IV		11	1.0	\$33,345	1.0	\$36,519
0906 Clerk IV		09	2.0	\$61,640	2.0	\$64,850
0934 Stenographer III		09	1.0	\$29,967	1.0	\$32,292
			47.5	\$2,145,234	49.0	\$2,359,530
08 JUVENILE DIVISION H	EARING OFFICERS					
01 ADMINISTRATION A	AND CLERICAL - 3100836					
0507 Court Coordinator I		16		\$1,945	1.0	\$40,887
				\$1,945	1.0	\$40,887
02 CHILD PROTECTIO	N DIVISION - 3100837					
0514 Court Systems Man	ager	23	2.0	\$178,543	2.0	\$187,533
0600 Hearing Officer II		22	1.0	\$78,346	1.0	\$86,188
0618 Legal Systems Anal	yst	22	2.0	\$173,348	2.0	\$182,122
0252 Business Manager	I	20	0.7	\$53,693	1.0	\$59,497
1542 Conciliation Counse	lor	19	3.0	\$174,290	5.0	\$309,735
1515 Caseworker V		18	1.0	\$57,023		
0508 Court Coordinator II		17			2.0	\$101,361
0048 Administrative Assis	tant III	16			1.0	\$51,555
0507 Court Coordinator I		16	5.0	\$216,370	10.0	\$477,569
0557 Law Clerk II (Attorne	ey)	16	5.9	\$257,330	3.0	\$218,445
0936 Stenographer V		13	1.8	\$65,130	2.0	\$77,063
0907 Clerk V		11			1.0	\$28,729
0906 Clerk IV		09	1.0	\$29,967	1.0	\$32,292
			23.4	\$1,284,040	31.0	\$1,812,089
TOTAL BUDGETED SALA	RIES AND POSITIONS		495.3	\$25,106,704	486.0	\$27,096,200
TURNOVER ADJUSTMENT	·			(\$127,471)		(\$1,802,400)
OPERATING FUNDS TOTA	ıL		495.3	\$24,979,233	486.0	\$25,293,800

PERSONAL SERVICES - SUMMARY OF POSITIONS BY GRADE

Department 310 Office of the Chief Judge

		2007 Opriation		ROVED OOPTED
GRADE	FTE POS.	SALARIES	FTE POS.	SALARIES
CA1	1.0	\$35,841	2.0	\$125,685
24	15.5	\$1,761,458	10.0	\$1,882,698
23	9.0	\$756,474	9.0	\$902,231
22	22.0	\$1,825,193	22.0	\$1,905,936
21	8.0	\$593,524	8.0	\$628,110
20	24.3	\$1,659,848	24.0	\$1,725,968
19	24.7	\$1,558,982	23.0	\$1,585,773
18	45.2	\$2,534,996	44.0	\$2,662,424
17	17.0	\$897,267	19.0	\$1,081,043
16	123.4	\$5,498,534	120.0	\$5,898,659
15	38.8	\$1,827,216	39.0	\$1,973,167
14	47.1	\$1,925,920	48.0	\$2,197,121
13	49.4	\$1,948,239	46.0	\$2,000,638
12	1.0	\$38,152	1.0	\$40,082
11	36.2	\$1,262,783	37.0	\$1,389,842
10	1.0	\$33,087	1.0	\$34,761
09	31.7	\$949,190	33.0	\$1,062,053
TOTAL BUDGETED SALARIES AND POSITIONS	495.3	\$25,106,704	486.0	\$27,096,200
TURNOVER ADJUSTMENT		(127,471)		(1,802,400)
OPERATING FUNDS TOTAL	495.3	\$24,979,233	486.0	\$25,293,800

Grant Summary

GRAN	T NUMBER AND TITLE	PERIOD	FTE POSITIONS	SALARIES	RECOMMENDED
OFF	FICE OF THE CHIEF JUDGE				
620	CHIEF JUDGE ACCESS AND VISITATION	7/07-6/08	1.0	100,586	120,800
687	CHIEF JUDGE VIOLENT CRIME VICTIMS	7/07-6/08			19,300
778	CHIEF JUDGE EXPEDITED CHILD SUPPORT	7/07-6/08	21.0	1,217,233	1,785,900
798	CHIEF JUDGE VIOLENCE PREVENTION	1/07-12/07	1.0	54,182	118,500
820	CHIEF JUDGE JUVENILE DETENTION INITIATIVE	1/07-12/07			288,400
825	CHIEF JUDGE FEMALE DUI OFFENDERS	10/05-3/08			452,700
827	CHIEF JUDGE PARTNER ABUSE INTERVENTION	7/07-6/08			36,700
839	CHIEF JUDGE COMMUNITY CIRCLE PROJECT	4/03-3/08			511,000
OFFIC	E OF THE CHIEF JUDGE TOTAL	•	23.0	\$1,372,001	\$3,333,300

620 CHIEF JUDGE ACCESS AND VISITATION FUNDING PERIOD: 7/07-6/08

PERSONAL SERVICES - SUMMARY BY GRADE

RECOMMENDED

GRADE	FTE POSITIONS	SALARIES
19	1.0	62,213
	1.0	\$62,213
TURNOVER ADJUSTMENT		
OPERATING FUNDS TOTAL	1.0	\$62,213

PERSONAL SERVICES - SUMMARY OF POSITIONS

RECOMMENDED

JOB CODE AND TITLE	GRADE	FTE POSITIONS	SALARIES
1542 Conciliation Counselor	19	1.0	62,213
		1.0	\$62,213
TURNOVER ADJUSTMENT			
OPERATING FUNDS TOTAL		1.0	\$62,213

DISTRIBUTION BY APPROPRIATION CLASSIFICATION

ACCOUNT NU	RECOMMENDED	
110 / 501010	Sal & Wgs Of Reg Employees	62,300
130 / 501320	Sal & Wages Extra Employees	38,400
170 / 501510	Mandatory Medicare Cost	1,000
172 / 501540	Worker's Compensation	900
174 / 501570	Pension	5,100
175 / 501590	Group Life Insurance	300
176 / 501610	Group Health Insurance	10,100
177 / 501640	Group Dental Insurance	700
178 / 501660	Unemployment Compensation	900
179 / 501690	Vision Care	200
190 / 501970	Transpt & Other Travel ExpEmpls	300
350 / 530600	Office Supplies	600
OPERATING I	\$120,800	

687 CHIEF JUDGE VIOLENT CRIME VICTIMS FUNDING PERIOD: 7/07-6/08

ACCOUNT NU	RECOMMENDED	
818 / 580033	Reimbursement to Designated Fund	19,300
OPERATING I	FUNDS	\$19,300

^{*} Pending Renewal

778 CHIEF JUDGE EXPEDITED CHILD SUPPORT FUNDING PERIOD: 7/07-6/08

PERSONAL SERVICES - SUMMARY BY GRADE

			IFI		

GRADE	FTE POSITIONS	SALARIES
24	1.0	98,603
21	9.0	698,233
15	1.0	49,222
13	2.0	84,792
11	8.0	286,383
	21.0	\$1,217,233
TURNOVER ADJUSTMENT		
OPERATING FUNDS TOTAL	21.0	\$1,217,233

PERSONAL SERVICES - SUMMARY OF POSITIONS

RECOMMENDED

JOB C	ODE AND TITLE	GRADE	FTE POSITIONS	SALARIES
0503	Legal Services Administrator	24	1.0	98,603
1827	Hearing Officer	21	9.0	698,233
4651	Court Interpreter	15	1.0	49,222
0936	Stenographer V	13	2.0	84,792
0907	Clerk V	11	8.0	286,383
			21.0	\$1,217,233
TURNO	OVER ADJUSTMENT			
OPER/	ATING FUNDS TOTAL		21.0	\$1,217,233

DISTRIBUTION BY APPROPRIATION CLASSIFICATION

ACCOUNT NU	JMBER AND TITLE	RECOMMENDED
110 / 501010	Sal & Wgs Of Reg Employees	1,217,300
170 / 501510	Mandatory Medicare Cost	17,700
172 / 501540	Worker's Compensation	17,500
174 / 501570	Pension	99,200
175 / 501590	Group Life Insurance	4,500
176 / 501610	Group Health Insurance	193,500
177 / 501640	Group Dental Insurance	6,900
178 / 501660	Unemployment Compensation	17,500
179 / 501690	Vision Care	2,100
183 / 501770	Seminars for Professional Empls	2,500
185 / 501810	Prof & Tech Membership Fees	500
186 / 501860	Training Programs for Staff Persnl	2,500
190 / 501970	Transpt & Other Travel ExpEmpls	5,500
220 / 520150	Communication Services	5,700
240 / 520490	Printing And Publishing	600
350 / 530600	Office Supplies	9,000
355 / 530700	Photographic & Reproduction Supplies	11,000
388 / 531650	Computer Operation Supplies	4,500
814 / 580380	Approp. Adjustment	33,300
883 / 580260	Cook County Administration	134,600
OPERATING I	FUNDS	\$1,785,900

798 CHIEF JUDGE VIOLENCE PREVENTION FUNDING PERIOD: 7/03-2/04

PERSONAL SERVICES - SUMMARY BY GRADE

R					

	GRADE	FTE POSITIONS	SALARIES
•	19	1.0	54,182
		1.0	\$54,182
	TURNOVER ADJUSTMENT		
	OPERATING FUNDS TOTAL	1.0	\$54,182

PERSONAL SERVICES - SUMMARY OF POSITIONS

RECOMMENDED

JOB CODE AND TITLE	GRADE	FTE POSITIONS	SALARIES
1542 Conciliation Counselor	19	1.0	54,182
		1.0	\$54,182
TURNOVER ADJUSTMENT			
OPERATING FUNDS TOTAL		1.0	\$54,182

ACCOUNT NU	JMBER AND TITLE	RECOMMENDED
110 / 501010	Sal & Wgs Of Reg Employees	54,200
170 / 501510	Mandatory Medicare Cost	800
172 / 501540	Worker's Compensation	900
174 / 501570	Pension	4,700
175 / 501590	Group Life Insurance	200
176 / 501610	Group Health Insurance	9,400
177 / 501640	Group Dental Insurance	400
178 / 501660	Unemployment Compensation	900
179 / 501690	Vision Care	200
186 / 501860	Training Programs for Staff Persnl	31,200
190 / 501970	Transpt & Other Travel ExpEmpls	3,500
814 / 580380	Approp. Adjustment	6,500
883 / 580260	Cook County Administration	5,600
OPERATING I	FUNDS	\$118,500

^{*} Pending Renewal

820 CHIEF JUDGE JUVENILE DETENTION INITIATIVE

FUNDING PERIOD: 1/07-12/07

825 CHIEF JUDGE FEMALE DUI OFFENDERS FUNDING PERIOD: 4/04-9/04

DISTRIBUTION BY APPROPRIATION CLASSIFICATION

ACCOUNT NUMBER AND TITLE RECOMMENDED 186 / 501860 Training Programs for Staff Persnl 50,000 190 / 501970 Transpt & Other Travel Exp.-Empls 30,000 260 / 520830 Professional & Mgrl Services 158,400 350 / 530600 Office Supplies 50,000 OPERATING FUNDS \$288,400

ACCOUNT NU	JMBER AND TITLE	RECOMMENDED
190 / 501970	Transpt & Other Travel ExpEmpls	5,100
220 / 520150	Communication Services	6,000
260 / 520830	Professional & Mgrl Services	432,800
350 / 530600	Office Supplies	3,000
353 / 530640	Bks, Periodcls, Publcts & Data Svcs	5,800
OPERATING I	FUNDS	\$452,700

^{*} Pending Renewal

827 CHIEF JUDGE PARTNER ABUSE INTERVENTION FUNDING PERIOD: 7/07-6/08

DISTRIBUTION BY APPROPRIATION CLASSIFICATION

839 CHIEF JUDGE COMMUNITY CIRCLE PROJECT FUNDING PERIOD: 4/03-3/08

ACCOUNT NUMBER AND TITLE	RECOMMENDED	ACCOUNT NUMBER AND TITLE	RECOMMENDED
260 / 520830 Professional & Mgrl Services	36,700	260 / 520830 Professional & Mgrl Services	511,000
OPERATING FUNDS	\$36,700	OPERATING FUNDS	\$511,000

^{*} Pending Renewal



OVERVIEW

DEPARTMENT MISSION

The Cook County Adult Probation Department is a leader in community corrections, working with the judiciary and the community to create a safer society. We are committed to providing the courts with quality information and to offering viable, cost-effective sentencing and pretrial options. Through a balance of enforcement and treatment strategies, we hold offenders accountable and afford them opportunities to become productive, law-abiding citizens.

GOALS AND OBJECTIVES

 To continue efforts to align department policies and practices with the evidence-based principles of community corrections.

SUMMARY OF OPERATIONS

Operating under the Office of the Chief Judge of the Circuit Court of Cook County, the Adult Probation Department (CCAPD) administers a wide range of programs covering both standard and specialized probation supervision and pretrial and pre-sentence The majority of department resources are dedicated to probation supervision - a sentencing option in which offenders are required to comply with specific conditions of supervision while residing in the Probation officers assist offenders in community. complying with their sentences through guidance, surveillance, and referrals to service providers for treatment, education, and employment services. Probation supervision provides an important means for compensating victims of crime and the community as a whole. During 2006, CCAPD collected nearly \$2.25 million in victim restitution and almost \$2.2 million in probation fees. Moreover, each year probationers complete approximately 120,000 hours in community service.

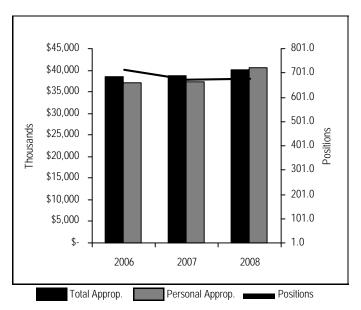
The department receives about 17,000 new probation cases each year and has an active caseload of nearly 26,000 probationers, 91% of whom have been sentenced for felony offenses. Eighty-seven percent of probationers are assigned to standard caseload supervision, while 13% are supervised in specialized programs designed for specific offender populations. Officers in specialized units have reduced caseloads and receive specific training to give them the skills and knowledge to manage the unique issues presented by these populations. Probationers in these programs are subject to increased reporting requirements and additional special court-ordered conditions. In addition

to probation supervision, CCAPD is responsible for pretrial and presentence functions. In 2006, the department supervised 8,221 defendants released on bond awaiting trial. Pretrial officers assist defendants in meeting court mandates and report to court when defendants fail to comply. The department also conducts pre-bond interviews to assist the courts in making decisions about bond and conditions of pretrial supervision.

Furthermore, the Investigations Division completes over 3,000 presentence/pretrial reports each year to assist the courts in making sentencing decisions. Established in 1911, CCAPD is the largest probation agency in Illinois and the largest probation agency in the country accredited by the American Correctional Association.

	priations (\$thous	sands)	
Fund Category	2006 Adopted	2007 Adopted	2008 Approved & Adopted
General	38,389.9	38,644.9	40,183.2
Grants *	N/A	N/A	782.5
Total	38,389.9	38,644.9	40,965.7
	Adopted	Adopted	Adopted
FTE Positions	713.0	675.1	680.0

^{*} Grants prior to FY2008 can be found in Tab Z of the corresponding fiscal year.



MAJOR ACCOMPLISHMENTS

 The department continued its participation in the National Institue of Corrections evidence-based practices initiative. Through a grant received by the Administrative Office of the Illinois Courts, the

280 ADULT PROBATION DEPARTMENT

http://www.co.cook.il.us

department was selected in FY2004 to participate in a project entitled, "Implementing Effective Correctional Management of Offenders in the Community." The project, which is being led by the National Institute of Corrections and the Crime and Justice Institute, is designed to help organizations implement practices that have been shown to reduce recidivism. Working in conjunction with an interagency policy team, the department has been adjusting policies and programming in pilot sites to better align them with evidence-based principles. Significant steps taken during FY2007 associated with this initiative included the following: providing training to staff outside of the original pilot sites regarding new assessment and case management strategies: implementing cognitive behavioral programming using the "Thinking for a Change" curriculum advocated by the National Institute of Corrections; working with the Bureau of Justice Assistance to obtain a grant for establishing a cadre of in-house trainers so that all staff members can gain the knowledge and skills necessary to move the initiative forward; and making a presentation at the New Judges' Training on evidence-based principles for community corrections.

• The department dramatically increased the amount of probation fees collected. Collections during the first eight months of FY2007 totaled over \$1.84 million, which is 40% higher than what was collected in the first eight months of FY2006. This is the largest increase since probation fees began being collected. In addition to playing a role in offender accountability, probation fees pay for vital treatment services that contribute to public safety and offender rehabilitation (e.g., sex offender treatment, substance abuse treatment, drug testing, and domestic violence counseling). Other areas funded through probation fees have included staff training, equipment, research, the lease of office space at community-based sites, and materials for probationer groups and events.

KEY BUDGET INITIATIVES

- To continue to pursue grant funding.
- To continue to increase the amount of probation fees collected.

PROGRAMS

ADULT SEX OFFENDER PROGRAM

Targets individuals who have committed felony sexual offenses against adolescents or children who at the time of the offense were residing with the offender. Long-term treatment, close collaboration with carefully selected service agencies, and rigorous court-imposed conditions are key components of ASOP.

DOMESTIC VIOLENCE INTERVENTION UNIT

Addresses the risks and issues associated with domestic violence offenders. Supervision and treatment strategies are guided by principles outlined in the Illinois Protocol for Partner Abuse Intervention Programs.

DRUG TREATMENT COURTS

Work at breaking the cycle of addiction and crime through treatment, intensive judicial supervision, an escalating system of rewards and sanctions, mandatory drug testing, and a team approach to case management among court personnel and treatment providers.

GANG INTERVENTION UNIT

Developed to provide intensive supervision as well as educational and treatment services for probationers who are gang members. Officers in the unit perform extensive fieldwork and much of the supervision strategies involve working with family members and strengthening the probationers' ties to prosocial relationships and activities.

MENTAL HEALTH UNIT

Nationally recognized as a model for the supervision of offenders with serious chronic mental illnesses and/or developmental disabilities. It is the only Medicaid certified probation-run program in the country and it receives funding through a grant from the Illinois Department of Human Services. Officers work closely with treatment providers and a contracted clinical consultant to ensure comprehensive case management. This unit also handles cases from the Mental Health Court, which targets individuals with a dual diagnosis (substance abuse and serious mental illness) who are in jail on pending charges. Similar to drug court models, this court uses a team approach to supervision and provides treatment interventions and ancillary services that are responsive to the needs of this extremely challenging population.

280 ADULT PROBATION DEPARTMENT

http://www.co.cook.il.us

INTENSIVE PROBATION SUPERVISION

Established for high-risk offenders convicted of serious felony offenses. The program balances strict surveillance with intervention strategies that are aimed at the unique risks and needs of each case.

INTENSIVE DRUG PROGRAM

Uses intensive supervision, drug testing, and referrals to drug treatment facilities to change the long-term habits of high-risk drug addicted probationers.

POWER PROGRAM (PROMOTION OF WOMEN THROUGH EDUCATION AND RESOURCES)

Designed to better address the unique issues and challenges presented by women offenders.

HOME CONFINEMENT

Enables offenders to be detained in their homes instead of jail. The program provides the court with an intermediate sanction that promotes public safety without the monetary and social costs of incarceration. Home confinement can be court-ordered as a condition of probation, pretrial supervision, court supervision, or conditional discharge. It can also be ordered as a standalone sentence. Offenders under home confinement are monitored through unscheduled face-to-face surveillance checks at their homes and through telephone contacts.

STATISTICS

CRITERIA	2006	2007	2008 E
Criminal Division - Felony Filings Only	20,500	18,820	18,820
Probationers Under Supervision (At end of period)	26,000	25,532	26,000
Home Confinement: Active Cases (At end of period)	800	1,121	1,120
Intensive Probation Supervision: Probationers Under Supervision (At end of period)	1,100	1,209	1,209
Pre-Sentence Investigations (During period)	2,950	2,891	2,892
Post-release Supervision Cases (Duringf Period)	8,324	8,396	8,400

DISTRIBUTION BY APPROPRIATION CLASSIFICATION

ACCOUNT NU	MBER AND TITLE	2007 EXPENDITURES	07 ADJUSTED APPROPRIATION	APPROVED & ADOPTED	DIFFERENCE
PERSONAL SI	FRVICES				
110 / 501010	Salaries and Wages of Regular Employees	37,829,886.50	37,857,533	39,343,000	1,485,467
120 / 501210	Overtime Compensation	9.43	9		(9)
136 / 501400	Differential Pay	28,398.92	26,907	31,700	4,793
178 / 501660	Unemployment Compensation			60,000	60,000
183 / 501770	Seminars for Professional Employees	28,012.97	29,400	10,000	(19,400)
185 / 501810	Professional and Technical Membership Fees			3,000	3,000
186 / 501860	Training Programs for Staff Personnel	35,753.62	39,200	20,000	(19,200)
189 / 501950	Allowances Per Collective Bargaining Agreement	156,895.99	172,823	192,100	19,277
190 / 501970	Transportation and Other Travel Expenses for Employees	44,228.38	44,100	25,000	(19,100)
PERSONAL SI	ERVICES TOTAL	\$38,123,185.81	\$38,169,972	\$39,684,800	1,514,828
CONTRACTUA	AL SERVICES				
214 / 520030	Armored Car Service	2,177.12	2,254	2,400	146
215 / 520050	Scavenger Services	4,824.00	5,390	5,500	110
225 / 520260	Postage	15,680.00	15,680	18,000	2,320
228 / 520280	Delivery Services	69.94	294	200	(94)
235 / 520390	Contractual Maintenance Services	3,400.00	47,040	50,000	2,960
240 / 520490	Printing and Publishing	30,997.10	29,400	25,000	(4,400)
250 / 520730	Premiums on Fidelity, Surety Bonds and Public Liability	1,711.68	2,254	2,200	(54)
260 / 520830	Professional and Managerial Services	137,786.94	161,700	117,400	(44,300)
CONTRACTUA	AL SERVICES TOTAL	\$196,646.78	\$264,012	\$220,700	(43,312)
	D MATERIALS			•	
320 / 530100	Wearing Apparel	2,218.82	35,280	7,000	(28,280)
330 / 530160	Household, Laundry, Cleaning and Personal Care Supplies	2,875.32	2,940	3,000	60
350 / 530600	Office Supplies	63,192.31	68,992	40,000	(28,992)
353 / 530640	Books, Periodicals, Publications, Archives and Data Services	6,091.67	7,840	7,000	(840)
355 / 530700	Photographic and Reproduction Supplies	19,593.60	19,600	10,000	(9,600)
SLIPPLIES AN	D MATERIALS TOTAL	\$93,971.72	\$134,652	\$67,000	(67,652)
	AND MAINTENANCE	470,777.112	4101/002	40.7000	(07,002)
402 / 540030	Water and Sewer	1,114.62	3,920		(3,920)
410 / 540050	Electricity	18,986.52	19,406	26,000	6,594
422 / 540070	Gas	28,982.59	47,040	52,000	4,960
440 / 540130	Maintenance and Repair of Office Equipment	10,646.75	15,709	21,000	5,291
444 / 540250	Maintenance and Repair of Automotive Equipment	33,716.93	63,700	45,000	(18,700)
445 / 540290	Operation of Automotive Equipment	48,704.23	54,096	45,000	(9,096)
449 / 540310	Op., Maint. and Repair of Institutional Equipment		118,090	79,500	(38,590)
450 / 540350	Maintenance and Repair of Plant Equipment	23,197.38	24,500	25,000	500
	AND MAINTENANCE TOTAL	\$165,349.02	\$346,461	\$293,500	(52,961)
RENTAL AND		\$103,347.02	\$340,401	\$273,300	(32,701)
630 / 550010		61,963.50	64,649	10,500	(54,149)
630 / 550010	Rental of Office Equipment	01,903.50	04,049		
660 / 550130	County Wide Canon Photocopier Lease Rental of Facilities	592,024.57	623,193	51,000 670,700	51,000 47,507
		-			
	LEASING TOTAL	\$653,988.07	\$687,842	\$732,200	44,358
CONTINGENC					
818 / 580033	Reimbursement to Designated Fund	(112,522.00)	(112,522)	(65,000)	47,522
819 / 580420	Appropriation Transfer for Corporate Fund/Reimbursement to Corporate Fund	(676,491.00)	(976,379)	(750,000)	226,379
CONTINGENC	Y TOTAL	(\$789,013.00)	(\$1,088,901)	(\$815,000)	273,901
OPERATING F	UNDS TOTAL	\$38,444,128.40	\$38,514,038	\$40,183,200	1,669,162
New/Rep	lacement Capital Equipment Request - 71700280*				
530 / 560510	Office Furnishings and Equipment	197,609.19	189,821		(189,821)
549 / 560610	Vehicle Purchase	225,748.00	225,748		(225,748)
	Telecommunications Equipment	831,159.98	831,160		(831,160)

DISTRIBUTION BY APPROPRIATION CLASSIFICATION

ACCOUNT NUMBER AND TITLE	2007 EXPENDITURES	07 ADJUSTED APPROPRIATION	APPROVED & ADOPTED	DIFFERENCE
579 / 560450 Computer Equipment	125,436.06	131,285		(131,285)
590 / 567020 Equipment or Improvements Not Otherwise Classified	471,765.77	471,766		(471,766)
NEW/REPLACEMENT CAPITAL EQUIPMENT REQUEST TOTAL	\$1,851,719.00	\$1,849,780		(1,849,780)

^{*} FY2007 Adjusted Appropriation and Expenditures for all capital equipment accounts represent the year-end balance and accummulated charges, respectively from current and previous fiscal years.

			2007 APPROPRIATION		APPROVED & ADOPTED	
JOB C	CODE AND TITLE	GRADE	FTE POS.	SALARIES	FTE POS.	SALARIES
01 AD	DMINISTRATION					
	ADMINISTRATIVE AND CLERICAL - 2800847					
1562	Chief Adult Probation Officer	24	1.0	\$119,969	1.0	\$126,038
0522	Assistant Director of Pretrial Services	23	1.0	\$91,023	1.0	\$95,628
1579	Assistant Chief Adult Probation Officer	23	2.0	\$177,227	2.0	\$167,237
0253	Business Manager III	22	1.0	\$83,636	1.0	\$88,411
0618	Legal Systems Analyst	22	1.0	\$83,603	1.0	\$88,411
1578	Probation Officer V	22			1.0	\$69,622
0513	Court Coordinator V	21	1.0	\$62,805	1.0	\$69,111
1563	Deputy Chief Probation Officer	21	3.0	\$226,307	2.0	\$166,122
0051	Administrative Assistant V	20	5.0	\$347,369	5.0	\$367,611
1112	Systems Analyst III	20	1.0	\$71,933	1.0	\$72,657
0050	Administrative Assistant IV	18	5.0	\$298,861	5.0	\$315,435
0508	Court Coordinator II	17	1.0	\$56,131	1.0	\$58,971
0048	Administrative Assistant III	16	6.0	\$307,250	7.0	\$375,114
0047	Administrative Assistant II	14	6.0	\$271,664	6.0	\$287,791
0230	Cashier Division Supervisor I	14	1.0	\$40,762	1.0	\$43,337
0269	Statistician II	14	1.0	\$45,342	1.0	\$48,117
0936	Stenographer V	13	1.0	\$35,149		\$33,521
0046	Administrative Assistant I	12	8.0	\$307,019	8.0	\$330,572
0228	Cashier III	12	1.0	\$39,025	1.0	\$41,707
0907	Clerk V	11	2.0	\$73,751	2.0	\$78,265
0935	Stenographer IV	11	1.0	\$34,612	1.0	\$38,352
1564	Supervisor (Adult Probation)	PS3	1.0	\$68,048	1.0	\$71,145
U3 VD	DULT PROBATION SECTION		50.0	\$2,841,486	50.0	\$3,033,175
	DIVISION 1 - SKOKIE - 2800848					
1563	Deputy Chief Probation Officer	21	1.0	\$76,728	1.0	\$80,611
0046	Administrative Assistant I	12	2.0	\$70,720	2.0	\$85,375
0907	Clerk V	11	1.0	\$36,706	1.0	\$39,305
0934	Stenographer III	09	2.8	\$89,643	3.0	\$102,340
0524	Supervisor Pretrial Services	PS3	3.0	\$209,614	3.0	\$219,155
0526	Pretrial Officer I	PS1	1.0	\$52,443	1.0	\$56,761
1561	Adult Probation officer	PS1	1.0	\$56,147	1.0	\$59,093
0672	Pretrial Officer I - PSB	PSB	9.0	\$524,354	9.0	\$566,687
0673	Pretrial Officer II - PSB	PSB	3.0	\$177,483	3.0	\$186,485
1567	Adult Probation Officer - PSB	PSB	21.0	\$1,265,349	25.0	\$1,558,185
1564	Supervisor (Adult Probation)	PS3	2.0	\$138,831	2.0	\$145,150
			46.8	\$2,706,992	51.0	\$3,099,147
02	DIVISION 2 - MAYWOOD - GRAND & CENTRAL - DOMESTIC VIOLENCE - 555 W. HA	RRISON - 2800849				
1563	Deputy Chief Probation Officer	21	1.0	\$82,262	1.0	\$83,061
0046	Administrative Assistant I	12	2.0	\$80,206	2.0	\$85,111
0907	Clerk V	11	1.0	\$34,679		\$30,386
0935	Stenographer IV	11	1.0	\$36,441	1.0	\$38,953
0906	Clerk IV	09	1.0	\$33,345	1.0	\$35,385
0934	Stenographer III	09	2.0	\$63,945	2.0	\$68,058
0524	Supervisor Pretrial Services	PS3	2.0	\$128,396	2.0	\$135,387
1561	Adult Probation officer	PS1	7.0	\$353,312	5.0	\$270,823
1571	Adult Probation Officer - PSC	PSC			1.0	\$66,269
0672	Pretrial Officer I - PSB	PSB	7.5	\$445,937	8.0	\$476,083
0673	Pretrial Officer II - PSB	PSB	1.0	\$60,926	1.0	\$63,696

				2007 OPRIATION		PROVED DOPTED
JOB (CODE AND TITLE	GRADE	FTE POS.	SALARIES	FTE POS.	SALARIES
1567	Adult Probation Officer - PSB	PSB	21.0	\$1,249,283	23.0	\$1,460,621
1564	Supervisor (Adult Probation)	PS3	3.0	\$207,523	3.0	\$217,559
			49.5	\$2,776,255	50.0	\$3,031,392
03	DIVISION 3 - BRIDGEVIEW - 103RD STREET - OLIVE HARVEY COLLEGE - 2800850					
1563	Deputy Chief Probation Officer	21	1.0	\$79,061	1.0	\$62,213
0046	Administrative Assistant I	12	2.0	\$80,664	2.0	\$86,808
0907	Clerk V	11	2.0	\$73,147	2.0	\$78,265
0935	Stenographer IV	11	3.0	\$112,023	3.0	\$119,143
0906	Clerk IV	09	1.6	\$55,475	3.0	\$94,676
0524	Supervisor Pretrial Services	PS3	1.0	\$70,783	1.0	\$74,005
1561	Adult Probation officer	PS1	1.0	\$60,926	1.0	\$63,696
1571	Adult Probation Officer - PSC	PSC			1.0	\$66,269
0672	Pretrial Officer I - PSB	PSB	8.0	\$483,432	8.0	\$505,908
0673	Pretrial Officer II - PSB	PSB	2.0	\$121,852	2.0	\$127,392
1567	Adult Probation Officer - PSB	PSB	29.0	\$1,784,484	28.0	\$1,854,555
1564	Supervisor (Adult Probation)	PS3	3.0	\$208,113	3.0	\$219,155
			53.6	\$3,129,960	55.0	\$3,352,085
04	DIVISION 4 - MARKHAM - 2800851					
0523	Chief Supervisor Pretrial Services	21	1.0	\$79,061	1.0	\$62,213
0046	Administrative Assistant I	12	1.0	\$39,304	1.0	\$41,707
0228	Cashier III	12	1.0	\$37,045	1.0	\$40,519
0907	Clerk V	11	2.0	\$73,580	2.0	\$78,624
0906	Clerk IV	09	4.0	\$129,327	4.0	\$130,061
0934	Stenographer III	09	1.0	\$33,345	1.0	\$35,385
0524	Supervisor Pretrial Services	PS3	2.0	\$138,831	2.0	\$145,150
0672	Pretrial Officer I - PSB	PSB	7.0	\$422,561	7.0	\$444,042
0673	Pretrial Officer II - PSB	PSB	2.0	\$121,852	2.0	\$127,392
1567	Adult Probation Officer - PSB	PSB	28.5	\$1,754,295	29.0	\$1,848,394
1564	Supervisor (Adult Probation)	PS3	2.0	\$138,831	3.0	\$197,560
			51.5	\$2,968,032	53.0	\$3,151,047
05	DIVISION 5 - WALNUT - IPS - IDP - 2800852					
0046	Administrative Assistant I	12	1.0	\$40,902		
0524	Supervisor Pretrial Services	PS3	1.0	\$66,521		
0525	Pretrial Officer II	PS2	2.0	\$99,208		
1561	Adult Probation officer	PS1	2.0	\$98,293		
1571	Adult Probation Officer - PSC	PSC	47.0	\$2,957,346		
1567	Adult Probation Officer - PSB	PSB	1.0	\$60,926		
1565	Adult Probation Officer (Intensive Supervision)	PS2	1.0	\$50,168		
1564	Supervisor (Adult Probation)	PS3	4.0	\$272,192		
			59.0	\$3,645,556		
03 PF	RE-TRIAL SERVICES					
01	DIVISION 6 - ROLLING MEADOWS - 2800853					
0936	Stenographer V	13	1.0	\$42,636	1.0	\$45,245
0907	Clerk V	11	1.0	\$36,441	1.0	\$38,953
0935	Stenographer IV	11	1.0	\$36,920	1.0	\$39,312
0906	Clerk IV	09	2.0	\$64,458	2.0	\$68,401
1561	Adult Probation officer	PS1	6.0	\$280,349	2.0	\$99,456
0673	Pretrial Officer II - PSB	PSB	4.0	\$241,952	3.0	\$252,954
1567	Adult Probation Officer - PSB	PSB	12.5	\$762,106	14.0	\$888,627
1564	Supervisor (Adult Probation)	PS3	2.0	\$141,566	1.0	\$126,415

JOB (CODE AND TITLE					OOPTED
	OODE AND THEE	GRADE	FTE POS.	SALARIES	FTE POS.	SALARIES
			29.5	\$1,606,428	25.0	\$1,559,363
02	DIVISION 7 - WALNUT PLACE - HARRISON & KEDZIE - NORTHWEST SETTLE	MENT - BELMONT & WESTERN - 2800854				
1563	Deputy Chief Probation Officer	21	1.0	\$76,051	1.0	\$80,611
0046	Administrative Assistant I	12	3.0	\$118,694	3.0	\$125,953
0935	Stenographer IV	11	3.0	\$107,131	5.0	\$183,985
0906	Clerk IV	09	1.0	\$32,068		
0934	Stenographer III	09	7.0	\$222,629	7.0	\$229,284
0526	Pretrial Officer I	PS1	2.0	\$98,276		
1561	Adult Probation officer	PS1	5.0	\$241,838	7.0	\$353,298
0672	Pretrial Officer I - PSB	PSB	5.0	\$297,817	7.0	\$432,769
0673	Pretrial Officer II - PSB	PSB	7.0	\$415,378	7.0	\$420,576
1567	Adult Probation Officer - PSB	PSB	20.0	\$1,210,133	25.0	\$1,537,410
1565	Adult Probation Officer (Intensive Supervision)	PS2	1.0	\$47,913	2.0	\$98,423
1564	Supervisor (Adult Probation)	PS3	5.0	\$325,533	6.0	\$416,211
			60.0	\$3,193,461	70.0	\$3,878,520
04	DIVISION 9 - WALNUT PLACE - HOME CONFINEMENT - GANG UNIT - IDP - 280					
1563	Deputy Chief Probation Officer	21	1.0	\$76,321	1.0	\$80,611
0046	Administrative Assistant I	12	1.0	\$39,671	2.0	\$85,527
0524	Supervisor Pretrial Services	PS3			1.0	\$69,549
1561	Adult Probation officer	PS1	2.0	\$93,199	2.0	\$101,102
1571	Adult Probation Officer - PSC	PSC	17.0	\$1,070,553	65.0	\$4,275,333
1567	Adult Probation Officer - PSB	PSB			1.0	\$63,696
1565	Adult Probation Officer (Intensive Supervision)	PS2	8.0	\$357,016	6.0	\$296,173
1564	Supervisor (Adult Probation)	PS3	4.0	\$276,135	6.0	\$532,954
			33.0	\$1,912,895	84.0	\$5,504,945
05	DIVISION 10 - 26TH STREET - COURT LIAISON - COMMUNITY SERVICE - RES	OURCES - 2800857				
1563	Deputy Chief Probation Officer	21	1.0	\$79,061	1.0	\$83,061
0046	Administrative Assistant I	12	2.0	\$80,597	2.0	\$85,527
0907	Clerk V	11	3.0	\$109,185	3.0	\$117,676
0935	Stenographer IV	11	2.0	\$73,626	2.0	\$78,617
0524	Supervisor Pretrial Services	PS3			1.0	\$69,549
1561	Adult Probation officer	PS1	3.0	\$142,732	5.0	\$256,383
0672	Pretrial Officer I - PSB	PSB	3.0	\$172,188	3.0	\$181,882
1567	Adult Probation Officer - PSB	PSB	38.7	\$2,334,899	40.0	\$2,605,610
1564	Supervisor (Adult Probation)	PS3	5.0	\$345,479	5.0	\$364,305
			57.7	\$3,337,767	62.0	\$3,842,610
06	DIVISION 11-26TH STREET-PSI-B OF I-CASELOAD-RECORD RM-RECEPTION-	3510 S. MICHIGAN - 2800858				
0046	Administrative Assistant I	12	2.0	\$80,597	2.0	\$117,863
0907	Clerk V	11	1.0	\$36,907	1.0	\$38,953
0935	Stenographer IV	11	3.0	\$108,810	2.0	\$78,273
0906	Clerk IV	09			2.0	\$60,647
0934	Stenographer III	09	7.0	\$227,465	7.0	\$241,944
0524	Supervisor Pretrial Services	PS3	2.0	\$134,569	1.0	\$71,145
1561	Adult Probation officer	PS1	2.5	\$115,141	2.0	\$107,329
0672	Pretrial Officer I - PSB	PSB	1.5	\$84,783	10.0	\$607,094
0673	Pretrial Officer II - PSB	PSB	2.5	\$149,687	3.0	\$187,428
1567	Adult Probation Officer - PSB	PSB	17.5	\$1,038,997	16.0	\$1,000,106
15/4	Supervisor (Adult Probation)	PS3	1.0	\$70,783	2.0	\$145,150
1564						

			2007 APPROPRIATION		APPROVED & ADOPTED	
JOB C	CODE AND TITLE	GRADE	FTE POS.	SALARIES	FTE POS.	SALARIES
07	DIVISION 12 - 26TH STREET CASELOAD - MENTAL HEALTH - 2800859					
1563	Deputy Chief Probation Officer	21	1.0	\$79,061	1.0	\$83,061
0046	Administrative Assistant I	12	2.0	\$78,999	3.0	\$127,234
0907	Clerk V	11	1.0	\$34,250	4.0	\$154,812
0935	Stenographer IV	11		77.,=	2.0	\$77,956
0934	Stenographer III	09	1.0	\$31,182	1.0	\$33,089
0526	Pretrial Officer I	PS1		ψ01/10 <u>2</u>	1.0	\$55,955
0525	Pretrial Officer II	PS2	2.0	\$101,808	5.0	\$263,271
1561	Adult Probation officer	PS1	11.0	\$525,785	10.0	\$546,553
0672	Pretrial Officer I - PSB	PSB	3.0	\$176,809	6.0	\$371,140
0673	Pretrial Officer II - PSB	PSB	1.0	\$55,322	1.0	\$59,093
1567	Adult Probation Officer - PSB	PSB	12.0	\$710,397	28.0	\$1,776,946
1565	Adult Probation Officer (Intensive Supervision)	PS2	12.0	ψ	1.0	\$52,174
1564	Supervisor (Adult Probation)	PS3	5.0	\$339,921	5.0	\$355,393
1001	Supervisor (Mark Hobation)	1 33	39.0	\$2,133,534	68.0	\$3,956,677
08	DIVISION 13 - 26TH STREET CASELOAD - FEMALE OFFENDER - 111TH STREET -	51ST STREET - 2800860	37.0	φ2,133,334	00.0	\$3,750,0 <i>11</i>
1563	Deputy Chief Probation Officer	21	1.0	\$79,061	1.0	\$83,061
0046	Administrative Assistant I	12	2.0	\$78,621	2.0	\$84,451
0907	Clerk V	11	2.0	ψ. ο ο <u>Ε</u> .	1.0	\$38,953
0935	Stenographer IV	11			1.0	\$39,182
0906	Clerk IV	09	1.0	\$31,231	1.0	\$34,037
0934	Stenographer III	09	1.0	\$32,390	1.0	\$34,372
0524	Supervisor Pretrial Services	PS3	1.0	\$68,048	1.0	\$71,145
1568	Adult Probation Officer (Intensive Supervision - PSB)	PSB	1.0	ψου,υ το	1.0	\$66,269
0526	Pretrial Officer I	PS1	2.0	\$105,660	1.0	\$61,699
1561	Adult Probation officer	PS1	5.0	\$231,094	4.0	\$246,297
1571	Adult Probation Officer - PSC	PSC	0.0	Ψ231,071	3.0	\$197,883
0672	Pretrial Officer I - PSB	PSB	3.0	\$172,218	6.0	\$356,314
0673	Pretrial Officer II - PSB	PSB	2.0	\$116,557	3.0	\$180,424
1567	Adult Probation Officer - PSB	PSB	22.0	\$1,291,615	24.0	\$1,476,077
1565	Adult Probation Officer (Intensive Supervision)	PS2	22.0	Ψ1,271,013	1.0	\$45,569
1564	Supervisor (Adult Probation)	PS3	4.0	\$273,400	5.0	\$43,30
1001	Supervisor (Mark Probation)	1 33	44.0	\$2,479,895	56.0	\$3,349,531
09	DIVISION 14 - 26TH STREET CASELOAD - SEX OFFENDER - COMPACT - DRUG C	OURT - PRETRIAL - 2800861	44.0	\$2,417,093	30.0	\$3,34 7 ,331
0048	Administrative Assistant III	16	1.0	\$49,072		
0046	Administrative Assistant I	12	2.0	\$80,597		
0907	Clerk V	11	4.0	\$145,956	2.0	\$60,388
0935	Stenographer IV	11	3.0	\$143,430	2.0	\$00,300
0906	Clerk IV	09	1.5	\$44,770		
1568	Adult Probation Officer (Intensive Supervision - PSB)	PSB	1.0	\$63,384		
		PS1			2.0	00.000
0526	Pretrial Officer I		2.0	\$101,897 \$224,700	2.0	\$84,894
1561	Adult Probation officer Adult Probation Officer - PSC	PS1 PSC	7.0	\$336,700 \$189,273		
1571			3.0			
0672	Pretrial Officer I - PSB	PSB	12.0	\$715,727		
0673	Pretrial Officer II - PSB	PSB	1.0	\$53,833		
1567	Adult Probation Officer - PSB	PSB	18.0	\$1,063,398		
1565	Adult Probation Officer (Intensive Supervision)	PS2	1.0	\$64,961	4.0	ΦE0 410
1564	Supervisor (Adult Probation)	PS3	5.0	\$342,799	1.0	\$52,410
			61.5	\$3,360,057	5.0	\$197,692

			2007 DPRIATION		PROVED DOPTED
JOB CODE AND TITLE	GRADE	FTE POS.	SALARIES	FTE POS.	SALARIES
TOTAL BUDGETED SALARIES AND POSITIONS		675.1	\$38,140,057	677.0	\$40,612,200
TURNOVER ADJUSTMENT			(\$187,269)		(\$1,269,200)
OPERATING FUNDS TOTAL		675.1	\$37,952,788	677.0	\$39,343,000

PERSONAL SERVICES - SUMMARY OF POSITIONS BY GRADE

		2007 Appropriation		
GRADE	FTE POS.	SALARIES	FTE POS.	SALARIES
PSC	67.0	\$4,217,172	70.0	\$4,605,754
PSB	326.7	\$19,599,934	343.0	\$21,683,855
PS3	58.0	\$3,965,916	55.0	\$4,032,290
PS2	15.0	\$721,074	15.0	\$755,610
PS1	59.5	\$2,893,792	44.0	\$2,363,339
24	1.0	\$119,969	1.0	\$126,038
23	3.0	\$268,250	3.0	\$262,865
22	2.0	\$167,239	3.0	\$246,444
21	13.0	\$995,779	12.0	\$933,736
20	6.0	\$419,302	6.0	\$440,268
18	5.0	\$298,861	5.0	\$315,435
17	1.0	\$56,131	1.0	\$58,971
16	7.0	\$356,322	7.0	\$375,114
14	8.0	\$357,768	8.0	\$379,245
13	2.0	\$77,785	1.0	\$78,766
12	32.0	\$1,261,635	31.0	\$1,338,354
11	35.0	\$1,271,855	37.0	\$1,448,353
09	33.9	\$1,091,273	35.0	\$1,167,679
TOTAL BUDGETED SALARIES AND POSITIONS	675.1	\$38,140,057	677.0	\$40,612,200
TURNOVER ADJUSTMENT		(187,269)		(1,269,200)
OPERATING FUNDS TOTAL	675.1	\$37,952,788	677.0	\$39,343,000

Grant Summary

GRAN	T NUMBER AND TITLE	PERIOD	POSITIONS	SALARIES	RECOMMENDED
AD	ULT PROBATION DEPARTMENT				
683	ADULT PROBATION MENTAL HEALTH	7/07-6/08	3.0	177,242	235,200
823	ADULT PROBATION AP SERVICES FEMALE OFFENDERS	10/05-9/08			547,300
ADUL [*]	F PROBATION DEPARTMENT TOTAL		3.0	\$177,242	\$782,500

ADULT PROBATION DEPARTMENT GRANT FUNDS

683 ADULT PROBATION MENTAL HEALTH FUNDING PERIOD: 7/07-6/08

PERSONAL SERVICES - SUMMARY BY GRADE

RECOMMENDED

GRADE	FTE POSITIONS	SALARIES
PSB	3.0	177,242
	3.0	\$177,242
TURNOVER ADJUSTMENT		
OPERATING FUNDS TOTAL	3.0	\$177,242

PERSONAL SERVICES - SUMMARY OF POSITIONS

RECOMMENDED

JOB C	ODE AND TITLE	GRADE	FTE POSITIONS	SALARIES
1567	Adult Probation Officer - PSB	PSB	1.0	56,283
1568	Adult Probation Officer (Intensive Supervision - PSB)	PSB	2.0	120,959
			3.0	\$177,242
TURNO	OVER ADJUSTMENT			
OPER#	ATING FUNDS TOTAL		3.0	\$177,242

DISTRIBUTION BY APPROPRIATION CLASSIFICATION

ACCOUNT NUMBER AND TITLE		RECOMMENDED
110 / 501010	Sal & Wgs Of Reg Employees	177,300
170 / 501510	Mandatory Medicare Cost	2,600
172 / 501540	Worker's Compensation	2,700
174 / 501570	Pension	15,100
175 / 501590	Group Life Insurance	700
176 / 501610	Group Health Insurance	31,700
177 / 501640	Group Dental Insurance	900
178 / 501660	Unemployment Compensation	2,700
179 / 501690	Vision Care	400
237 / 520470	Svcs For Minors or Indigent	1,100
OPERATING I	FUNDS	\$235,200

823 ADULT PROBATION AP SERVICES FEMALE OFFENDERS FUNDING PERIOD: 10/05-9/08

ACCOUNT NU	ACCOUNT NUMBER AND TITLE REG	
186 / 501860	Training Programs for Staff Persnl	2,400
260 / 520830	Professional & Mgrl Services	543,700
353 / 530640	Bks, Periodcls, Publcts & Data Svcs	1,200
OPERATING FUNDS		\$547,300

^{*} Pending Renewal



OVERVIEW

DEPARTMENT MISSION

To support the judiciary in its efforts to protect the rights and liberties of citizens and uphold the law through peaceful resolution of disputes by fair and impartial judgments.

GOALS AND OBJECTIVES

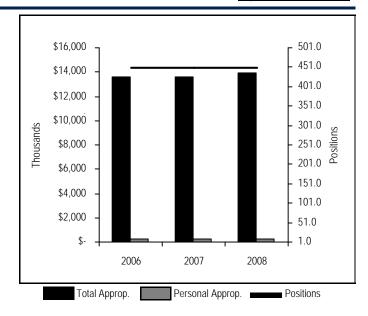
 Reduce the costs of legal defense for the indigent at Juvenile Court through transition to a conflicts unit.

SUMMARY OF OPERATIONS

The State of Illinois is divided into 22 judicial circuits. Each circuit is a unified court system in which all trial courts are consolidated under a chief judge. The chief judge has centralized administrative authority to coordinate and supervise the functions of the court. The Circuit Court of Cook County is not only the largest of the 22 circuits in Illinois, it is also one of the largest unified court systems in the world. It was created by a 1964 amendment to the Illinois Constitution which reorganized the courts of our state. The amendment effectively merged the often confusing and overlapping jurisdictions of Cook County's 161 courts into one uniform and cohesive court of general jurisdiction. Today, Chief Judge Timothy C. Evans and more than 400 judges serve the 5.1 million residents of Cook County within the City of Chicago and its 128 More than 1.8 million cases are surrounding suburbs. filed every year. To accommodate its vast caseload, the Circuit Court of Cook County is organized into three functional departments: County, Municipal and Juvenile Justice and Child Protection. Department 300 is an administrative department created to compile certain direct court support costs, including for example, wage stipends for judges, operations of the Richard J. Daley Center, court reporter transcripts, and fees of courtappointed counsel. Other court support costs, including court staffing, are recorded in the budget for the Office of the Chief Judge (310).

	Appropriations (\$thousands)					
Fund Category	2006 Adopted	2007 Adopted	2008 Approved & Adopted			
General	13,623.6	13,576.3	13,930.2			
Total	13,623.6	13,576.3	13,930.2			
	Adopted	Adopted	Adopted			
FTE Positions	450.0	450.0	450.0			

 $^{^\}star$ Grants prior to FY2008 can be found in Tab Z of the corresponding fiscal year.



MAJOR ACCOMPLISHMENTS

• Enhancing court productivity has been at the heart of the court's efforts, particularly over the past decade that are evident in the sweeping reforms of the structure of the courts to expedite case processing, reduce backlogs in pending cases, reduce detention populations, and implement award-winning treatment and support programs for litigants, offenders, victims, and courthouse visitors. The results of these efforts have been superlative. Excluding the traffic section, pending cases in the Circuit Court of Cook County have declined overall by more than 53 percent from 1998 to 2006.

KEY BUDGET INITIATIVES

- Fees of Counsel In 2008, the court will be working with the Office of the Public Defender to establish a conflicts unit at Juvenile Court to reduce the costs of counsel appointed by the court.
- Advocacy Office for the Elderly In 2008, the court will begin planning for a comprehensive program to assist the elderly in court. The centerpiece of the program will be an advocacy office in the Richard J. Daley Center dedicated to bring information and services to senior citizens who come to court. Advice desk and other individualized legal assistance will be provided from a single location. This office will be staffed with experts, not only familiar with the law and the court, but also on Cook County health and other advocacy services. For 2008, project costs would include only that required to retain a senior director. Associated costs are estimated to be \$120,000 for 2008,

300 JUDICIARY

http://www.co.cook.il.us

\$650,000 for 2009, and \$1 million for 2010 as full implementation is completed.

PROGRAMS

PRO-SE ADVICE DESK IN HOUSING COURT

The court operates an advice desk, in partnership with a local law school to assist pro-se litigants in the Forcible Entry and Detainer Courts.

COURT INTERPRETERS

Pursuant to state statutes, the court appoints foreign language and sign language interpreters for defendants in felony and misdemeanor proceedings. The office has full-time staff interpreters and a roster of interpreters paid on a per session (per diem) basis. The office also maintains a contract with an outside agency for exotic languages. Courtroom interpreter services are mandated by 725 ILCS 140/0.01 et seq. (Criminal Proceeding Interpreter Act), 735 ILCS 5/8-1402 (Interpreters for Deaf) and 42 U.S.C. Sec. 12101, et seq. (The Americans with Disabilities Act).

DISPUTE RESOLUTION

The Clerk of the Circuit Court collects \$1 for each civil case filing in the Circuit Court of Cook County. Funds up to \$200,000 must be disbursed to dispute resolution centers that qualify under the Act and Circuit Court of Cook County General Order 19. Funds collected in excess of \$200,000 shall be paid for the administration of justice. State Statutes — Not-For-Profit Dispute Resolution Act, 710 ILCS 20/1.

LEGAL DEFENSE FOR THE INDIGENT

The county retains counsel and experts by court order for the indigent, retained when Public Defenders are not available. Approximately 75 percent of related costs originate in the Child Protection Division for representation of minors, as Guardian Ad Litems (GALS) or for representation of parents or guardians appointed by the court. Costs are high relative to the Criminal Division, because of the high number of conflict cases in the division, where multiple attorneys are appointed for different family members or guardians. Also, unlike the Criminal Division, the Public Defender's Office does not have a Multiple Defender's Unit (MDD or MUD unit), which provides representation in cases of conflict. Most Criminal Division costs represent defense of those accused under the Sexually Violent Persons Commitment Act or for other reasons where the Public Defender's Office does not have the requisite experience or skill sets. Costs arising in the Criminal Division exclude those associated with capital cases, which for the last few years have been paid through the Capital Litigation Trust Fund maintained by the County Treasurer's Office, for funds provided by the state. State Statutes - Criminal code, 725 ILCS 5/113-3.

PERFORMANCE MEASURES AVAILABLE AT http://www.cookcountygov.com/taxonomy/Budget/Reports/cc_FY 2008-Q1_Performance_Report.pdf

DISTRIBUTION BY APPROPRIATION CLASSIFICATION

Department 300 Judiciary

ACCOUNT NUMBER AND TITLE	2007 EXPENDITURES	07 ADJUSTED APPROPRIATION	APPROVED & ADOPTED	DIFFERENCE
PERSONAL SERVICES				
110 / 501010 Salaries and Wages of Regular Employees	206,451.63	219,398	225,000	5,602
120 / 501210 Overtime Compensation	737.72	738		(738)
185 / 501810 Professional and Technical Membership Fees	5,680.00	6,963	7,100	137
186 / 501860 Training Programs for Staff Personnel	40,256.84	44,200	82,000	37,800
190 / 501970 Transportation and Other Travel Expenses for Employees	33,838.35	43,400	65,000	21,600
PERSONAL SERVICES TOTAL	\$286,964.54	\$314,699	\$379,100	64,401
CONTRACTUAL SERVICES				
225 / 520260 Postage	48,794.08	49,000	52,500	3,500
228 / 520280 Delivery Services	445.92	735	800	65
240 / 520490 Printing and Publishing	27,619.92	25,676	29,500	3,824
260 / 520830 Professional and Managerial Services	463,151.20	453,650	419,900	(33,750)
268 / 521030 Court Reporting, Stenographic, Transcribing, or Interpreter Services	154,860.45	176,400	180,000	3,600
278 / 521200 Laboratory Related Services	10,253.86	19,600	19,600	
CONTRACTUAL SERVICES TOTAL	\$705,125.43	\$725,061	\$702,300	(22,761)
SUPPLIES AND MATERIALS				
350 / 530600 Office Supplies	159,414.75	179,254	117,700	(61,554)
353 / 530640 Books, Periodicals, Publications, Archives and Data Services	404,982.84	397,249	346,500	(50,749)
353 / 530675 County Wide Lexis-Nexis Contract			65,000	65,000
355 / 530700 Photographic and Reproduction Supplies	793.86	980	9,000	8,020
SUPPLIES AND MATERIALS TOTAL	\$565,191.45	\$577,483	\$538,200	(39,283)
OPERATION AND MAINTENANCE				
429 / 540090 Utilities	3,103.35	8,526	8,600	74
440 / 540130 Maintenance and Repair of Office Equipment	7,939.66	7,350	6,000	(1,350)
461 / 540370 Maintenance of Facilities		392	400	8
470 / 540390 Operating Costs for the Richard J. Daley Center	7,411,242.00	7,263,017	7,690,800	427,783
OPERATION AND MAINTENANCE TOTAL	\$7,422,285.01	\$7,279,285	\$7,705,800	426,515
RENTAL AND LEASING				
630 / 550010 Rental of Office Equipment	5,640.71	7,546	5,200	(2,346)
660 / 550130 Rental of Facilities	122,419.00	133,790	124,600	(9,190)
RENTAL AND LEASING TOTAL	\$128,059.71	\$141,336	\$129,800	(11,536)
CONTINGENCY				
827 / 580452 Reserve for Flexible Spending Account Program	448,123.27	387,100	400,000	12,900
829 / 580040 Contingency Expenses - Fees of Counsel and Expert Witnesses For Indigent	4,026,471.20	3,748,685	3,925,000	176,315
830 / 580060 Fees, Costs and Expenses by Order of Appellate Court	78,093.66	151,900	150,000	(1,900)
CONTINGENCY TOTAL	\$4,552,688.13	\$4,287,685	\$4,475,000	187,315
OPERATING FUNDS TOTAL	\$13,660,314.27	\$13,325,549	\$13,930,200	604,651

Department 300 Judiciary

		2007 Appropriation		APPROVED & ADOPTED	
JOB CODE AND TITLE	GRADE	FTE POS.	SALARIES	FTE POS.	SALARIES
01 JUDICIARY					
01 FULL CIRCUIT JUDGESHIPS - 3000846					
0011 Judge of The Circuit Court	SJU	263.0	\$131,500	253.0	\$126,500
0001 Associate Judge of The Circuit Court	SJU	187.0	\$93,500	2.0	\$1,000
		450.0	\$225,000	255.0	\$127,500
02 ASSOCIATE JUDGESHIPS - 3000102					
0001 Associate Judge of The Circuit Court	SJU			195.0	\$97,500
				195.0	\$97,500
TOTAL BUDGETED SALARIES AND POSITIONS		450.0	\$225,000	450.0	\$225,000
TURNOVER ADJUSTMENT			(\$1,125)		
OPERATING FUNDS TOTAL		450.0	\$223,875	450.0	\$225,000

PERSONAL SERVICES - SUMMARY OF POSITIONS BY GRADE

Department 300 Judiciary

	2007 APPROPRIATION		APPROVED & ADOPTED	
GRADE	FTE POS.	SALARIES	FTE POS.	SALARIES
SJU	450.0	\$225,000	450.0	\$225,000
TOTAL BUDGETED SALARIES AND POSITIONS	450.0	\$225,000	450.0	\$225,000
TURNOVER ADJUSTMENT		(1,125)		
OPERATING FUNDS TOTAL	450.0	\$223,875	450.0	\$225,000



305 PUBLIC GUARDIAN

http://www.co.cook.il.us

OVERVIEW

DEPARTMENT MISSION

To supply our clients with competent, diligent, and professional, assistance during our relentless quest to help improve the quality and dignity lives.

GOALS AND OBJECTIVES

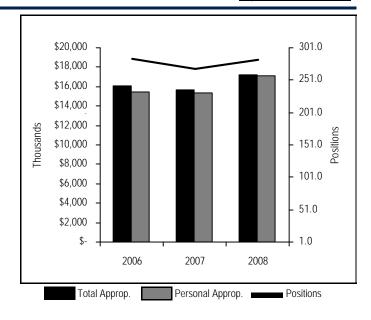
- Provide an effective and efficient service to our juvenile clients with a manageable caseload.
- Maintain 1/3 of our disabled adult wards in their homes.

SUMMARY OF OPERATIONS

The Office of the Cook County Public Guardian is the only law office of its kind in the nation that represents abused and neglected children and the elderly. The Public Guardian's Disabled Adults Division acts as the guardian for over 800 elderly disabled adult wards, more than 33% of whom are able to remain in their homes because of our care. The Juvenile Division acts as the lawyer/guardian ad litem for approximately 10,000 abused and neglected children. The Domestic Relations Division represents 700 children involved in hotly contested divorce cases. In fiscal year 2006, the office generated \$1.8 million dollars in revenues

	Appropriations (\$thousands)					
Fund Category	2006 Adopted	2007 Adopted	2008 Approved & Adopted			
General	16,128.2 15,626.8		17,233.3			
Grants *	N/A	N/A	32.5			
Total	16,128.2	15,626.8	17,265.8			
	Adopted	Adopted	Adopted			
FTE Positions	283.7	268.9	283.0			

 $^{^\}star$ Grants prior to FY2008 can be found in Tab Z of the corresponding fiscal year.



MAJOR ACCOMPLISHMENTS

- In addition, there have been numerous precedent opinions regarding termination of parental rights cases that have clarified the grounds for parental unfitness.
- In 2006 the U.S. Supreme Court reversed and remanded an Illinois Supreme Court decision because proper notice had not been given when our disabled ward's home was sold for delinquent taxes. That case is again pending before the U.S. Supreme Court on a writ of certiorari. In 2006, the Illinois Appellate Court granted a stay of a trial court judge=s order to dismiss a case involving a two year old child who was born drug exposed and was living in the home with his mother when she had a second drug exposed child. The underlying case is pending before the Illinois Appellate Court. In 2007, we argued for and the Appellate Court affirmed the trial court's decision finding that two boys ages 13 and 1 2 lived in an injurious environment where both boys and their mother had been repeatedly hit by the mother's boyfriend and the mother failed to participate in services to keep the boys safe.
- Examples of our cases include:
- Since November 2004, the Public Guardian's Appeals
 Division has litigated over 300 cases in the Illinois
 Appellate and Supreme Courts on behalf of abused
 and neglected children and disabled adults. These
 cases have resulted in precedent opinions which have
 expanded and clarified the rights of children and the
 disabled. The 2004 Illinois Supreme Court rules have
 significantly shortened the time for an appeal in cases

involving children. These rules have resulted in swifter decisions that have greatly benefited child clients.

 Recognized both locally and nationally as one of the premier law offices that represents children and the elderly.

KEY BUDGET INITIATIVES

- Identify additional revenue for the professional services we provide for wards
- Reduce operation cost through staff cross training.
- · Efficient utilization of our reduced staff.
- Increase efficiency through computer technology

PROGRAMS

OFFICE OF THE PUBLIC GUARDIAN TEEN SCHOLAR PROGRAM

Description: For the past seven years, the office had a six-week summer program for 15 of our high school age clients. This program included college planning, the Kaplan Course for ACT Preparation, professionals from various careers speak and other activities to help develop their professional and educational skills. This program was funded by our part-time budget through Cook County. Last year, when those funds were not available, we secured a grant for the program. For summer 2008, the office is exploring donations and grants.

STATISTICS

CRITERIA	2006	2007	2008 E
Appointments as Guardian for Disabled Adults, Estates (Annual to 1995, Monthly since 1996).	790	800	850
Appointments as Guardian Ad Litem, Divorce cases	710	700	720
Abused and Neglected Children Represented Juvenile	11,000	11,000	10,500

DISTRIBUTION BY APPROPRIATION CLASSIFICATION

ACCOUNT NU	JMBER AND TITLE	2007 EXPENDITURES	07 ADJUSTED APPROPRIATION	APPROVED & ADOPTED	DIFFERENCE
PERSONAL S	ERVICES				
110 / 501010	Salaries and Wages of Regular Employees	15,275,863.72	15,275,864	16,730,800	1,454,936
120 / 501210	Overtime Compensation	25,988.86	25,989	2,500	(23,489)
129 / 501300	Salaries and Wages of Seasonal Work Employees	7,250.52			
186 / 501860	Training Programs for Staff Personnel	24,697.77	29,400	10,000	(19,400)
189 / 501950	Allowances Per Collective Bargaining Agreement		8,232	8,400	168
190 / 501970	Transportation and Other Travel Expenses for Employees	277,018.88	220,500	175,000	(45,500)
PERSONAL S	ERVICES TOTAL	\$15,610,819.75	\$15,559,985	\$16,926,700	1,366,715
CONTRACTU	AL SERVICES				
214 / 520030	Armored Car Service	36.00	245	500	255
225 / 520260	Postage	45,405.44	46,060	33,000	(13,060)
228 / 520280	Delivery Services	444.30	6,370	6,500	130
237 / 520470	Services for Minors or the Indigent	42,749.99	24,500	24,500	
240 / 520490	Printing and Publishing	13,438.77	8,820	9,000	180
245 / 520610	Advertising For Specific Purposes		2,940	2,900	(40)
250 / 520730	Premiums on Fidelity, Surety Bonds and Public Liability	1,125.00	1,470	1,500	30
260 / 520830	Professional and Managerial Services	14,244.90	15,680	3,400	(12,280)
263 / 520930	Legal Fees	29,189.37	21,560	18,000	(3,560)
264 / 520960	Expert Witnesses	29,601.46	19,600	10,000	(9,600)
268 / 521030	Court Reporting, Stenographic, Transcribing, or Interpreter Services	37,300.40	52,920	37,000	(15,920)
272 / 521050	Medical Consultation Services	29,248.50	39,200	30,000	(9,200)
CONTRACTU	AL SERVICES TOTAL	\$242,784.13	\$239,365	\$176,300	(63,065)
SUPPLIES AN	ID MATERIALS				
320 / 530100	Wearing Apparel	150.00	490	500	10
350 / 530600	Office Supplies	57,063.11	51,744	33,900	(17,844)
353 / 530640	Books, Periodicals, Publications, Archives and Data Services	42,344.52	42,306	17,000	(25,306)
355 / 530700	Photographic and Reproduction Supplies	9,423.26	7,840	8,000	160
388 / 531650	Computer Operation Supplies	29,021.00	28,675	11,000	(17,675)
SUPPLIES AN	ID MATERIALS TOTAL	\$138,001.89	\$131,055	\$70,400	(60,655)
	AND MAINTENANCE	\$ 100/00 1107	4101/000	<i>\(1.0\)</i>	(00,000)
440 / 540130	Maintenance and Repair of Office Equipment	1,990.11	6,860	8,000	1,140
441 / 540170	Maintenance and Repair of Data Processing Equipment and Software	7,898.74	9,800	9,000	(800)
444 / 540250	Maintenance and Repair of Automotive Equipment	9,689.68	8,820	9,000	180
445 / 540290	Operation of Automotive Equipment	7,889.70	9,996	9,000	(996)
449 / 540310	Op., Maint. and Repair of Institutional Equipment	1,699.90	980	1,000	20
461 / 540370	Maintenance of Facilities	10,950.36	6,615	3,000	(3,615)
ODEDATION	AND MAINTENANCE TOTAL	\$40,118.49		\$39,000	
RENTAL AND		\$40,110.47	\$43,071	\$37,000	(4,071)
630 / 550010	Rental of Office Equipment	41,725.10	39,554	19,000	(20,554)
630 / 550010	County Wide Canon Photocopier Lease	41,723.10	39,334	44,900	44,900
634 / 550060	Rental of Automotive Equipment	166.00	1,960	2,000	44,700
660 / 550130	Rental of Facilities	34,038.45	39,286	55,000 55,000	15,714
	LEASING TOTAL	\$75,929.55	\$80,800	\$120,900	40,100
CONTINGENO		(100,000,00)	(100.000)	(100,000)	
819 / 580420	Appropriation Transfer for Corporate Fund/Reimbursement to Corporate Fund	(100,000.00)	(100,000)	(100,000)	
CONTINGENO	CY TOTAL	(\$100,000.00)	(\$100,000)	(\$100,000)	
OPERATING	FUNDS TOTAL	\$16,007,653.81	\$15,954,276	\$17,233,300	1,279,024
New/Rep	placement Capital Equipment Request - 71700305*				
530 / 560510	Office Furnishings and Equipment	73,500.99	77,353		(77,353)
549 / 560610	Vehicle Purchase	98,076.00	116,738	23,000	(93,738)
579 / 560450	Computer Equipment	353,526.52	413,044	241,164	(171,880)
5777 300430	Comparer Equipment	303,020.02	413,044	۷₹1,104	(171,000)

DISTRIBUTION BY APPROPRIATION CLASSIFICATION

ACCOUNT NUMBER AND TITLE	2007 EXPENDITURES	07 ADJUSTED APPROPRIATION	APPROVED & ADOPTED	DIFFERENCE
NEW/REPLACEMENT CAPITAL EQUIPMENT REQUEST TOTAL	\$525,103.51	\$607,135	\$264,164	(342,971)

^{*} FY2007 Adjusted Appropriation and Expenditures for all capital equipment accounts represent the year-end balance and accummulated charges, respectively from current and previous fiscal years.

				2007 DPRIATION		PROVED DOPTED
JOB C	ODE AND TITLE	GRADE	FTE POS.	SALARIES	FTE POS.	SALARIES
01 AD	MINISTRATION					
	SUPERVISORY AND CLERICAL - 3050838					
0631	Public Guardian		1.0	\$161,506		
0633	Attorney-Public Guardian		2.0	\$192,450	2.0	\$212,338
0559	First Assistant Public Guardian	24	2.0	\$209,142	2.0	\$230,926
0643	Guardian Ad Litem IV	24	2.0	\$170,964	2.0	\$190,944
0600	Hearing Officer II	22	1.0	\$79,917	1.0	\$86,787
0636	Guardian Ad Litem III	22	0.1	\$8,123	1.0	\$68,272
0051	Administrative Assistant V	20	3.3	\$230,246	4.0	\$284,171
0635	Guardian Ad Litem II	20	1.2	\$74,963	3.0	\$174,104
1105	Computer Operator V	20	0.4	\$33,249	1.0	\$72,835
0050	Administrative Assistant IV	18	3.0	\$180,806	3.0	\$191,430
0634	Guardian Ad Litem I	18	2.4	\$141,253	4.0	\$223,032
0144	Accountant IV	17	1.0	\$53,970	1.0	\$56,701
0048	Administrative Assistant III	16	2.0	\$106,312	2.0	\$112,951
0143	Accountant III	15	2.0	\$97,971	2.0	\$104,520
0047	Administrative Assistant II	14	11.0	\$455,847	11.0	\$494,114
0556	Law Clerk I	14	1.0	\$37,195	1.0	\$41,347
0638	Investigator I	14	3.0	\$136,478	3.0	\$144,399
0142	Accountant II	13	2.0	\$84,462	2.0	\$89,984
0936	Stenographer V	13	11.0	\$447,725	11.0	\$486,560
0046	Administrative Assistant I	12	6.0	\$214,126	6.0	\$237,674
0907	Clerk V	11	2.0	\$65,734	2.0	\$67,577
0935	Stenographer IV	11	4.0	\$119,687	4.0	\$133,033
1003	Telephone Operator III	10	0.8	\$22,952	1.0	\$27,762
0906	Clerk IV	09	7.0	\$182,042	8.0	\$272,947
			71.2	\$3,507,120	77.0	\$4,004,408
	IARDIANSHIP DIVISION					
01	LEGAL SERVICES - 3050839					
0636	Guardian Ad Litem III	22	2.0	\$149,268	2.0	\$167,383
0635	Guardian Ad Litem II	20	2.6	\$178,968	3.0	\$207,610
0634	Guardian Ad Litem I	18	3.5	\$162,929	4.0	\$216,710
	00011 0501105 005010		8.1	\$491,165	9.0	\$591,703
	SOCIAL SERVICE - 3050840	10	2.0	\$100.00A	2.2	\$101.010
1515	Caseworker V	18	2.0	\$120,304	2.0	\$121,818
1520	Caseworker III (Public Guardian)	PG2	5.6	\$288,091	6.0	\$330,631
1519	Caseworker II (Public Guardian)	PG1	6.0	\$259,093	6.0	\$264,379
03	PROPERTY SECTION - 3050841		13.6	\$667,488	14.0	\$716,828
0640	Investigator III	18	0.1	\$12,420	1.0	\$46,998
0144	Accountant IV	17	1.0	\$56,154	1.0	\$59,590
0639	Investigator II	16	2.0	\$103,176	2.0	\$110,636
0047	Administrative Assistant II	14	1.0	\$45,794	1.0	\$48,596
0638	Investigator I	14	1.0	\$1	1.0	\$37,183
1519	Caseworker II (Public Guardian)	PG1	1.0	\$50,698	1.0	\$53,549
1017	Substitution in the desired Guardianny	101	5.1	\$268,243	7.0	\$356,552
03 GL	IARDIAN AD LITEM/JUVENILE DIVISION		5.1	ψ ∠ UU, ∠4 J	7.0	φυσυ _ι υυΖ
	LEGAL SERVICES - 3050842					
0643	Guardian Ad Litem IV	24	3.0	\$256,446	3.0	\$286,416
	Guardian Ad Litem III	22	21.0	\$1,690,391	21.0	\$1,888,706

			2007 Appropriation			ROVED OOPTED
JOB CODE AND TITLE		GRADE	FTE POS.	SALARIES	FTE POS.	SALARIES
0635	Guardian Ad Litem II	20	50.4	\$3,277,789	52.0	\$3,713,215
0050	Administrative Assistant IV	18	2.0	\$98,850	2.0	\$118,468
0634	Guardian Ad Litem I	18	42.0	\$2,103,774	45.0	\$2,451,540
0640	Investigator III	18	1.0	\$47,274	1.0	\$56,610
0508	Court Coordinator II	17	7.0	\$310,330	7.0	\$407,052
0048	Administrative Assistant III	16	1.0	\$46,896	1.0	\$44,858
1520	Caseworker III (Public Guardian)	PG2	0.5	\$28,872	1.0	\$44,675
			127.9	\$7,860,622	133.0	\$9,011,540
02	SOCIAL SERVICES - 3050843					
0635	Guardian Ad Litem II	20	1.0	\$63,156	1.0	\$71,752
0050	Administrative Assistant IV	18	1.0	\$62,482	1.0	\$66,305
0640	Investigator III	18	1.0	\$58,249	1.0	\$61,196
1515	Caseworker V	18	1.0	\$60,608	1.0	\$61,196
0048	Administrative Assistant III	16	6.0	\$286,631	6.0	\$308,430
0639	Investigator II	16	5.0	\$224,722	5.0	\$248,850
1520	Caseworker III (Public Guardian)	PG2	15.0	\$820,344	15.0	\$877,667
1519	Caseworker II (Public Guardian)	PG1	6.0	\$272,372	6.0	\$282,852
			36.0	\$1,848,564	36.0	\$1,978,248
04 DI	VORCE DIVISION/DISSOLUTION					
01	LEGAL SERVICES - 3050844					
0636	Guardian Ad Litem III	22	1.0	\$80,219	1.0	\$90,672
0635	Guardian Ad Litem II	20	2.0	\$134,797	2.0	\$149,602
0634	Guardian Ad Litem I	18	3.0	\$148,944	3.0	\$159,431
			6.0	\$363,960	6.0	\$399,705
02	SOCIAL SERVICES - 3050845					
1519	Caseworker II (Public Guardian)	PG1	1.0	\$44,110	1.0	\$41,615
			1.0	\$44,110	1.0	\$41,615
TOTA	L BUDGETED SALARIES AND POSITIONS		268.9	\$15,051,272	283.0	\$17,100,600
TURN	OVER ADJUSTMENT			(\$75,331)		(\$369,800)
OPER	ATING FUNDS TOTAL		268.9	\$14,975,941	283.0	\$16,730,800

PERSONAL SERVICES - SUMMARY OF POSITIONS BY GRADE

2007 APPROPRIATION				ROVED OOPTED
GRADE	FTE POS.	SALARIES	FTE POS.	SALARIES
PG2	21.1	\$1,137,307	22.0	\$1,252,973
PG1	14.0	\$626,273	14.0	\$642,395
NG	1.0	\$161,506		
24	7.0	\$636,552	7.0	\$708,286
22	25.1	\$2,007,918	26.0	\$2,301,820
20	60.9	\$3,993,168	66.0	\$4,673,289
18	62.0	\$3,197,893	68.0	\$3,774,734
17	9.0	\$420,454	9.0	\$523,343
16	16.0	\$767,737	16.0	\$825,725
15	2.0	\$97,971	2.0	\$104,520
14	16.0	\$675,315	17.0	\$765,639
13	13.0	\$532,187	13.0	\$576,544
12	6.0	\$214,126	6.0	\$237,674
11	6.0	\$185,421	6.0	\$200,610
10	0.8	\$22,952	1.0	\$27,762
09	7.0	\$182,042	8.0	\$272,947
	2.0	\$192,450	2.0	\$212,338
TOTAL BUDGETED SALARIES AND POSITIONS	268.9	\$15,051,272	283.0	\$17,100,600
TURNOVER ADJUSTMENT		(75,331)		(369,800)
OPERATING FUNDS TOTAL	268.9	\$14,975,941	283.0	\$16,730,800

Grant Summary

GRANT NUMBER AND TITLE	PERIOD	POSITIONS	SALARIES	RECOMMENDED
PUBLIC GUARDIAN 775 PUBLIC GUARDIAN TEEN SCHOLARS PROGRAM	6/07-10/07			32,500
PUBLIC GUARDIAN TOTAL	-			\$32,500

PUBLIC GUARDIAN GRANT FUNDS

775 PUBLIC GUARDIAN TEEN SCHOLARS PROGRAM FUNDING PERIOD: 6/07-10/07

DISTRIBUTION BY APPROPRIATION CLASSIFICATION

ACCOUNT NUMBER AND TITLE RE		RECOMMENDED
818 / 580033	Reimbursement to Designated Fund	32,500
OPERATING	FUNDS	\$32,500

^{*} Pending Renewal



312 FORENSIC CLINICAL SERVICES

http://www.co.cook.il.us

OVERVIEW

DEPARTMENT MISSION

To provide comprehensive, diagnostic, forensic clinical services to the court and related agencies under the Court's jurisdiction.

GOALS AND OBJECTIVES

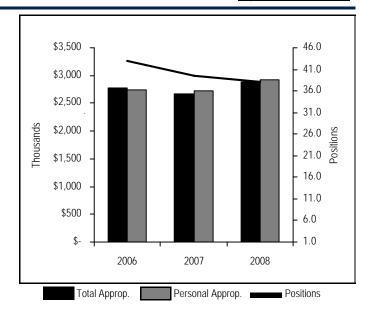
- Provide direct expert-witness court testimony on issues such as fitness to stand trial, sanity at the time of the offense, and custody/visitation of minors.
- Perform diagnostic, forensic psychiatric, psychological and social evaluation of cases referred by the Court and its related agencies.

SUMMARY OF OPERATIONS

The Forensic Clinical Services Department is a clinical department operating under the Office of the Chief Judge, Circuit Court of Cook County. Established in 1914, the Department has the distinction of being the nation's first adult psychiatric court clinic. The Department performs diagnostic forensic evaluations of cases referred by the court and its related agencies. The examining clinicians also provide expert-witness court testimony and clinical consultations services to other departments operating under the supervision of the Office of the Chief Judge, including Adult Probation Department, Social Service Department, and Office of the Public Guardian.

	Appropriations (\$thousands)					
Fund Category	2006 Adopted	2007 Adopted	2008 Approved & Adopted			
General	2,787.3	2,676.7	2,885.3			
Total	2,787.3	2,676.7	2,885.3			
	Adopted	Adopted	Adopted			
FTE Positions	43.0	39.5	38.0			

 $^{^{\}star}$ Grants prior to FY2008 can be found in Tab Z of the corresponding fiscal year.



MAJOR ACCOMPLISHMENTS

- In FY 2006, the domestic relations program provided 568 clinical evaluations of families and children.
- In FY 2006, the criminal forensic program provided 3,130 clinical evaluations and 284 in-court testimonies.

KEY BUDGET INITIATIVES

- · Initiate revenue options
- Reduce overall spending

PROGRAMS

CRIMINAL FORENSIC PROGRAM

The criminal forensic program provides clinical services to the Judiciary of the criminal division and municipal district courts, 1 through 6. Forensic psyhchiatrists, perform evaluations of cases referred by the Court and make recommendations based on these examinations in written reports. Forensic psychologists also provide in court testimony on issues such as fitness to stand trial, sanity at the time of the alleged offense, etc.

312 FORENSIC CLINICAL SERVICES

http://www.co.cook.il.us

DOMESTIC RELATIONS PROGRAM

This program provides clinical services to the economically challenged families and children going through divorce in Cook County. It is staffed primarily by clinical social workers and provides comprehensive evaluations and recommendations to the domestic relations Court relative to custody and visitation of minor children. In-court, expert-witness testimony is also provided as needed.

STATISTICS

CRITERIA	2006	2007	2008 E
Number of Court Appearances (Testimony)	284	300	300
Psychological Exams	1,094	1,000	1,000
Psychiatric Exams	1,481	1,500	1,500
Interviews (Psycho-social History)	555	600	600
Clinical Social Exams	568	650	650

Department 312 Forensic Clinical Services

ACCOUNT NUMBER AND TITLE	2007 EXPENDITURES	07 ADJUSTED APPROPRIATION	APPROVED & ADOPTED	DIFFERENCE
PERSONAL SERVICES				
110 / 501010 Salaries and Wages of Regular Employees	2,598,745.23	2,618,099	2,843,400	225,301
120 / 501210 Overtime Compensation		2,500		(2,500)
186 / 501860 Training Programs for Staff Personnel	400.00	3,430	3,000	(430)
190 / 501970 Transportation and Other Travel Expenses for Employees	1,230.01	7,840	7,000	(840)
PERSONAL SERVICES TOTAL	\$2,600,375.24	\$2,631,869	\$2,853,400	221,531
CONTRACTUAL SERVICES				
225 / 520260 Postage		2,940	2,000	(940)
240 / 520490 Printing and Publishing	1,545.93	735	800	65
272 / 521050 Medical Consultation Services	101.44	245	300	55
CONTRACTUAL SERVICES TOTAL	\$1,647.37	\$3,920	\$3,100	(820)
SUPPLIES AND MATERIALS				
350 / 530600 Office Supplies	6,710.88	6,899	7,000	101
353 / 530640 Books, Periodicals, Publications, Archives and Data Services	7,518.96	9,800	8,500	(1,300)
355 / 530700 Photographic and Reproduction Supplies	1,203.15	2,940	2,500	(440)
SUPPLIES AND MATERIALS TOTAL	\$15,432.99	\$19,639	\$18,000	(1,639)
OPERATION AND MAINTENANCE				
440 / 540130 Maintenance and Repair of Office Equipment		1,960	1,500	(460)
OPERATION AND MAINTENANCE TOTAL	•	\$1,960	\$1,500	(460)
RENTAL AND LEASING				
630 / 550010 Rental of Office Equipment	6,292.00	7,812	6,500	(1,312)
630 / 550018 County Wide Canon Photocopier Lease			2,800	2,800
RENTAL AND LEASING TOTAL	\$6,292.00	\$7,812	\$9,300	1,488
OPERATING FUNDS TOTAL	\$2,623,747.60	\$2,665,200	\$2,885,300	220,100
New/Replacement Capital Equipment Request - 71700312*				
530 / 560510 Office Furnishings and Equipment	26,031.20	26,031		(26,031)
NEW/REPLACEMENT CAPITAL EQUIPMENT REQUEST TOTAL	\$26,031.20	\$26,031		(26,031)

^{*} FY2007 Adjusted Appropriation and Expenditures for all capital equipment accounts represent the year-end balance and accummulated charges, respectively from current and previous fiscal years.

Department 312 Forensic Clinical Services

			2007 APPROPRIATION			APPROVED & ADOPTED	
JOB (CODE AND TITLE	GRADE	FTE POS.	SALARIES	FTE POS.	SALARIES	
01 AE	DMINISTRATION						
01	ADMINISTRATION - 3120799						
1776	Director Forensic Clinical Services	K06	1.0	\$156,082	1.0	\$163,979	
0028	Program Manager	24			1.0	\$100,551	
1617	Chief Forensic Psychologist	24	1.0	\$95,710			
0603	Forensic Psychiatrist	K05	3.0	\$405,111	4.0	\$570,119	
1619	Psychologist III (Licensed)-Forensic Services	22	1.0	\$80,873	1.0	\$86,504	
1566	Social Service Unit Coordinator	21	1.0	\$76,728	1.0	\$80,611	
0051	Administrative Assistant V	20	1.0	\$71,694	1.0	\$68,272	
1515	Caseworker V	18	1.0	\$45,635	1.0	\$50,194	
0508	Court Coordinator II	17	0.9	\$47,530	1.0	\$50,269	
0047	Administrative Assistant II	14	1.8	\$72,203	1.0	\$75,849	
0907	Clerk V	11	1.0	\$35,145	1.0	\$33,655	
0935	Stenographer IV	11	1.0	\$31,486	1.0	\$34,998	
			13.7	\$1,118,197	14.0	\$1,315,001	
02 SL	JPPORT STAFF						
01	ADULT - 3120800						
0047	Administrative Assistant II	14	2.0	\$84,781	2.0	\$83,929	
0046	Administrative Assistant I	12	2.0	\$79,927	1.0	\$73,242	
0907	Clerk V	11	3.0	\$107,984	3.0	\$116,766	
0935	Stenographer IV	11	3.0	\$113,411	3.0	\$120,350	
0906	Clerk IV	09	3.0	\$95,472	2.0	\$69,414	
0983	Microfilm Operator II	09	1.0	\$29,028	1.0	\$31,585	
			14.0	\$510,603	12.0	\$495,286	
03 SC	OCIAL SERVICES						
01	ADULT - 3120803						
1515	Caseworker V	18	5.0	\$292,154	5.0	\$308,110	
			5.0	\$292,154	5.0	\$308,110	
04 DC	DMESTIC RELATIONS DIVISION						
01	ADULT - 3120806						
1009	Psychologist Supervisor - Forensic Services	23	1.0	\$70,922	1.0	\$86,275	
1619	Psychologist III (Licensed)-Forensic Services	22	2.0	\$167,463	2.0	\$179,422	
			3.0	\$238,385	3.0	\$265,697	
02	ADULT - 3120807						
1614	Psychologist IV	20	0.8	\$59,003	1.0	\$79,427	
			0.8	\$59,003	1.0	\$79,427	
05 PS	SYCHIATRY						
01	ADULT - 3120605						
1776	Director Forensic Clinical Services	K06			1.0	\$163,979	
0603	Forensic Psychiatrist	K05	3.0	\$426,148	2.0	\$301,152	
			3.0	\$426,148	3.0	\$465,131	
TOT A	I DUDCETED CALADIEC AND DOCITIONS						
	L BUDGETED SALARIES AND POSITIONS		39.5	\$2,644,490	38.0	\$2,928,700	
	OVER ADJUSTMENT			(\$13,279)		(\$85,300)	
OPER	ATING FUNDS TOTAL		39.5	\$2,631,211	38.0	\$2,843,400	

PERSONAL SERVICES - SUMMARY OF POSITIONS BY GRADE

Department 312 Forensic Clinical Services

		2007 Appropriation		ROVED OPTED
GRADE	FTE POS.	SALARIES	FTE POS.	SALARIES
K07				
K06	1.0	\$156,082	2.0	\$327,958
K05	6.0	\$831,259	6.0	\$871,271
24	1.0	\$95,710	1.0	\$100,551
23	1.0	\$70,922	1.0	\$86,275
22	3.0	\$248,336	3.0	\$265,926
21	1.0	\$76,728	1.0	\$80,611
20	1.8	\$130,697	2.0	\$147,699
18	6.0	\$337,789	6.0	\$358,304
17	0.9	\$47,530	1.0	\$50,269
14	3.8	\$156,984	3.0	\$159,778
12	2.0	\$79,927	1.0	\$73,242
11	8.0	\$288,026	8.0	\$305,769
09	4.0	\$124,500	3.0	\$100,999
TOTAL BUDGETED SALARIES AND POSITIONS	39.5	\$2,644,490	38.0	\$2,928,700
TURNOVER ADJUSTMENT		(13,279)		(85,300)
OPERATING FUNDS TOTAL	39.5	\$2,631,211	38.0	\$2,843,400



OVERVIEW

DEPARTMENT MISSION

The Social Service Department of the Circuit Court of Cook County is a community corrections and court services agency mandated by the court to direct adult felony and misdemeanor offenders in satisfying courtordered conditions and penalties. As officers of the court, department staff craft and employ offenderspecific strategies to achieve the sentencing objective of the court, defined by the Illinois Constitution as "restoring the offender to useful citizenship." Following the principles of limited risk management, the department utilizes a dynamic process of assessment to provide and facilitate correctional treatment services appropriate to the offender's criminogenic needs; match the degree and intensity of services to the level of risk the offender poses to society; and gauge the offender's compliance and continued risk to the community. In partnership with the court and the community, the Social Service Department increases public safety by redirecting offenders toward non-criminal behavior in the home, school, workplace and community.

GOALS AND OBJECTIVES

 Reduce the percentage of offenders who commit repeat offenses after involvement in social service programs.

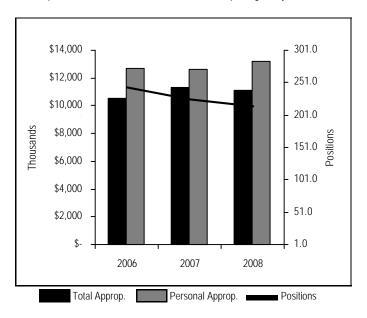
SUMMARY OF OPERATIONS

The Social Service Department, operating under the Office of the Chief Judge, Honorable Timothy C. Evans, serves the Circuit Court of Cook County by providing post-disposition correctional casework services to individuals found guilty of felony, misdemeanor, traffic and ordinance offenses. The court crafts orders of Supervision and Conditional Discharge with specific sanctions and conditions the offender must follow to successfully complete the dispositional requirements of the criminal/traffic case. The department develops and implements an individualized supervision plan for each offender and, through a process of strategic interventions, guides and monitors the offender while he/she remains under the court's jurisdiction. The department supervises a caseload of approximately 24,000 offenders each year. Offenders are monitored throughout the term of their sentence for compliance with court-ordered conditions. Dictated by such factors as the nature of the offense, past criminal history, mental health and/or substance abuse issues, offenders are specialized programs designed with in appropriate intervention strategies for specific offender Offenders submit to an intake and a populations.

risk/need assessment appropriate to the individual circumstances of the offender and his/her particular criminal charge. The assessment provides critical information about the direction of the correctional intervention strategies and the development of a supervision plan.

	Appropriations (\$thousands)						
Fund Category	2006 Adopted	2007 Adopted	2008 Approved & Adopted				
General	10,532.2	11,304.4	11,077.8				
Total	10,532.2	11,304.4	11,077.8				
	Adopted	Adopted	Adopted				
FTE Positions	244.2	225.1	214.0				

^{*} Grants prior to FY2008 can be found in Tab Z of the corresponding fiscal year.



MAJOR ACCOMPLISHMENTS

- The department has moved toward a group reporting format using cognitive strategies and programming that addresses crimineogenic needs
- With the assistance from staff and grant funding made available from the University of Illinois Springfield, the department hosted a four-day training focusing on Evidence-Based Practices for the supervision of DUI offenders. This training also provided an opportunity for over 100 substance abuse treatment provider agencies to network with the department's casework officers and administration.
- The Department began implementation of the Spousal Assault Risk Assessment (SARA) within the Department's Domestic Violence Program. The

assessment increases public safety by identifying high-risk offenders and is far more time efficient than previously implemented domestic violence assessment tools.

- The department convened an electronic recording development workgroup in early 2006 that resulted in a new policy and training for all staff. All staff began maintaining case records in the department's management information system by the end of 2006 greatly enhancing efficiency and saving the Department thousands in paper costs.
- The department's Partner Abuse Intervention Program (PAIP), one of the only probation managed PAIP's in Illinois, was re-accredited with an outstanding evaluation score by the Illinois Department of Human Services.
- The Department's Bridgeview Office, Municipal District Five, participated in Evidence-Based Practices (EBP) training hosted by the AOIC. The District Five Office implemented the new offender assessment tool, the LSI-R, and other EBP techniques such as motivational interviewing.

KEY BUDGET INITIATIVES

 To continue to increase the amount of probation fees collected.

PROGRAMS

DOMESTIC VIOLENCE PROGRAM

Provides specialized supervision and group intervention to individuals found guilty by the court of violent behavior against an intimate partner, and as a result of this finding, receiving a court order of reporting Supervision or Conditional Discharge. The goal of the program is to stop all forms of violence. The two principles, which determine and shape the intervention strategies, are abuser accountability (for the violent behavior) and victim safety.

FAMILY VIOLENCE PROGRAM

Provides specialized supervision and group intervention to offenders found guilty by the court of violent behavior against a family member who have received a court order of Reporting Supervision or Reporting Conditional Discharge. An individualized intervention is developed, requiring intensive reporting and focusing on offender accountability. Frequent arrest checks and coordination with all treatment providers are essential.

SEX OFFENDER PROGRAM

Has designated skilled professional staff experienced in working with sex offenders to provide a highly structured, intensive supervision program for sex offenders. A specific, individualized intervention plan is established in order to break through an offender's entrenched denial, rationalization, minimization and manipulation. Offenders are referred for evaluation and treatment to community agencies that follow the standards of practice established by the Association for the Treatment of Sexual Abusers.

DRIVING UNDER THE INFLUENCE PROGRAM

The department monitors DUI offenders through appropriate substance abuse treatment at agencies approved by the Circuit Court of Cook County and the Illinois Department of Human Services Department of Alcohol and Substance Abuse. The program provides correctional intervention for issues such as mental health and criminogenic needs (e.g. unemployment, housing, education). The department also addresses the behavior of individuals who have criminal records prior to their DUI charge. The offender's profile designates the frequency of contact.

DRUG TREATMENT COURT

The Drug Treatment Court consists of a team of criminal iustice professionals from the Social Service Department, Adult Probation Department, the State's Attorney's Office and the Public Defender's Office. Drug Court is operational in Districts Four and Six and District One (26th & California). The purpose of the drug court is to implement an efficient, effective and fair program for addressing substance abuse issues among criminal offenders, with court-mandated treatment to divert from incarceration and reduce further criminal activity. Through a process involving screening, dynamic assessments, correctional treatment planning, referrals, monitoring, rewards and sanctions, the drug court works to effectively reduce recidivism.

COMMUNITY SERVICE PROGRAM

Community service is a sanction that the court can impose as a condition of probation, conditional discharge, or supervision. The court imposes this sanction for varied purposes. It is imposed as a form of retribution, as a form of restoration/reparation, and as an opportunity for rehabilitation. The program provides the court with an alternative to incarceration and achieves the constitutional (Illinois) objective of this court-imposed penalty, which is to restore the offender to useful citizenship.

313 SOCIAL SERVICE

http://www.co.cook.il.us

DIVERSIFIED CASELOAD UNIT

Provides individualized supervision and specialized interventions to individuals found guilty by the court of a variety of offenses, encompassing a multitude of felony, misdemeanor, traffic and ordinance offenses. As a result of this finding, offenders receive a court order of Reporting Supervision or Reporting Conditional Discharge. It includes lower risk DUI offenders

TRANSITIONAL SERVICES FOR FEMALE DUI OFFENDERS

Serves female defendants assessed as having significant or high patterns of substance abuse and meet the Department's criteria as in need of "Intensive" services. In addition, these defendants' reside in Cook County and have been ordered by the court to Reporting Supervision or Conditional Discharge. The department has a staff of dedicated caseworkers who receive specialized training in women's justice issues that provide intervention and monitoring to this female DUI defendant population.

THEFT DETERRENT PROGRAM

A court diversion program designed for first-time retail theft offenders. The department provides short-term monitoring of draft/continuance orders for diverted offenders who complete an intensive retail theft seminar with a community-based agency that addresses the offenders issues associated with shoplifting such as substance abuse, temporary unemployment, and/or a lack of understanding regarding the severity of the offense.

STATISTICS

CRITERIA	2006	2007	2008 E
Active Domestic/Family Violence Cases	2,616	2,800	2,500
Total Offenders at End of Period	20,858	22,000	20,000
Offenders Reporting to Assigned Caseworker at End of Period	13,377	14,000	14,000
Offenders Monitored Administratively at End of Period	7,453	8,000	8,500
New Cases Assigned, Offender Reporting to Caseworker	10,448	11,000	10,000
New Cases Assigned, Offender Monitored Administratively	10,388	10,500	10,000
Total New Cases Assigned	20,907	22,000	20,000
Total Cases Terminated	18,493	18,500	16,500

STATISTICS CRITERIA 2006 2007 2008 E Average Offenders per Caseworker at 144 145 155 End of Period *

^{*} Figures are adjusted for staff leave and vacancies.

Department 313 Social Service

ACCOUNT NUMBER AND TITLE	2007 EXPENDITURES	07 ADJUSTED APPROPRIATION	APPROVED & ADOPTED	DIFFERENCE
PERSONAL SERVICES				
110 / 501010 Salaries and Wages of Regular Employees	11,983,789.69	12,690,093	12,708,400	18,307
120 / 501210 Overtime Compensation	(26,465.56)	146,624	77,000	(69,624)
186 / 501860 Training Programs for Staff Personnel	450.60	490		(490)
189 / 501950 Allowances Per Collective Bargaining Agreement	7,067.28	42,630	41,900	(730)
190 / 501970 Transportation and Other Travel Expenses for Employees	12,583.94	15,190	15,500	310
PERSONAL SERVICES TOTAL	\$11,977,425.95	\$12,895,027	\$12,842,800	(52,227)
CONTRACTUAL SERVICES				
214 / 520030 Armored Car Service		2,450	2,500	50
240 / 520490 Printing and Publishing	484.00	490		(490)
250 / 520730 Premiums on Fidelity, Surety Bonds and Public Liability	418.00	441	500	59
CONTRACTUAL SERVICES TOTAL	\$902.00	\$3,381	\$3,000	(381)
SUPPLIES AND MATERIALS				
350 / 530600 Office Supplies	3,267.12	4,312	4,400	88
353 / 530640 Books, Periodicals, Publications, Archives and Data Services	965.45	980	1,000	20
355 / 530700 Photographic and Reproduction Supplies	3,531.49	3,920	4,000	80
SUPPLIES AND MATERIALS TOTAL	\$7,764.06	\$9,212	\$9,400	188
OPERATION AND MAINTENANCE				()
444 / 540250 Maintenance and Repair of Automotive Equipment	417.43	490		(490)
445 / 540290 Operation of Automotive Equipment	667.37	980		(980)
470 / 540390 Operating Costs for the Richard J. Daley Center	47,290.00	46,344		(46,344)
OPERATION AND MAINTENANCE TOTAL	\$48,374.80	\$47,814		(47,814)
RENTAL AND LEASING	40.007.00	40.500		(10.500)
630 / 550010 Rental of Office Equipment	43,397.00	42,529	0.4.000	(42,529)
630 / 550018 County Wide Canon Photocopier Lease			24,300	24,300
RENTAL AND LEASING TOTAL	\$43,397.00	\$42,529	\$24,300	(18,229)
CONTINGENCY 818 / 580033 Reimbursement to Designated Fund	(27 F2F 00)	(27, 700)	(27, 700)	
818 / 580033 Reimbursement to Designated Fund 819 / 580420 Appropriation Transfer for Corporate Fund/Reimbursement to Corporate	(27,525.00) (1,317,450.00)	(36,700) (1,317,450)	(36,700) (1,765,000)	(447,550)
Fund	(1,317,430.00)	(1,317,430)	(1,703,000)	(447,550)
CONTINGENCY TOTAL	(\$1,344,975.00)	(\$1,354,150)	(\$1,801,700)	(447,550)
OPERATING FUNDS TOTAL	\$10,732,888.81	\$11,643,813	\$11,077,800	(566,013)
New/Replacement Capital Equipment Request - 71700313*				
530 / 560510 Office Furnishings and Equipment	46,685.14	48,235		(48,235)
579 / 560450 Computer Equipment	94,160.32	94,160		(94,160)
590 / 567020 Equipment or Improvements Not Otherwise Classified	48,584.40	48,584		(48,584)
NEW/REPLACEMENT CAPITAL EQUIPMENT REQUEST TOTAL	\$189,429.86	\$190,979		(190,979)

^{*} FY2007 Adjusted Appropriation and Expenditures for all capital equipment accounts represent the year-end balance and accummulated charges, respectively from current and previous fiscal years.

Department 313 Social Service

1901 Assistant Director of Court Caserowsk 23 10 588-911 10 592.8 1711 Aministrator of Programs 22 10 577-73 10 578-75 1711 Aministrator of Programs 22 10 577-73 10 578-75 1715 Aministrator Assistant V 20 10 577-73 10 578-75 1715 Scient Caserowsker IV 20 70 5482-182 79 591-06 1715 Aministrator Assistant IV 18 07 5542-79 10 589-75 1715 Scient Caserowsker II 10 50-044 10 589-73 10 589-73 20 591-06 1715 Aministrator Assistant IV 18 10 589-73 20 591-06 1715 Aministrator Assistant IV 18 10 589-73 20 591-06 1715 Aministrator Assistant IV 18 10 589-73 20 591-06 1715 Aministrator Assistant IV 18 10 589-73 20 591-06 1716 Aministrator Assistant IV 18 10 589-73 20 591-06 1716 Aministrator Assistant IV 18 10 580-04 10 581-04 1716 Aministrator Assistant IV 19 10 591-04 10 581-04 1717 Aministrator Assistant IV 19 10 591-04 10 581-04 1717 Aministrator Assistant IV 19 10 591-04 10 591-04 1717 Aministrator Assistant II 19 591-04 10 591-04 1717 Aministrator Assistant II 19 591-04 10 591-04 1718 Aministrator Assistant II 10 591-04 10 591-04 1718 Aministrator Assistant II 10 591-04 10 591-04 1719 Aministrator Assistant II 10 591-04 10 591-04 1719 Aministrator Assistant II 10 591-04 10 591-04 1710 Aministrator Assistant II 10 591-04 10 591-04 1711 Aministrator Assistant II 10 591-04 10 591-04 1711 Aministrator Assistant II 10 591-04 10 591-04 1711 Aministrator Assistant II 10 591-04 10					2007 APPROPRIATION		APPROVED & ADOPTED	
1	JOB (CODE AND TITLE	GRADE	FTE POS.	SALARIES	FTE POS.	SALARIES	
1918 Director of Contr Cosework	01 GE	ENERAL ADMINISTRATION						
1901 Assistant Director of Court Caserowsk 23 10 588-911 10 592.8 1711 Aministrator of Programs 22 10 577-73 10 578-75 1711 Aministrator of Programs 22 10 577-73 10 578-75 1715 Aministrator Assistant V 20 10 577-73 10 578-75 1715 Scient Caserowsker IV 20 70 5482-182 79 591-06 1715 Aministrator Assistant IV 18 07 5542-79 10 589-75 1715 Scient Caserowsker II 10 50-044 10 589-73 10 589-73 20 591-06 1715 Aministrator Assistant IV 18 10 589-73 20 591-06 1715 Aministrator Assistant IV 18 10 589-73 20 591-06 1715 Aministrator Assistant IV 18 10 589-73 20 591-06 1715 Aministrator Assistant IV 18 10 589-73 20 591-06 1716 Aministrator Assistant IV 18 10 589-73 20 591-06 1716 Aministrator Assistant IV 18 10 580-04 10 581-04 1716 Aministrator Assistant IV 19 10 591-04 10 581-04 1717 Aministrator Assistant IV 19 10 591-04 10 581-04 1717 Aministrator Assistant IV 19 10 591-04 10 591-04 1717 Aministrator Assistant II 19 591-04 10 591-04 1717 Aministrator Assistant II 19 591-04 10 591-04 1718 Aministrator Assistant II 10 591-04 10 591-04 1718 Aministrator Assistant II 10 591-04 10 591-04 1719 Aministrator Assistant II 10 591-04 10 591-04 1719 Aministrator Assistant II 10 591-04 10 591-04 1710 Aministrator Assistant II 10 591-04 10 591-04 1711 Aministrator Assistant II 10 591-04 10 591-04 1711 Aministrator Assistant II 10 591-04 10 591-04 1711 Aministrator Assistant II 10 591-04 10	01	ADMINISTRATION - 3130793						
Page Administrator of Programs 22	1503	Director of Court Casework	24	0.5	\$56,219		\$112,437	
	1501	Assistant Director of Court Casework	23	1.0	\$88,931	1.0	\$92,820	
Administrative Assistant V	0211	Administrator of Programs	22	1.0	\$79,164	1.0	\$86,545	
Solid Court Coordinator IV 20	0618	Legal Systems Analyst	22	1.0	\$69,763	1.0	\$76,759	
1514 Social Cassanchien IV 20	0051	Administrative Assistant V	20	1.0	\$71,933		\$56,610	
Marinistrative Assistant IV 18	0511	Court Coordinator IV	20			1.0	\$75,573	
040 Administrative Assistant III 1 5 55,074 1 0 554,77	1534	Social Caseworker IV	20	7.0	\$482,182	7.0	\$510,632	
153 Social Caseworker III	0050	Administrative Assistant IV	18	0.9	\$54,279	1.0	\$46,998	
14	0048	Administrative Assistant III	16	1.0	\$52,094	1.0	\$54,729	
18	1533	Social Caseworker III	PS3	1.0	\$69,737	2.0	\$140,830	
18				14.4	\$1 024 302	15.0	\$1 253 Q33	
1000 Administrative Assistant I \ 10 \$60,004 10 \$60,000 \$60,0	02	MANAGEMENT INFORMATION SERVICES - 3130794		14.4	ψ1,024,302	13.0	\$1,233,733	
006 Administrative Assistant I 12 1.0 \$30,470 1.0 \$42,17.0 \$50,000 1.0 \$42,17.0 \$50,000 1.0 \$42,17.0 \$50,000 1.0			18	1.0	\$60.048	1.0	\$63.087	
1095 Data Entry Operator III 10 30 \$109,827 30 \$116,88 1096 Data Entry Operator III 99 30 \$20,278 30 \$153,8 1096 Data Entry Operator III 99 \$356,446 80 \$374,14 1097 \$356,446 80 \$374,14 1098 \$356,446 80 \$374,14 1098 \$356,446 80 \$374,14 1098 \$356,446 80 \$374,14 1098 \$356,446 80 \$374,14 1098 \$356,446 80 \$374,14 1098 \$356,446 80 \$374,14 1098 \$356,446 80 \$374,14 1098 \$356,446 80 \$374,14 1098 \$356,446 80 \$374,14 1098 \$356,446 80 \$374,14 1098 \$356,446 80 \$374,14 1098 \$366,11 10 \$34,631 10 \$47,65 1098 \$466,11 10 \$47,65 10 \$47,65 1099 \$466,11 10 \$47,65 10 \$47,65 1099 \$466,11 10 \$48,533 10 \$47,65 1099 \$466,11 10 \$48,533 10 \$47,65 1099 \$466,13 10 \$48,533 10 \$47,65 1099 \$466,13 10 \$48,533 10 \$47,65 1099 \$466,13 10 \$48,533 10 \$47,65 1099 \$466,13 10 \$48,533 10 \$47,65 1099 \$466,13 10 \$48,533 10 \$47,65 1099 \$466,13 10 \$48,533 10 \$47,65 1099 \$466,13 10 \$48,533 10 \$47,65 1099 \$466,13 10 \$48,533 10 \$47,65 1099 \$466,13 10 \$48,533 10 \$47,65 1099 \$466,13 10 \$48,533 10 \$47,65 1099 \$466,13 10 10 \$48,533 10 \$47,65 1099 \$466,13 10 10 \$48,533 10 \$47,65 1099 \$466,13 10 10 \$48,533 10 \$47,65 1099 \$466,13 10 10 \$48,533 10 \$47,65 1099 \$466,13 10 10 10 10 10 10 1099 \$466,13 10 10 10 10 10 1099 \$466,13 10 10 10 10 1099 \$466,13 10 10 10 10 1099 \$466,13 10 10 10 10 1099 \$466,13 10 10 10 1099 \$466,13 10 10 10 1099 \$466,13 10 10 10 1099 \$466,13 10 10 1099 \$466,13 10 10 1099 \$466,13 10 10 1099 \$466,13 10 10 1099 \$466,13 10 10 1099 \$466,13 10 10								
1995 Data Entry Operator II 99 30 \$92,784 30 \$90,871 1533 Social Caseworker III 99 30 \$56,464 80 \$353,31 30 \$10 \$356,465 80 \$353,31 30 \$10 \$356,465 80 \$353,31 30 \$10 \$356,465 80 \$353,31 30 \$10 \$356,465 80 \$353,31 30 \$10 \$356,465 80 \$353,31 30 \$10 \$356,465 80 \$353,31 30 \$10 \$356,455 80 \$353,31 30 \$10 \$10 \$10 \$10 \$147,455 \$10 \$151,81 30 \$10 \$10 \$10 \$10 \$147,455 \$10 \$151,81 30 \$10 \$10 \$10 \$147,455 \$10 \$151,81 30 \$10 \$10 \$10 \$147,455 \$10 \$151,81 30 \$10 \$10 \$10 \$147,455 \$10 \$151,81 30 \$10 \$10 \$10 \$147,455 \$10 \$151,81 30 \$10 \$10 \$10 \$147,455 \$10 \$151,81 30 \$10 \$10 \$10 \$147,455 \$10 \$151,81 30 \$10 \$10 \$10 \$147,455 \$10 \$151,81 30 \$10 \$10 \$10 \$147,455 \$10 \$151,81 30 \$10 \$10 \$10 \$10 \$147,455 \$10 \$151,81 30 \$10 \$10 \$10 \$10 \$10 \$10 \$10 \$10 \$10 30 \$10 \$10 \$10 \$10 \$10 \$10 \$10 \$10 30 \$10 \$10 \$10 \$10 \$10 \$10 \$10 \$10 30 \$10 \$10 \$10 \$10 \$10 \$10 \$10 \$10 30 \$10 \$10 \$10 \$10 \$10 \$10 \$10 \$10 30 \$10 \$10 \$10 \$10 \$10 \$10 \$10 \$10 \$10 30 \$10 \$10 \$10 \$10 \$10 \$10 \$10 \$10 \$10 \$10 30 \$10								
1533 Social Caseworker III PS3 10 1663.377 1853.374.111 10 3463.377 1853.374.111 10 3463.377 10 3574.111 10 347.455 1.0 3574.111 10 347.455 1.0 3574.111 10 345.338 1.0 347.455 1.0 3574.111 10 345.338 1.0 347.455 1.0 3574.111 10 345.338 1.0 347.455 1.0 3574.111 10 345.338 1.0 347.455 1.0 3574.111 10 358.137 1.0 3575.111 10 3574.111 10 3574.338 1.0 347.455 1.0 3575.111 10 3574.111 10 3574.339 1.0 377.381 1.0 37		* *						
State Stat		* *				3.0		
03 CLERICAL SUPPORT SERVICES - 3130795 10 551,81 10 547,455 10 551,81 10 547,455 10 551,81 10 547,455 10 551,81 10 547,455 10 551,81 10 547,455 10 547,455 10 547,455 10 547,455 10 547,455 10 547,455 10 547,455 10 547,455 10 547,455 10 547,545 10 547,5	1333	Social Caseworker III	F33					
Mathematical Mat				9.0	\$356,446	8.0	\$374,100	
0047 Administrative Assistant II 1 2 0 \$86,129 2 0 \$93,11 0 545,255				4.0	447.455	4.0	454.000	
0556 Law Clerk I 14 1.0 \$45,338 1.0 \$47,61 0936 Slenographer V 13 2.0 \$85,331 1.0 \$79,50 0046 Administrative Assistant I 12 1.0 \$39,695 2.0 \$72,80 0975 Clerk V 11 1.0 \$34,567 1.0 \$34,367 0936 Clerk IV 09 8.0 \$246,692 6.0 \$255,22 0934 Stenographer III 09 1.0 \$31,843 1.0 \$34,00 094 Stenographer III 09 1.0 \$31,843 1.0 \$34,00 0934 Stenographer III 09 1.0 \$31,843 1.0 \$34,00 094 Stenographer III 09 1.0 \$31,843 1.0 \$34,00 0934 Stenographer III 09 1.0 \$31,843 1.0 \$34,00 15 Stenographer IV 10 \$31,843 1.0 \$1,06 \$1,00 \$1,00								
1000 1000								
1004 Administrative Assistant I 12 1.0 \$39,695 2.0 \$72,81							\$47,632	
1							\$79,505	
11 1.0 \$34,587 1.0 \$38,10							\$72,889	
0906 Clerk IV 099 8.0 \$246.692 £0.0 \$255.2 60 \$255.2 \$255.2 <t< td=""><td></td><td></td><td></td><td></td><td></td><td></td><td>\$343,639</td></t<>							\$343,639	
							\$38,189	
26.0 \$949,409 24.0 \$1,016,12		Clerk IV					\$255,231	
02 CASEWORK ACTIVITIES 051 SUPERVISORY - 3130796 20 1.0 \$74,847 0511 Court Coordinator IV 20 26.0 \$1,741,442 24.0 \$1,605,80 1533 Social Caseworker III PS3 25.0 \$1,666,595 24.0 \$1,605,80 02 CASEWORK ACTIVITIES IN OFFICE AND FIELD - 3130797 1540 Social Caseworker II - PSB PSB 21.8 \$1,260,158 21.0 \$1,292,01 1531 Social Caseworker I - PSB PSB PSB 87.9 \$5,140,801 88.0 \$5,741,81 1532 Social Caseworker I - PSB PSB 87.9 \$5,140,801 88.0 \$5,741,81 1532 Social Caseworker I PSB PSB 87.9 \$5,140,801 88.0 \$5,741,81 1532 Social Caseworker II PSB 87.9 \$5,140,801 88.0 \$454,31 1532 Social Caseworker II PSB 87.9 \$5,140,801 88.0 \$454,31 1532 Social Caseworker II PSB 87.9 \$5,140,801 88.0 \$454,31 1532 Social Caseworker II PSB 87.9 \$5,140,801 88.0 \$454,31 1532 Social Caseworker II PSB 87.9 \$1,4429 140.0 \$8,771,31 03 ADMINISTRATIVE CASES - 3130798 25.0 \$198,967 3.0 \$193,66 04 Administrative Assistant I 1 2 5.0 \$198,967 3.0 \$193,66 05 TOTAL BUDGETED SALARIES AND POSITIONS 25.1 \$12,484,995 214.0 \$13,2	0934	Stenographer III	09	1.0	\$31,843	1.0	\$34,029	
SUPERVISORY - 3130796				26.0	\$949,409	24.0	\$1,016,127	
1531 Court Coordinator IV 20 1.0 \$74,847 1533 Social Caseworker III PS3 25.0 \$1,666,595 24.0 \$1,605,80 26.0 \$1,741,442 24.0 \$1,605,80 26.0 \$1,741,442 24.0 \$1,605,80 26.0 \$1,741,442 24.0 \$1,605,80 26.0 \$1,741,442 24.0 \$1,605,80 26.0 \$1,741,442 24.0 \$1,605,80 26.0 \$1,741,442 24.0 \$1,605,80 26.0 \$1,414,40 24.0 \$1,605,80 26.0 \$1,434,042 24.0 \$1,292,01 26.0	02 C <i>F</i>	ASEWORK ACTIVITIES						
1533 Social Caseworker III PS3 25.0 \$1,666,595 24.0 \$1,605,800 26.0 \$1,741,442 24.0 \$1,605,800 26.0 \$1,741,442 24.0 \$1,605,800 26.0 \$1,741,442 24.0 \$1,605,800 26.0 \$1,741,442 24.0 \$1,605,800 26.0 \$1,741,442 24.0 \$1,605,800 26.0 \$1,741,442 24.0 \$1,605,800 26.0 \$1,741,442 24.0 \$1,605,800 26.0 \$1,741,442 24.0 \$1,605,800 26.0 \$1,741,442 24.0 \$1,605,800 26.0 \$1,741,442 24.0 \$1,605,800 26.0 \$1,741,442 24.0 \$1,605,800 26.0 \$1,741,442 24.0 \$1,605,800 26.0 \$1,741,442 24.0 \$1,605,800 26.0 \$1,741,442 24.0 \$1,605,800 26.0 \$1,741,442 24.0 \$1,605,800 27.0 \$1,260,158 21.0 \$1,292,000 27.0 \$379,428 8.0 \$454,300 28.0 \$454,300	01	SUPERVISORY - 3130796						
26.0 \$1,741,442 24.0 \$1,605,80	0511	Court Coordinator IV	20	1.0	\$74,847			
1540 Social Caseworker II - PSB PSB 21.8 \$1,260,158 21.0 \$1,292,07 1541 Social Caseworker I - PSB PSB 21.8 \$1,260,158 21.0 \$1,292,07 1542 Social Caseworker I - PSB PS	1533	Social Caseworker III	PS3	25.0	\$1,666,595	24.0	\$1,605,806	
1540 Social Caseworker II - PSB PSB 21.8 \$1,260,158 21.0 \$1,292,07 1531 Social Caseworker I PSB PSB 28.0 \$1,434,042 23.0 \$1,283,07 1532 Social Caseworker I PSB PS				26.0	\$1,741,442	24.0	\$1,605,806	
1531 Social Caseworker 1 PS1 28.0 \$1,434,042 23.0 \$1,283,01 1539 Social Caseworker 1 - PSB 87.9 \$5,140,801 88.0 \$5,741,81 1532 Social Caseworker 1 PS2 7.0 \$379,428 8.0 \$454,31 144.7 \$8,214,429 140.0 \$8,771,31 144.7 \$8,214,429 140.0 \$8,771,31 144.7 \$8,214,429 140.0 \$1,283,01 144.7 \$8,214,429 140.0 \$8,771,31 144.7 \$8,214,429 140.0 \$1,283,01 144.7 \$8,214,429 140.0 \$8,771,31 144.7 \$8,214,429 140.0 \$1,283,01 144.7 \$8,214,429 140.0 \$1,283,01 144.7 \$8,214,429 140.0 \$1,283,01 144.7 \$8,214,429 140.0 \$1,283,01 144.7 \$1,2	02	CASEWORK ACTIVITIES IN OFFICE AND FIELD - 3130797						
1539 Social Caseworker - PSB 87.9 \$5,140,801 88.0 \$5,741,81 1532 Social Caseworker I PS2 7.0 \$379,428 8.0 \$454,33 144.7 \$8,214,429 140.0 \$8,771,31 144.	1540	Social Caseworker II - PSB	PSB	21.8	\$1,260,158	21.0	\$1,292,075	
1532 Social Caseworker II	1531	Social Caseworker I	PS1	28.0	\$1,434,042	23.0	\$1,283,077	
03 ADMINISTRATIVE CASES - 3130798 0046 Administrative Assistant I 12 5.0 \$198,967 3.0 \$193,62 TOTAL BUDGETED SALARIES AND POSITIONS 225.1 \$12,484,995 214.0 \$13,215,00 TURNOVER ADJUSTMENT (\$61,024) (\$506,600	1539	Social Caseworker I - PSB	PSB	87.9	\$5,140,801	88.0	\$5,741,857	
03 ADMINISTRATIVE CASES - 3130798 0046 Administrative Assistant I 12 5.0 \$198,967 3.0 \$193,62 TOTAL BUDGETED SALARIES AND POSITIONS 225.1 \$12,484,995 214.0 \$13,215,00 TURNOVER ADJUSTMENT (\$61,024) (\$506,600	1532	Social Caseworker II	PS2	7.0	\$379,428	8.0	\$454,377	
03 ADMINISTRATIVE CASES - 3130798 0046 Administrative Assistant I 12 5.0 \$198,967 3.0 \$193,62 5.0 \$198,967 3.0 \$193,62 TOTAL BUDGETED SALARIES AND POSITIONS 225.1 \$12,484,995 214.0 \$13,215,00 TURNOVER ADJUSTMENT (\$61,024) (\$506,600)				144 7	\$8 214 429	140 0		
0046 Administrative Assistant I 12 5.0 \$198,967 3.0 \$193,62 5.0 \$198,967 3.0 \$193,62 TOTAL BUDGETED SALARIES AND POSITIONS 225.1 \$12,484,995 214.0 \$13,215,00 TURNOVER ADJUSTMENT (\$61,024) (\$506,600)	03	ADMINISTRATIVE CASES - 3130798		144.7	ψ 0,214,42 7	140.0	\$0,771,500	
5.0 \$198,967 3.0 \$193,62 TOTAL BUDGETED SALARIES AND POSITIONS 225.1 \$12,484,995 214.0 \$13,215,00 TURNOVER ADJUSTMENT (\$61,024) (\$506,600			12	5.0	\$198.967	3.0	\$193,629	
TOTAL BUDGETED SALARIES AND POSITIONS 225.1 \$12,484,995 214.0 \$13,215,00 TURNOVER ADJUSTMENT (\$61,024) (\$506,600)	3010		12					
TURNOVER ADJUSTMENT (\$61,024) (\$506,600					\$198,967		\$193,629	
	TOTA	L BUDGETED SALARIES AND POSITIONS		225.1	\$12,484,995	214.0	\$13,215,000	
OPERATING FUNDS TOTAL 225.1 \$12.423.971 214.0 \$12.708.40	TURN	OVER ADJUSTMENT		_	(\$61,024)	_	(\$506,600)	
220.1	OPER	ATING FUNDS TOTAL		225.1	\$12,423,971	214.0	\$12,708,400	

PERSONAL SERVICES - SUMMARY OF POSITIONS BY GRADE

Department 313 Social Service

		2007 Appropriation		ROVED OPTED
GRADE	FTE POS.	SALARIES	FTE POS.	SALARIES
PSB	109.7	\$6,400,959	109.0	\$7,033,932
PS3	27.0	\$1,799,649	26.0	\$1,800,010
PS2	7.0	\$379,428	8.0	\$454,377
PS1	28.0	\$1,434,042	23.0	\$1,283,077
24	0.5	\$56,219		\$112,437
23	1.0	\$88,931	1.0	\$92,820
22	2.0	\$148,927	2.0	\$163,304
20	9.0	\$628,962	8.0	\$642,815
18	1.9	\$114,327	2.0	\$110,085
16	2.0	\$99,549	2.0	\$106,551
14	3.0	\$131,467	3.0	\$140,823
13	2.0	\$85,331	1.0	\$79,505
12	7.0	\$269,132	6.0	\$308,641
11	13.0	\$476,753	13.0	\$498,641
09	12.0	\$371,319	10.0	\$387,963
TOTAL BUDGETED SALARIES AND POSITIONS	225.1	\$12,484,995	214.0	\$13,215,000
TURNOVER ADJUSTMENT		(61,024)		(506,600)
OPERATING FUNDS TOTAL	225.1	\$12,423,971	214.0	\$12,708,400

http://www.co.cook.il.us

OVERVIEW

DEPARTMENT MISSION

The mission of the Juvenile Probation and Court Services Department is to serve the welfare of children and their families within a sound framework of public safety. The Department is committed to providing the guidance, structure and services needed by every child under its supervision. In partnership with the community, the Department promotes the healing and recovery of neglected children and directs deliquent children toward reforming their behavior in the context of increased accountability, enhanced community restoration, and expanded personal competencies.

GOALS AND OBJECTIVES

- Expand resources and probation programming in anticipation of the transfer of jurisdiction for 17 yearolds to Juvenile Court.
- Expand and coordinate probation and JTDC programs to reduce the population of the JTDC.
- Expand resources for women and Hispanic minors.

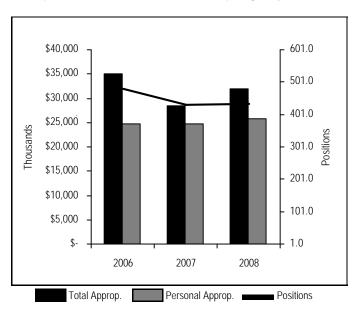
SUMMARY OF OPERATIONS

The Circuit Court of Cook County continues to receive national and state recognition for its leadership in the development of a myriad of cost-effective, communitybased detention alternative programs for minors referred to juvenile court. The court's Juvenile Probation and Court Services Department has developed a continuum of programs in collaboration with community partners that promote positive outcomes for families involved in the juvenile justice system without compromising public safety. The continuum of new and expanded programs include the following: Juvenile Detention Alternative Initiatives (JDAI) - Over the past thirteen (13) years, the department initiated a continuum of community-based detention alternative programs that diverted thousands of minors from the Cook County Juvenile Temporary Detention Center (JTDC) without compromising public safety. As a result, the average daily population in the JTDC has been reduced. This reduction has been accomplished through referrals to programs that are responsive to the individual treatment needs of each minor. The success rate for these innovative programs often exceeds ninety (90) percent. In recognition of the sustained leadership and policy initiatives implemented in recent years, the Circuit Court of Cook County has been designated as a National Juvenile Justice reform site by the Annie E. Casey Foundation. The department continues to host delegations from jurisdictions across

the United States and the world on a regular basis, many of which are considering replication of the court's initiatives. Representatives from the department continue to present multiple workshops at state and national forums on the court's reform initiatives. The Annie E. Casey Foundation has awarded the court several new grants in recent years to fund these outreach efforts. The department has recently received recognition from the Illinois Criminal Justice Information Authority and the American Prosecutors Research Institute for its leadership in developing these Balanced and Restorative Justice Programs.

	Appropriations (\$thousands)					
Fund Category	2006 Adopted	2007 Adopted	2008 Approved & Adopted			
General	35,147.6	28,551.3	31,888.0			
Total	35,147.6	28,551.3	31,888.0			
	Adopted	Adopted	Adopted			
FTE Positions	480.0	431.6	434.0			

^{*} Grants prior to FY2008 can be found in Tab Z of the corresponding fiscal year.



MAJOR ACCOMPLISHMENTS

- The John D. and Catherine T. MacArthur Foundation awarded the department a grant to fund the implementation of administering the MAYSI-2 to all diverted and adjudicated minors.
- All probation staff who provide services that are Title IV-E reimbursable were trained in July 2006.
 Implementation of Title IV-E began August 1, 2006, with Random Moment Sampling (RMS) and new IV-E

http://www.co.cook.il.us

compliant court orders.

- The Fatherhood Initiative implemented a 24-week parenting group for adolescent fathers using the Fatherhood Development Curriculum for Young Fathers (cognitively based curriculum) developed by Non-profit Planning and Community Leadership (NPCL).
- The Pre-employment Program facilitated 11 weeks of job preparation workshops.
- Female-responsive programming was enhanced and expanded through implementation of the Young Women's Lives curriculum and the convening of female-responsive community impact panels and community service projects.
- J.A.C. implemented a Peer Conference [Jury] Program in August 2006.
- Since January 2004, the Juvenile Advisory Council (J.A.C.) has served more than 1,600 minors through its Probation Orientation and Exit Interview Programs.

KEY BUDGET INITIATIVES

- · Historically, the cost of court-ordered inpatient drug treatment services for delinquent minors, including room and board, has been paid from a variety of funding sources other than Cook County, including Medicaid, private insurance, and the Department of Alcohol and Substance Abuse. Education services for these minors, provided while they attend the programs, has been funded by the resident school district of the minor's family, pursuant to 105 ILCS 5/10-20.12a. However, in a decision by the Circuit Court of Lake County, recently affirmed by the Appellate Court, a minor's education services rendered in conjunction with a court-ordered drug treatment placement were deemed to be provided pursuant to the Juvenile Court Act, not under the Illinois School Code, and therefore the minor was deemed a ward of the juvenile court. The effect of this decision would appear to place the burden of funding education for such minors on the parties responsible for the placement decisions - the state circuit courts. Assuming the number of clients remains constant, the county's obligation could be as much as \$3 million per year for current services.
- House Bill 1517, passed by both houses and now in reconciliation, would amend the Juvenile Court Act to transfer jurisdiction for 17 year olds charged with nonfelonies from supervision in the Criminal Division to the Juvenile Justice Division. This legislation, which appears likely to pass, would transfer jurisdiction as

- early as this year according to the House version and July 1, 2008, in the Senate version. Based upon current projections that approximately 10,000 additional delinquency cases would be transferred to the Juvenile Justice Division each year.
- House Bill 236, signed by the governor August 16, 2007, will transfer administrative control of the JTDC to the Chief Judge, effective January 1, 2008. Upon taking control, the court intends to work with the court appointed receiver to systematically overhaul direct and ancillary services for minors to eliminate the Center's past problems.

PROGRAMS

DETENTION SCREENING

This initiative transferred responsibility for screening minors presented for detention by law enforcement from Pretrial Services, an Adult Probation Department Unit, to the Juvenile Probation and Court Services Department. A criteria-based risk assessment instrument was developed.

DETENTION ALTERNATIVES

A continuum of alternatives to secure detention for minors was developed for use by judges during pre-adjudication through post-dispositional stages of proceedings. These include: court notification; community supervision; home confinement; evening reporting centers; Sheriff's Work Alternative Program (S.W.A.P.); electronic monitoring; and staff secure shelters.

JUVENILE DRUG PROGRAM

This expedited treatment program targets minors in the inner city whose arrest evidences drug related issues requiring immediate access to a variety of treatment modalities.

FAMILY REUNIFICATION (R.U.R. UNIT)

This unit focuses on expediting the release of those minors from the Juvenile Temporary Detention Center designated by the court as R.U.R. (Release Upon Request) to a family member or relative. This unit provides early crisis intervention and accesses community-based resources for minors whose families do not come forward to receive them back into their homes.

http://www.co.cook.il.us

JUVENILE SEX OFFENDER UNIT

The objectives of this unit are to provide assessment, treatment, supervision and rehabilitation of minors found delinquent of any sexual offense.

VIOLENCE PREVENTION/INTERVENTION PROGRAM

This diversion program targets minors charged with delinquent acts and proposes options for addressing aggression with appropriate emotional responses. Minors and their families participate in intensive group discussions focusing on breaking the cycle of violence and accessing community-based resources.

STREET DREAMS EMPLOYMENT PROGRAM

This new employment program focuses on developing job readiness skills of minors on probation and facilitating interviews and job placements with public and private sector organizations.

SPECIALIZED SERVICES - SEX ABUSE UNIT

This unit is dedicated exclusively to the service of courtreferred child sexual abuse victims and their families, providing specific therapeutic interventions, specialized intensive casework, advocacy and counseling. These referrals come from both the Child Protection Division and the Juvenile Justice Division.

INTENSIVE PROBATION SERVICES

The Intensive Probation Services (I.P.S.) Division operates community-based supervision programs that are dispositional alternatives to the Department of Corrections and provide accelerated casework for minors diverted away from or out of residential placement

EVENING REPORTING CENTERS

The Juvenile Probation and Court Services Department established an additional evening reporting center exclusively for female minors in 2001.

GIRL'S SHELTER

A shelter exclusively for girls was established as a detention alternative in May 1999. This center increases the capacity of shelter care beds from 20 to 34.

MULTI SYSTEMIC THERAPY (MST)

Multi Systemic Therapy (MST) is a unique, research based, goal oriented, comprehensive treatment program designed to serve multi-problem youth in their home.

JUVENILE ADVISORY COUNCIL (J.A.C.)

J.A.C. is a unique partnership between probation staff and young men and women who are former court clients who work together to develop a client-based perspective on the department's programs and policies.

GIRLS2WOMEN

Begun in 1997, the GIRLS2WOMEN conference is a twice yearly event [spring and fall] for girls on probation. Keynote speakers, workshops and an art therapy project address the needs and interests of female clients. Previous conferences have focused on health, wellness, job readiness, careers, poetry, leadership, arts, education and self-esteem.

BALANCED & RESTORATIVE JUSTICE (BARJ) PROGRAMS

Consistent with the legislative changes outlined in the Juvenile Justice Reform Act of 1998, the Juvenile Probation and Court Services Department developed a mission statement and programming consistent with the principles of Balanced and Restorative Justice. The principles of BARJ include: (1) Promote Public Safety; (2) Accountability and (3) Competency Development

PROJECT REPAY

In 2005, a new community service initiative--Project Repay--was introduced as a pilot program in three delinquency courtrooms. The goal of Project Repay is to create an opportunity for juvenile probationers to simultaneously perform community service while earning monetary restitution credit to compensate the victims of their crimes.

Other programs include: Animal Assisted Therapy Program, Girls Evening Reporting Center, Art Therapy Program, Educational Advocacy Community Service Community Impact Panels Diversion Compliance Programs, Literacy Program

STATISTICS

_			
CRITERIA	2006	2007	2008 E
Active Juvenile Petitions (End of period)	8,321	8,900	8,422
Advocacy (Active cases) *	26	25	17
Complaint Screening (Cases)	23,256	23,400	23,076
Detention Determination	9,031	9,120	8,784
Intensive Probation (Active cases at end of period)	215	210	221

http://www.co.cook.il.us

STATI	STICS		
CRITERIA	2006	2007	2008 E
Field Services (Active cases at end of period)	4,635	4,750	4,627
Court Notification - Avg Daily Notices	49	50	47
Community Outreach Supervision - Avg Daily Population	26	35	31
Home Confinement - Avg Daily Population	122	140	123
Evening Reporting Center - Avg Daily Population	81	110	94
S.W.A.P. (Sheriff's) - Avg Daily Population, weekdays Data Unavailable	5	5	4
Electronic Monitoring - Avg Daily Population	91	100	84
Staff Secure Shelter - Avg Daily Population	19	25	20

*NOTE: Advocacy totals above are for Court Ordered County funded residential placement only.

Advocacy also is responsible for Court ordered residential placements not funded by

 $\stackrel{\bullet}{\text{Cook}} \text{ County (estimated 20 active each month), Multisystemic Therapy (estimated 25}$

active each month), and Educational Advocacy (estimated 60 each month).

ACCOUNT NU	JMBER AND TITLE	2007 EXPENDITURES	07 ADJUSTED APPROPRIATION	APPROVED & ADOPTED	DIFFERENCE
PERSONAL S	ERVICES				
110 / 501010	Salaries and Wages of Regular Employees	23,576,550.13	23,576,550	24,285,300	708,750
120 / 501210	Overtime Compensation	1,850.56	5,500		(5,500)
136 / 501400	Differential Pay	17,180.81	24,500	25,000	500
186 / 501860	Training Programs for Staff Personnel	12,039.95	19,600	10,000	(9,600)
189 / 501950	Allowances Per Collective Bargaining Agreement	81,442.19	117,600	80,000	(37,600)
190 / 501970	Transportation and Other Travel Expenses for Employees	280,321.72	240,500	300,000	59,500
PERSONAL S	ERVICES TOTAL	\$23,969,385.36	\$23,984,250	\$24,700,300	716,050
CONTRACTU	AL SERVICES				
225 / 520260	Postage	20,639.35	20,670	21,000	330
228 / 520280	Delivery Services	1,001.22	980	1,000	20
237 / 520470	Services for Minors or the Indigent	2,083,516.21	2,573,529	2,286,000	(287,529)
240 / 520490	Printing and Publishing	8,263.00	6,860	7,000	140
260 / 520830	Professional and Managerial Services	1,517,832.26	1,524,635	1,373,000	(151,635)
298 / 521310	Special or Cooperative Programs	3,456,125.10	3,450,090	3,915,900	465,810
CONTRACTU	AL SERVICES TOTAL	\$7,087,377.14	\$7,576,764	\$7,603,900	27,136
SUPPLIES AN	ID MATERIALS				
320 / 530100	Wearing Apparel	4,065.49	3,920	800	(3,120)
350 / 530600	Office Supplies	56,110.35	58,808	44,000	(14,808)
353 / 530640	Books, Periodicals, Publications, Archives and Data Services	624.00	980	1,000	20
355 / 530700	Photographic and Reproduction Supplies	16,347.25	15,680	1,300	(14,380)
SUPPLIES AN	ID MATERIALS TOTAL	\$77,147.09	\$79,388	\$47,100	(32,288)
OPERATION A	AND MAINTENANCE				
440 / 540130	Maintenance and Repair of Office Equipment	39.10	1,764	1,000	(764)
444 / 540250	Maintenance and Repair of Automotive Equipment	14,001.80	19,110	10,800	(8,310)
445 / 540290	Operation of Automotive Equipment	44,435.24	48,260	29,000	(19,260)
449 / 540310	Op., Maint. and Repair of Institutional Equipment	22,797.00	32,927	26,200	(6,727)
OPERATION A	AND MAINTENANCE TOTAL	\$81,273.14	\$102,061	\$67,000	(35,061)
RENTAL AND	LEASING				
630 / 550010	Rental of Office Equipment	68,277.00	66,731		(66,731)
630 / 550018	County Wide Canon Photocopier Lease			59,700	59,700
RENTAL AND	LEASING TOTAL	\$68,277.00	\$66,731	\$59,700	(7,031)
CONTINGENO	CY				
819 / 580420	Appropriation Transfer for Corporate Fund/Reimbursement to Corporate Fund	(127,891.71)	(3,300,000)	(590,000)	2,710,000
CONTINGENO	CY TOTAL	(\$127,891.71)	(\$3,300,000)	(\$590,000)	2,710,000
OPERATING I	FUNDS TOTAL	\$31,155,568.02	\$28,509,194	\$31,888,000	3,378,806
New/Rep	placement Capital Equipment Request - 71700326*				
530 / 560510	Office Furnishings and Equipment	67,818.29	67,818		(67,818)
549 / 560610	Vehicle Purchase	122,705.00	122,705	63,000	(59,705)
570 / 560440	Telecommunications Equipment	144,026.88	144,027		(144,027)
579 / 560450	Computer Equipment	5,984.00	10,000		(10,000)
579 / 560452	Computer EquipMinor			252,150	252,150
590 / 567020	Equipment or Improvements Not Otherwise Classified	170,050.00	170,050		(170,050)
NEW/REPLAC	CEMENT CAPITAL EQUIPMENT REQUEST TOTAL	\$510,584.17	\$514,600	\$315,150	(199,450)

^{*} FY2007 Adjusted Appropriation and Expenditures for all capital equipment accounts represent the year-end balance and accummulated charges, respectively from current and previous fiscal years.

			2007 APPROPRIATION		APPROVED & ADOPTED		
JOB C	ODE AND TITLE	GRADE		SALARIES		SALARIES	
01 AD	MINISTRATIVE DIVISION						
01	ADMINISTRATIVE SECTION - 3260767						
1573	Director of Court Services	24	1.0	\$119,964	1.0	\$138,000	
0514	Court Systems Manager	23	1.0	\$89,464		\$71,609	
1572	Deputy Chief Probation Officer	23	1.0	\$91,023	1.0	\$95,628	
0253	Business Manager III	22			1.0	\$68,272	
0618	Legal Systems Analyst	22			1.0	\$88,125	
1578	Probation Officer V	22	2.0	\$169,632			
0050	Administrative Assistant IV	18	1.0	\$60,048			
0512	Court Secretary	17	1.0	\$56,131	1.0	\$58,971	
0046	Administrative Assistant I	12			1.0	\$37,235	
0935	Stenographer IV	11	1.0	\$36,698			
1594	Children's Attendant I	CA1	2.0	\$79,991			
			10.0	\$702,951	6.0	\$557,840	
02	STATISTICAL AND PURCHASING SECTION - 3260768						
1577	Probation Officer IV	20	1.0	\$71,933	1.0	\$75,573	
0050	Administrative Assistant IV	18			1.0	\$55,316	
0649	Judicial Assistant	17	1.0	\$51,577	1.0	\$55,613	
0936	Stenographer V	13	1.0	\$40,976		\$32,954	
0046	Administrative Assistant I	12	1.0	\$40,902	1.0	\$43,404	
0907	Clerk V	11	3.0	\$107,493	3.0	\$114,203	
0935	Stenographer IV	11	2.0	\$72,463	1.0	\$39,312	
0955	Data Entry Operator III	11	1.0	\$38,183	1.0	\$40,519	
0906	Clerk IV	09	7.0	\$223,005	6.0	\$202,637	
0954	Data Entry Operator II	09	1.0	\$29,179	1.0	\$31,585	
1576	Probation Officer III	PS3	1.0	\$68,048	1.0	\$71,145	
2381	Motor Vehicle Driver I	X	2.0	\$121,264	1.0	\$122,928	
			21.0	\$865,023	18.0	\$885,189	
	PAYROLL SECTION - 3260769						
0047	Administrative Assistant II	14	1.0	\$45,342	1.0	\$48,596	
0935	Stenographer IV	11	2.0	\$74,624	2.0	\$79,472	
04	PERSONNEL SECTION - 3260770		3.0	\$119,966	3.0	\$128,068	
	Administrative Assistant I	12	1.0	\$38,820	1.0	\$41,297	
0935		11	1.0		1.0	\$41,247	
0733	Stenographer IV	11	2.0	\$35,277 \$74,097	2.0	\$77,002	
05	LEGAL SECTION - 3260771		2.0	\$14,097	2.0	\$70,339	
4580	Administrative Coordinator III	23	1.0	\$86,204			
			1.0	\$86,204			
	OBATION DIVISION - ADMINISTRATIVE AND SUPPORTIVE SERVICES DIVISION						
	SUPERVISORY AND CLERICAL - 3260772	10	2.0	¢01 004			
0046	Administrative Assistant I	12	2.0	\$81,804			
0954	Data Entry Operator II	09	1.0	\$32,068			
02	TRAINING SECTION - 3260773		3.0	\$113,872			
1578	Probation Officer V	22	1.0	\$78,346	1.0	\$87,559	
1577	Probation Officer IV	20	1.0	\$68,048	1.0	\$71,145	
.011	Clerk V	11		\$36,441		\$38,961	
0907		11	1.0		1.0		

Marie Mari				2007 Appropriation		APPROVED & ADOPTED	
Control Cont	JOB (CODE AND TITLE	GRADE	FTE POS.	SALARIES	FTE POS.	SALARIES
Control Cont				4.0	\$249 356	4.0	\$267 214
Position	03	RECORD LIBRARY - 3260774		1.0	4217,000	1.0	\$207,211
Part	0907	Clerk V	11	2.0	\$70,691	2.0	\$76,468
Marinscalary Resident 18	0906	Clerk IV	09	3.0	\$95,318	3.0	\$101,147
10.00 Matrical and Weststand IV 18 18 18 18 18 18 18 1				5.0	\$166,009	5.0	\$177,615
100	04	STENOGRAPHIC POOL - 3260775					
6907 Clerk V 11 50 \$187,000 \$50 \$198,000 0026 Sharongapher IV 11 40 \$131,400 \$10 \$100 <td>0050</td> <td>Administrative Assistant IV</td> <td>18</td> <td></td> <td></td> <td></td> <td>\$46,998</td>	0050	Administrative Assistant IV	18				\$46,998
6935 Semagapher IV 41 40 \$15,469 40 \$100,669 6955 Date Entry Operator III 10 \$18,155 40 \$108,271 6936 Clear UP 09 40 \$15,655 40 \$158,271 693 Recoragapher III 09 20 \$63,572 20 \$74,616 1002 Telephone Operator II 09 20 \$63,572 20 \$74,616 Application Clear	0046	Administrative Assistant I	12			1.0	\$43,404
6955 Data Entry Operator III 11 1.0 \$38,155 1.0 \$40,519 0006 Derk IV 0.9 4.9 \$14,6357 4.0 \$158,213 1002 Telephone Operator II 0.9 2.0 \$25,372 2.0 \$54,312 1002 PROBATION SERVICES - SPECIALIZED SERVICES DIVISION 10 \$32,309 1.0 \$352,309 1576 Probation Officer III PS 1.0 \$365,20 ************************************	0907	Clerk V	11	5.0	\$187,920	5.0	\$199,822
6006 Clerk IV 09 4.9 \$14,5,57 4.0 \$18,73.7 6014 Demographer III 09 2.0 \$64,517 2.0 \$67,461 102 Telphone Operator III 17,9 \$618,80 10.0 \$32,706 1,10 \$618,80 10.0 \$363,71 \$18,201 5,10 \$618,80 10.0 \$66,521 ************************************	0935	Stenographer IV	11	4.0	\$151,469	4.0	\$160,869
Sering print III 19	0955	Data Entry Operator III	11	1.0	\$38,155	1.0	\$40,519
1002 Toll problem Operator II 09 1.0 \$32,309 1.0 \$34,372 1079 \$818,863 18.0 \$752,176 1576 Probation Officer III PS3 1.0 \$566,521 1576 Probation Officer III PS3 1.0 \$566,521 1578 Probation Officer III 2 \$66,521 1578 Probation Officer III 2 2 2 \$151,277 1.0 \$73,362 2007 Click V 11 2.0 \$152,822 2.0 \$18,066 2008 Elevity Probation Officer IV 11 2.0 \$12,822 2.0 \$18,066 2009 Click V 09 1 \$12,822 2.0 \$18,066 2009 Elevity Probation Officer III 95 0.0 \$1,00 \$13,132 1.0 \$33,334 1576 Probation Officer II PSB PSB 2.4 \$18,735 3.0 \$213,140 1579 Probation Officer II PSB PSB	0906	Clerk IV	09	4.9	\$145,357	4.0	\$158,731
17.9 \$618.86 \$18.0 \$752,176	0934	Stenographer III	09	2.0	\$63,572	2.0	\$67,461
157	1002	Telephone Operator II	09	1.0	\$32,390	1.0	\$34,372
Probation Officer III				17.9	\$618,863	18.0	\$752,176
1570 Probation Officer III PSB 10 866.521 PSB 10 866.521 PSB Probation Officer II PSB PSB 10 866.521 PSB PSB 10 866.522 PSB							
Probation Officer II PSB Postalion Officer II PSB			P C 3	1.0	\$66 521		
Probation Officer V 22 2.0 \$151,277 1.0 \$73,362 0.0 \$72,882 2.0 \$78,085 0.0 \$75,085 0.0 \$75,085 0.0 \$75,085 0.0 \$75,085 0.0 \$75,085 0.0 \$75,085 0.0 \$75,085 0.0 \$75,085 0.0 \$75,085 0.0 \$75,085 0.0 \$75,085 0.0 \$75,085 0.0 \$75,085 0.0 \$75,085 0.0 \$75,085 0.0 0.	1070	Trobandi Gineer iii	1 50				
0907 Clerk V 11 20 \$72,882 20 \$78,066 0935 Slenographer IV 11 1.0 \$36,441 1.0 \$38,953 0906 Clerk IV 09 1.0 \$31,182 1.0 \$325,593 0934 Stenographer III 09 1.0 \$31,182 1.0 \$33,334 1576 Probation Officer II PS3 0.8 \$54,438 1.0 \$71,145 1575 Probation Officer II PS2 1.0 \$51,374 1579 Probation Officer II - PSB 2.4 \$118,735 3.0 \$213,140 1570 Probation Officer II - PSB 2.6 \$121,781 2.0 \$164,885 1570 Probation Officer II - PSB 2.0 \$39,695 \$12 \$13,000 \$164,885 1576 Probation Officer II - PSB 1.0 \$39,695 \$12 \$14,000 \$14,000 \$14,000 \$14,000 \$14,000 \$14,000 \$14,000 \$14,000 \$14,000 \$14,000 \$14,000	02	ADVOCACY UNIT - 3260777		1.0	ψ00,521		
0907 Clerk V 11 20 \$72,882 20 \$78,066 0935 Slenographer IV 11 1.0 \$36,441 1.0 \$38,953 0906 Clerk IV 09 1.0 \$31,182 1.0 \$325,593 0934 Stenographer III 09 1.0 \$31,182 1.0 \$33,334 1576 Probation Officer II PS3 0.8 \$54,438 1.0 \$71,145 1575 Probation Officer II PS2 1.0 \$51,374 1579 Probation Officer II - PSB 2.4 \$118,735 3.0 \$213,140 1570 Probation Officer II - PSB 2.6 \$121,781 2.0 \$164,885 1570 Probation Officer II - PSB 2.0 \$39,695 \$12 \$13,000 \$164,885 1576 Probation Officer II - PSB 1.0 \$39,695 \$12 \$14,000 \$14,000 \$14,000 \$14,000 \$14,000 \$14,000 \$14,000 \$14,000 \$14,000 \$14,000 \$14,000	1578	Probation Officer V	22	2.0	\$151,277	1.0	\$73.362
0935 Stenographer IV 11 1.0 \$36,441 1.0 \$33,539 0906 Clerk IV 09 1.0 \$32,539 0934 Stenographer III 09 1.0 \$31,182 1.0 \$33,434 1576 Probation Officer III PS3 0.8 \$54,48 1.0 \$571,145 1576 Probation Officer II - PSB 2.4 \$118,735 3.0 \$213,140 1570 Probation Officer II - PSB 2.6 \$121,781 2.0 \$16,485 1570 Probation Officer II - PSB 2.6 \$121,781 2.0 \$16,498 1570 Probation Officer II - PSB 2.6 \$121,781 2.0 \$16,498 1570 Probation Officer III - PSB 1.0 \$39,695 *** *** 1570 Probation Officer II - PSB 2.0 \$31,498 *** *** *** *** *** *** *** *** *** *** *** *** *** *** *** ***	0907	Clerk V	11				
0906 Clerk IV 09 1.0 \$33,539 0934 Stenographer III 09 1.0 \$31,182 1.0 \$33,434 1576 Probation Officer II PS3 0.8 \$\$4,438 1.0 \$71,145 1575 Probation Officer II PSB 2.4 \$118,735 3.0 \$213,140 1579 Probation Officer II - PSB PSB 2.4 \$118,735 3.0 \$213,140 1570 Probation Officer II - PSB PSB 2.6 \$121,781 2.0 \$166,485 1570 Probation Officer II - PSB 12 \$12,781 2.0 \$166,485 1570 Probation Officer III - PSB 12 \$39,695 \$12,781 2.0 \$166,485 1570 Probation Officer II - PSB 10 \$39,695 \$39,695 \$44,664 \$39,695 \$44,664 \$44,664 \$44,664 \$44,664 \$44,664 \$44,664 \$44,664 \$44,664 \$44,664 \$44,664 \$44,664 \$44,664 \$44,664 \$44,664 \$	0935	Stenographer IV	11	1.0	\$36,441	1.0	\$38,953
1576 Probation Officer III PS3 0.8 \$54,438 1.0 \$71,145 1575 Probation Officer II PS5 Probation Officer II PS6 Probation Officer II PS8 Probation Officer I PS8 PS8 Probation Officer I PS8 PS8 PS8 PS8 PS8 PS8	0906		09			1.0	\$32,539
1575 Probation Officer I PSB	0934	Stenographer III	09	1.0	\$31,182	1.0	\$33,434
Probation Officer I - PSB	1576	Probation Officer III	PS3	0.8	\$54,438	1.0	\$71,145
Probation Officer II - PSB	1575	Probation Officer II	PS2			1.0	\$51,374
11.8 \$586,736 13.0 \$761,498	1569	Probation Officer I - PSB	PSB	2.4	\$118,735	3.0	\$213,140
Note	1570	Probation Officer II - PSB	PSB	2.6	\$121,781	2.0	\$169,485
0046 Administrative Assistant I 12 1.0 \$39,695 1576 Probation Officer III PS3 1.0 \$70,783 1570 Probation Officer III - PSB PSB 1.0 \$44,664 3.0 \$155,142 Probation Officer III - PSB PSB 1.0 \$44,664 Probation Officer III 1575 Probation Officer III PS3 2.0 \$141,705 1575 Probation Officer I - PSB PSB 1.0 \$60,926 2.0 \$115,360 1570 Probation Officer I - PSB PSB 1.0 \$63,384 9.0 \$5541,385 1576 Probation Officer I - PSB PSB 1.0 \$63,384 9.0 \$5541,385 1578 Probation Officer V 22 1.0 \$91,061 1578 Probation Officer III PS3 1.0 \$70,783 1.0 \$74,005 1579 Probation Officer II - PSB PSB 1.0 \$60,926 1.0 \$63,696 1570 Probation Officer II - PSB PSB 1.0 \$60,926 1.0 \$63,696 1570 Probation Officer II - PSB PSB 1.0 \$60,926 1				11.8	\$586,736	13.0	\$761,498
1576 Probation Officer III PS3 1.0 \$70,783 1570 Probation Officer II - PSB PSB 1.0 \$44,664 3.0 \$155,142 04 GROUP WORK SECTION - 3260779 1576 Probation Officer III PS3 2.0 \$141,705 1575 Probation Officer II PS2 1.0 \$54,919 1569 Probation Officer II - PSB PSB 1.0 \$60,926 2.0 \$115,360 1570 Probation Officer II - PSB PSB 1.0 \$63,384 9.0 \$541,385 05 COMMUNITY SERVICE MONITORING - 3260780 22 1.0 \$91,061 1576 Probation Officer II PS3 1.0 \$70,783 1.0 \$74,005 1569 Probation Officer I - PSB PSB 1.0 \$60,926 1.0 \$63,696 1570 Probation Officer II - PSB PSB 1.0 \$587,249 5.0 \$315,604							
1570 Probation Officer II - PSB 1.0 \$44,664							
Name							
64 GROUP WORK SECTION - 3260779 1576 Probation Officer III PS3 2.0 \$141,705 1575 Probation Officer II PS2 1.0 \$54,919 1569 Probation Officer I - PSB 1.0 \$60,926 2.0 \$115,360 1570 Probation Officer II - PSB 1.0 \$63,384 9.0 \$541,385 O5 COMMUNITY SERVICE MONITORING - 3260780 1578 Probation Officer V 22 1.0 \$91,061 1576 Probation Officer III PS3 1.0 \$70,783 1.0 \$74,005 1569 Probation Officer I - PSB PSB 1.0 \$60,926 1.0 \$63,696 1570 Probation Officer I - PSB PSB 1.0 \$60,926 1.0 \$63,696 1570 Probation Officer II - PSB PSB 1.0 \$60,926 1.0 \$63,696 1570 Probation Officer II - PSB PSB 1.0 \$587,249 5.0 \$315,604	1570	Probation Officer II - PSB	PSB				
1576 Probation Officer III PS3 2.0 \$141,705 1575 Probation Officer II PS2 1.0 \$54,919 1569 Probation Officer II - PSB PSB 1.0 \$60,926 2.0 \$115,360 1570 Probation Officer II - PSB PSB 1.0 \$63,384 9.0 \$541,385 05 COMMUNITY SERVICE MONITORING - 3260780 2 1.0 \$91,061 1578 Probation Officer II PS3 1.0 \$70,783 1.0 \$74,005 1569 Probation Officer I - PSB PSB 1.0 \$60,926 1.0 \$63,696 1570 Probation Officer I - PSB PSB 1.0 \$587,249 5.0 \$315,604	0.4	CROUD WORK CECTION 22/0770		3.0	\$155,142		
1575 Probation Officer II PS2 1.0 \$54,919 1569 Probation Officer I - PSB PSB 1.0 \$60,926 2.0 \$115,360 1570 Probation Officer II - PSB PSB 1.0 \$63,384 9.0 \$541,385 O5 COMMUNITY SERVICE MONITORING - 3260780 1578 Probation Officer V 22 1.0 \$91,061 1576 Probation Officer III PS3 1.0 \$70,783 1.0 \$74,005 1569 Probation Officer I - PSB PSB 1.0 \$60,926 1.0 \$63,696 1570 Probation Officer II - PSB PSB 1.0 \$587,249 5.0 \$315,604			DC3			2.0	¢1./1.70E
1569 Probation Officer I - PSB PSB 1.0 \$60,926 2.0 \$115,360 1570 Probation Officer II - PSB PSB 1.0 \$63,384 9.0 \$541,385 COMMUNITY SERVICE MONITORING - 3260780 1578 Probation Officer V 22 1.0 \$91,061 1576 Probation Officer III PS3 1.0 \$70,783 1.0 \$74,005 1569 Probation Officer I - PSB PSB 1.0 \$60,926 1.0 \$63,696 1570 Probation Officer II - PSB PSB 1.0 \$587,249 5.0 \$315,604							
1570 Probation Officer II - PSB 1.0 \$63,384 9.0 \$541,385 20 \$124,310 14.0 \$853,369 05 COMMUNITY SERVICE MONITORING - 3260780 1578 Probation Officer V 22 1.0 \$91,061 1576 Probation Officer III PS3 1.0 \$70,783 1.0 \$74,005 1569 Probation Officer I - PSB PSB 1.0 \$60,926 1.0 \$63,696 1570 Probation Officer II - PSB PSB 10.0 \$587,249 5.0 \$315,604				1.0	\$40.024		
05 COMMUNITY SERVICE MONITORING - 3260780 2.0 \$124,310 14.0 \$853,369 1578 Probation Officer V 22 1.0 \$91,061 1576 Probation Officer III PS3 1.0 \$70,783 1.0 \$74,005 1569 Probation Officer I - PSB 1.0 \$60,926 1.0 \$63,696 1570 Probation Officer II - PSB 10.0 \$587,249 5.0 \$315,604							
COMMUNITY SERVICE MONITORING - 3260780 1578 Probation Officer V 22 1.0 \$91,061 1576 Probation Officer III PS3 1.0 \$70,783 1.0 \$74,005 1569 Probation Officer I - PSB 1.0 \$60,926 1.0 \$63,696 1570 Probation Officer II - PSB 10.0 \$587,249 5.0 \$315,604	1370	Flubation Officer II - F3b	130				
1578 Probation Officer V 22 1.0 \$91,061 1576 Probation Officer III PS3 1.0 \$70,783 1.0 \$74,005 1569 Probation Officer I - PSB 1.0 \$60,926 1.0 \$63,696 1570 Probation Officer II - PSB 10.0 \$587,249 5.0 \$315,604	05	COMMUNITY SERVICE MONITORING - 3260780		2.0	\$124,31U	14.0	4003,309
1576 Probation Officer III PS3 1.0 \$70,783 1.0 \$74,005 1569 Probation Officer I - PSB PSB 1.0 \$60,926 1.0 \$63,696 1570 Probation Officer II - PSB PSB 10.0 \$587,249 5.0 \$315,604			22			1.0	\$91,061
1569 Probation Officer I - PSB 1.0 \$60,926 1.0 \$63,696 1570 Probation Officer II - PSB 10.0 \$587,249 5.0 \$315,604				1.0	\$70,783		
1570 Probation Officer II - PSB PSB 10.0 \$587,249 5.0 \$315,604							
				12.0	\$718,958	8.0	\$544,366

			2007 APPROPRIATION		APPROVED & ADOPTED	
JOB 0	CODE AND TITLE	GRADE		SALARIES		SALARIES
04 PF	ROBATION SERVICES - COMPLAINT DIVISION					
	SUPERVISORY AND CLERICAL - 3260781					
0046	Administrative Assistant I	12	3.0	\$121,108	2.0	\$119,144
			3.0	\$121,108	2.0	\$119,144
02	COMPLAINT SCREENING - 3260782		3.0	\$121,100	2.0	\$117,1 44
1577	Probation Officer IV	20	1.0	\$68,048		
0907	Clerk V	11	2.9	\$108,164	3.0	\$118,792
0935	Stenographer IV	11	2.0	\$75,077	2.0	\$79,831
0906	Clerk IV	09	1.0	\$32,068	1.0	\$34,029
1576	Probation Officer III	PS3	2.0	\$138,831	3.0	\$214,699
1569	Probation Officer I - PSB	PSB	2.0	\$116,452	2.0	\$93,392
1570	Probation Officer II - PSB	PSB	11.0	\$639,760	11.0	\$753,430
			21.9	\$1,178,400	22.0	\$1,294,173
02	ADJUDICATION SECTION - 3260783		21.9	\$1,170,400	22.0	\$1,294,173
1578	Probation Officer V	22	1.0	\$86,674	1.0	\$91,061
0051	Administrative Assistant V	20	1.0	\$68,160	1.0	\$72,354
0046	Administrative Assistant V Administrative Assistant I	12	1.0	\$39,695	1.0	\$12,334
0907	Clerk V	11	3.0	\$107,493	2.0	\$110,025
0935	Stenographer IV	11	1.0	\$36,920	1.0	\$39,312
0955	Data Entry Operator III	11	2.0	\$76,338	2.0	\$81,038
0906	Clerk IV	09	1.0	\$32,068	1.0	\$34,029
0934	Stenographer III	09	2.0	\$64,136	2.0	\$68,058
1576	Probation Officer III	PS3	1.0	\$70,783	2.0	\$143,554
1575	Probation Officer II	PS2	2.0	\$96,544	2.0	ψ110,001
1569	Probation Officer I - PSB	PSB	2.0	\$121,852	3.0	\$237,784
1570	Probation Officer II - PSB	PSB	7.0	\$389,738	7.0	\$412,222
			24.0	\$1,190,401	22.0	\$1,289,437
05 PF	ROBATION SERVICES - FIELD FORCE DIVISION		24.0	φ1,170, 4 01	22.0	\$1,207,437
	SUPERVISORY AND CLERICAL SECTION - 3260784					
0936	Stenographer V	13	1.0	\$40,588		\$32,954
0046	Administrative Assistant I	12	5.0	\$195,088	7.0	\$297,100
0907	Clerk V	11	4.0	\$151,441	4.0	\$160,869
0935	Stenographer IV	11	4.0	\$145,314	5.0	\$196,888
0955	Data Entry Operator III	11	1.0	\$28,452	1.0	\$39,312
0906	Clerk IV	09	4.0	\$125,098	4.0	\$133,418
0934	Stenographer III	09	2.0	\$64,780	2.0	\$68,744
0954	Data Entry Operator II	09			1.0	\$34,029
			21.0	\$750,761	24.0	\$963,314
02	FIELD FORCE SECTION - 3260785		21.0	Ψ700,701	21.0	Ψ700,011
1578	Probation Officer V	22	3.0	\$243,176	4.0	\$358,092
1112	Systems Analyst III	20	1.0	\$69,828	1.0	ψ000,072
1577	Probation Officer IV	20	3.0	\$219,141	5.0	\$354,474
0649	Judicial Assistant	17	1.3	\$73,381	2.0	\$107,980
1576	Probation Officer III	PS3	31.4	\$2,128,894	27.0	\$1,993,149
1575	Probation Officer II	PS2	6.0	\$302,516	5.0	\$261,297
1569	Probation Officer I - PSB	PSB	58.5	\$3,419,325	52.0	\$3,262,672
1570	Probation Officer II - PSB	PSB	86.1	\$4,973,211	82.0	\$5,110,510
1574	Probation Officer I	PS1	4.0	\$223,547	4.0	\$236,372
1567	Adult Probation Officer - PSB	PSB	4.0	\$225,794	4.0	\$236,972
		×-				
			198.3	\$11,878,813	185.0	\$11,921,518

			2007 APPROPRIATION		APPROV N & ADOPT	
JOB (CODE AND TITLE	GRADE	FTE POS.	SALARIES	FTE POS.	SALARIES
03	MONITORING GUARDIANSHIPS - 3260786					
0291	Administrative Analyst I	17			2.0	\$87,752
0649	Judicial Assistant	17	4.0	\$183,500		
1576	Probation Officer III	PS3	1.0	\$70,783		\$52,410
1569	Probation Officer I - PSB	PSB	3.0	\$179,274	3.0	\$187,428
1570	Probation Officer II - PSB	PSB	1.0	\$56,522	1.0	\$59,093
			9.0	\$490,079	6.0	\$386,683
	ROBATION SERVICES - INTENSIVE SERVICES					
	SUPERVISORY AND CLERICAL - 3260788	10	4.0	# 40,000	0.0	* 0.4.004
0046	Administrative Assistant I	12	1.0	\$40,902	2.0	\$86,808
0934	Stenographer III	09	1.0	\$30,385	1.0	\$33,089
02	INTENSIVE PROBATION SUPERVISION - 3260789		2.0	\$71,287	3.0	\$119,89
1578	Probation Officer V	22			1.0	\$88,411
1577	Probation Officer IV	20	1.0	\$69,828	1.0	φ00,411
0046	Administrative Assistant I	12	1.0	\$40,902	1.0	\$32,336
1576	Probation Officer III	PS3	2.0	\$136,096	3.0	\$194,700
1575	Probation Officer II	PS2	5.0	\$130,090	5.0	\$289,833
1569	Probation Officer I - PSB	PSB	2.0	\$119,586	3.0	\$189,258
1570	Probation Officer II - PSB	PSB	11.0	\$637,080	15.0	\$905,792
1370	Trobation Officer II - 1 3b	1 30	22.0		28.0	
03	HOME CONFINEMENT - 3260790		22.0	\$1,278,164	20.0	\$1,700,330
0046	Administrative Assistant I	12			1.0	\$32,336
1576	Probation Officer III	PS3	2.0	\$134,569	4.0	\$264,249
1575	Probation Officer II	PS2	2.0	\$110,447	3.0	\$175,878
1570	Probation Officer II - PSB	PSB	4.0	\$202,997	9.0	\$479,802
			8.0	\$448,013	17.0	\$952,265
04	PRE-TRIAL SUPERVISION - 3260791					
0649	Judicial Assistant	17	1.0	\$46,816		
1576	Probation Officer III	PS3	1.0	\$66,521		
1570	Probation Officer II - PSB	PSB	5.6	\$295,165	1.0	\$47,357
			7.6	\$408,502	1.0	\$47,357
	DETENTION SCREENING - 3260792					
1578	Probation Officer V	22	4.0	470.005	1.0	\$88,411
1577	Probation Officer IV	20	1.0	\$70,285		
0046	Administrative Assistant I	12			1.0	\$32,336
0907	Clerk V	11	1.0	\$36,907	1.0	\$39,312
0935	Stenographer IV	11	4.0	# (0 0 E 0	1.0	\$39,312
1576	Probation Officer III	PS3	1.0	\$60,858	4.0	\$251,237
1569	Probation Officer I - PSB	PSB	4.5	¢250.25/	1.0	\$63,696
1570	Probation Officer II - PSB	PSB	4.5	\$259,256	11.0	\$651,025
0673	Pretrial Officer II - PSB	PSB	3.5	\$212,996	4.0	\$237,784
08 CL	LINICAL SERVICES		11.0	\$640,302	24.0	\$1,403,113
01	CLINICAL SERVICES - 3260801					
1619	Psychologist III (Licensed)-Forensic Services	22	3.6	\$263,934	5.0	\$377,084
1607	Clinical Psychologist III	21	0.5	\$32,801	1.0	\$66,652
0051	Administrative Assistant V	20	1.0	\$71,933	1.0	\$75,573
0510	Court Coordinator III	18	1.0	\$56,541	1.0	\$59,401
0907	Clerk V	11	1.0	\$36,706	1.0	\$40,519

		APPROPRIATION & ADO FTE POS. SALARIES FTE POS. S 7.1 \$461,915 9.0 431.6 \$23,565,753 434.0 (\$109,449) ((PROVED DOPTED		
JOB CODE AND TITLE	GRADE	FTE POS.	SALARIES	FTE POS.	SALARIES
		7.1	\$461,915	9.0	\$619,229
TOTAL BUDGETED SALARIES AND POSITIONS		431.6	\$23,565,753	434.0	\$25,822,200
TURNOVER ADJUSTMENT			(\$109,449)		(\$1,536,900)
OPERATING FUNDS TOTAL		431.6	\$23,456,304	434.0	\$24,285,300

PERSONAL SERVICES - SUMMARY OF POSITIONS BY GRADE

		2007 Opriation	APPROVED & ADOPTED	
GRADE	FTE POS.	SALARIES	FTE POS.	SALARIES
X	2.0	\$121,264	1.0	\$122,928
PSB	224.2	\$12,906,673	231.0	\$14,346,887
PS3	47.2	\$3,204,429	49.0	\$3,541,547
PS2	15.0	\$784,179	15.0	\$833,301
PS1	4.0	\$223,547	4.0	\$236,372
CA1	2.0	\$79,991		
24	1.0	\$119,964	1.0	\$138,000
23	3.0	\$266,691	1.0	\$167,237
22	12.6	\$993,039	17.0	\$1,411,438
21	0.5	\$32,801	1.0	\$66,652
20	11.0	\$777,204	9.0	\$649,119
18	2.0	\$116,589	2.0	\$161,715
17	8.3	\$411,405	6.0	\$310,316
14	1.0	\$45,342	1.0	\$48,596
13	2.0	\$81,564		\$65,908
12	16.0	\$638,916	18.0	\$765,400
11	47.9	\$1,761,549	47.0	\$1,889,436
09	31.9	\$1,000,606	31.0	\$1,067,302
TOTAL BUDGETED SALARIES AND POSITIONS	431.6	\$23,565,753	434.0	\$25,822,200
TURNOVER ADJUSTMENT		(109,449)		(1,536,900)
OPERATING FUNDS TOTAL	431.6	\$23,456,304	434.0	\$24,285,300



ACCOUNT NUMBER AND TITLE	2007 EXPENDITURES	07 ADJUSTED APPROPRIATION	APPROVED & ADOPTED	DIFFERENCE
PERSONAL SERVICES				
110 / 501010 Salaries and Wages of Regular Employees	18,184,296.94	18,184,297		(18,184,297)
120 / 501210 Overtime Compensation	4,959,743.48	4,959,743		(4,959,743)
129 / 501300 Salaries and Wages of Seasonal Work Employees	80.00			
130 / 501320 Salaries and Wages of Extra Employees	22,126.96			
136 / 501400 Differential Pay	8,067.43			
189 / 501950 Allowances Per Collective Bargaining Agreement	59,017.85	59,018		(59,018)
190 / 501970 Transportation and Other Travel Expenses for Employees	432.02			
PERSONAL SERVICES TOTAL	\$23,233,764.68	\$23,203,058	_	(23,203,058)
CONTRACTUAL SERVICES				
215 / 520050 Scavenger Services	52,396.04	58,800		(58,800)
225 / 520260 Postage	1,092.45			
235 / 520390 Contractual Maintenance Services	3,400.00	3,400		(3,400)
240 / 520490 Printing and Publishing	516.00			
260 / 520830 Professional and Managerial Services		(16,000)		16,000
275 / 521120 Registry Services	17,400.00			
CONTRACTUAL SERVICES TOTAL	\$74,804.49	\$46,200	_	(46,200)
SUPPLIES AND MATERIALS				
310 / 530010 Food Supplies	1,183,979.43	1,166,705		(1,166,705)
330 / 530160 Household, Laundry, Cleaning and Personal Care Supplies	26,454.59			
350 / 530600 Office Supplies	6,486.66			
353 / 530640 Books, Periodicals, Publications, Archives and Data Services	1,915.50			
360 / 530790 Medical, Dental, and Laboratory and Supplies	6,850.66			
388 / 531650 Computer Operation Supplies	2,171.66			
SUPPLIES AND MATERIALS TOTAL	\$1,227,858.50	\$1,166,705		(1,166,705)
OPERATION AND MAINTENANCE				
445 / 540290 Operation of Automotive Equipment	2,717.88			
449 / 540310 Op., Maint. and Repair of Institutional Equipment	117.50			
OPERATION AND MAINTENANCE TOTAL	\$2,835.38		_	
RENTAL AND LEASING				
630 / 550010 Rental of Office Equipment	27,311.00	28,279		(28,279)
RENTAL AND LEASING TOTAL	\$27,311.00	\$28,279		(28,279)
CONTINGENCY				
819 / 580420 Appropriation Transfer for Corporate Fund/Reimbursement to Corporate Fund	(703,927.00)	(340,108)		340,108
CONTINGENCY TOTAL	(\$703,927.00)	(\$340,108)		340,108
OPERATING FUNDS TOTAL	\$23,862,647.05	\$24,104,134		(24,104,134)
New/Replacement Capital Equipment Request - 71700440*				
521 / 560420 Institutional Equipment	504,721.84	572,590		(572,590)
530 / 560510 Office Furnishings and Equipment	51,611.90	137,172		(137,172)
540 / 560430 Medical, Dental and Laboratory Equipment	41,630.51	111,034		(111,034)
549 / 560610 Vehicle Purchase	27,895.00	27,895		(27,895)
579 / 560450 Computer Equipment	148,470.95	239,419		(239,419)
590 / 567020 Equipment or Improvements Not Otherwise Classified	13,643.25	15,538		(15,538)
NEW/REPLACEMENT CAPITAL EQUIPMENT REQUEST TOTAL	\$787,973.45	\$1,103,648		(1,103,648)

^{*} FY2007 Adjusted Appropriation and Expenditures for all capital equipment accounts represent the year-end balance and accummulated charges, respectively from current and previous fiscal years.

		2007 APPROPRIATION		APPROVED & ADOPTED	
JOB CODE AND TITLE	GRADE		SALARIES		SALARIES
01 OFFICE OF THE TRANSITIONAL ADMINISTRATOR					
01 ADMINISTRATION AND SUPPORT SERVICES - 4400630					
1589 Superintendent-Juvenile Temporary Detention Center	24	1.0	\$124,372		
4624 Director of Community Outreach Program	24	1.0	\$85,428		
1590 Assistant Superintendent-Juvenile Temporary Detention Center	24	1.0	\$91,711		
0716 Personnel Analyst IV	19	1.0	\$62,995		
0050 Administrative Assistant IV	18	5.0	\$280,103		
1111 Systems Analyst II	18	1.0	\$48,062		
0291 Administrative Analyst I	17	2.0	\$102,303		
0048 Administrative Assistant III	16	1.0	\$46,896		
0047 Administrative Assistant II	14	1.0	\$43,346		
0046 Administrative Assistant I	12	1.0	\$35,406		
0907 Clerk V	11	1.0	\$33,098		
2381 Motor Vehicle Driver I	X	1.0	\$60,632		
		17.0	\$1,014,352		
02 INTAKE SECTION					
01 ADMITTING CHILDREN - 4400631					
1514 Caseworker IV	17	7.0	\$387,138		
1513 Caseworker III	16	11.0	\$564,227		
1085 Caseworker II (JTDC)	15	7.0	\$321,409		
		25.0	\$1,272,774		
04 PROGRAM AND PROFESSIONAL SERVICES					
01 PROGRAMS ADMINISTRATION AND SUPPORT SERVICES - 4400634					
2161 Laundry Worker II	X07	1.6	\$43,701		
		1.6	\$43,701		
05 OFFICE OF GOVERNMENT AND LABOR RELATIONS					
01 GOVERNMENT AND LABOR - 4400635					
2161 Laundry Worker II	X07	0.9	\$24,744		
2142 Housekeeper II	X08	1.0	\$36,403		
		1.9	\$61,147		
06 RESIDENT DAILY LIFE					
01 SUPERVISING CHILDREN - 4400636					
1598 Supervisor of Juvenile Detention Counselor	CA4	12.5	\$685,613		
1624 Recreational Worker II	CA2	11.5	\$506,491		
1593 Juvenile Detention Counselor III	CA3	14.0	\$756,155		
1592 Juvenile Detention Counselor II	CA2	268.1	\$11,638,916		
1622 Recreational Supervisor	CA4	0.5	\$21,441		
2016 Barber	X03	1.0	\$32,983		
		307.6	\$13,641,599		
02 DAILY LIFE ADMINISTRATION AND SUPPORT SERVICES - 4400637					
1592 Juvenile Detention Counselor II	CA2	18.0	\$771,818		
		18.0	\$771,818		
07 FOOD SECTION 01 PREPARATION OF MEALS - 4400638					
01 PREPARATION OF MEALS - 4400638	10	0.5	¢20.0E1		
2138 Dietitian III	18	0.5	\$28,851		
1116 Food Service Supervisor	11	0.5	\$16,458		
213.1 Food Service Worker I	X07	4.0	\$110,309		
2124 Cook II	X04	2.5	\$89,920		
		7.5	\$245,538		

		2007 Appropriation		APPROVED & ADOPTED	
JOB CODE AND TITLE	GRADE	FTE POS.	SALARIES	FTE POS.	SALARIES
08 PAYROLL, PURCHASING, AND PROCUREMENT					
01 PAYROLL DEPARTMENT - 4400639					
2422 Custodial Worker II	X05	9.0	\$295,746		
2423 Custodial Worker III	X06	1.0	\$37,958		
		10.0	\$333,704		
02 PURCHASING DEPARTMENT - 4400640					
2442 Security Officer/JTDC	11	19.0	\$657,608		
		19.0	\$657,608		
09 HEALTH SERVICES					
01 HEALTH DIVISION - 4400641					
1590 Assistant Superintendent-Juvenile Temporary Detention Center	24		\$1		
			\$1		
TOTAL BUDGETED SALARIES AND POSITIONS		407.6	\$18,042,242		
TURNOVER ADJUSTMENT			(\$224,079)		
OPERATING FUNDS TOTAL		407.6	\$17,818,163		

PERSONAL SERVICES - SUMMARY OF POSITIONS BY GRADE

GRADE		2007 APPROPRIATION		APPROVED & ADOPTED	
		SALARIES	FTE POS.	SALARIES	
ZZ					
X08	1.0	\$36,403			
X07	6.5	\$178,754			
X06	1.0	\$37,958			
X05	9.0	\$295,746			
X04	2.5	\$89,920			
X03	1.0	\$32,983			
X	1.0	\$60,632			
CA4	13.0	\$707,054			
CA3	14.0	\$756,155			
CA2	297.6	\$12,917,225			
24	3.0	\$301,512			
23					
22					
21					
20					
19	1.0	\$62,995			
18	6.5	\$357,016			
17	9.0	\$489,441			
16	12.0	\$611,123			
15	7.0	\$321,409			
14	1.0	\$43,346			
12	1.0	\$35,406			
11	20.5	\$707,164			
09					
TOTAL BUDGETED SALARIES AND POSITIONS	407.6	\$18,042,242			
TURNOVER ADJUSTMENT		(224,079)			
OPERATING FUNDS TOTAL	407.6	\$17,818,163			

Department 531 Circuit Court - Illinois Dispute Resolution Fund

ACCOUNT NUMBER AND TITLE	2007 EXPENDITURES	07 ADJUSTED APPROPRIATION	APPROVED & ADOPTED	DIFFERENCE
CONTINGENCY				
818 / 580033 Reimbursement to Designated Fund	200,000.00	200,000	200,000	
CONTINGENCY TOTAL	\$200,000.00	\$200,000	\$200,000	
OPERATING FUNDS TOTAL	\$200,000.00	\$200,000	\$200,000	

Department 532 Adult Probation/Probation Service Fee Fund

ACCOUNT NUMBER AND TITLE	2007 EXPENDITURES	07 ADJUSTED APPROPRIATION	APPROVED & ADOPTED	DIFFERENCE
PERSONAL SERVICES				
183 / 501770 Seminars for Professional Employees			20,000	20,000
186 / 501860 Training Programs for Staff Personnel	24,710.00	55,000	110,000	55,000
190 / 501970 Transportation and Other Travel Expenses for Employees	7,814.12	25,000	30,000	5,000
PERSONAL SERVICES TOTAL	\$32,524.12	\$80,000	\$160,000	80,000
CONTRACTUAL SERVICES				
225 / 520260 Postage	5,000.00	5,000	25,000	20,000
237 / 520470 Services for Minors or the Indigent	24,900.00	26,000	26,000	
240 / 520490 Printing and Publishing	331.20	5,000	30,000	25,000
260 / 520830 Professional and Managerial Services	554,265.50	557,233	988,800	431,567
272 / 521050 Medical Consultation Services	589,545.10	715,000	767,000	52,000
278 / 521200 Laboratory Related Services	249,225.00	313,000	300,000	(13,000)
CONTRACTUAL SERVICES TOTAL	\$1,423,266.80	\$1,621,233	\$2,136,800	515,567
SUPPLIES AND MATERIALS				
350 / 530600 Office Supplies	47,623.15	75,000	130,000	55,000
353 / 530640 Books, Periodicals, Publications, Archives and Data Services	21,958.30	28,000	30,000	2,000
355 / 530700 Photographic and Reproduction Supplies	19,970.40	20,000	25,000	5,000
388 / 531650 Computer Operation Supplies	3,258.00	5,000	5,000	
SUPPLIES AND MATERIALS TOTAL	\$92,809.85	\$128,000	\$190,000	62,000
OPERATION AND MAINTENANCE				
440 / 540130 Maintenance and Repair of Office Equipment	2,071.22	4,500		(4,500)
OPERATION AND MAINTENANCE TOTAL	\$2,071.22	\$4,500		(4,500)
CAPITAL OUTLAY				
530 / 560510 Office Furnishings and Equipment			2,500	2,500
549 / 560610 Vehicle Purchase	39,806.21	41,000	160,000	119,000
579 / 560450 Computer Equipment	-	4,031	4,800	769
CAPITAL OUTLAY TOTAL	\$39,806.21	\$45,031	\$167,300	122,269
RENTAL AND LEASING				
660 / 550130 Rental of Facilities	248,588.40	245,290	265,500	20,210
RENTAL AND LEASING TOTAL	\$248,588.40	\$245,290	\$265,500	20,210
CONTINGENCY				
818 / 580033 Reimbursement to Designated Fund	43,296.00	45,077	25,200	(19,877)
819 / 580420 Appropriation Transfer for Corporate Fund/Reimbursement to Corporate Fund	676,491.00	676,491	750,000	73,509
883 / 580260 Cook County Administration	45,558.00	45,558	59,200	13,642
CONTINGENCY TOTAL	\$765,345.00	\$767,126	\$834,400	67,274
OPERATING FUNDS TOTAL	\$2,604,411.60	\$2,891,180	\$3,754,000	862,820
New/Replacement Capital Equipment Request - 5321453*				
530 / 560510 Office Furnishings and Equipment			2,500	2,500
549 / 560610 Vehicle Purchase	39,806.21	41,000	160,000	119,000
579 / 560450 Computer Equipment		4,031	4,752	721
NEW/REPLACEMENT CAPITAL EQUIPMENT REQUEST TOTAL	\$39,806.21	\$45,031	\$167,252	122,221

^{*} FY2007 Adjusted Appropriation and Expenditures for all capital equipment accounts represent the year-end balance and accummulated charges, respectively from current and previous fiscal years.

Department 538 Juvenile Probation - Supplementary Officers

ACCOUNT NUMBER AND TITLE	2007 EXPENDITURES	07 ADJUSTED APPROPRIATION	APPROVED & ADOPTED	DIFFERENCE
PERSONAL SERVICES				
110 / 501010 Salaries and Wages of Regular Employees	3,694,085.98	3,945,103	4,065,500	120,397
115 / 501170 Appropriation Adjustment for Personal Services			56,000	56,000
120 / 501210 Overtime Compensation	500.00	500		(500)
124 / 501250 Employee Health Insurance Allotment	800.00			
136 / 501400 Differential Pay	1,865.31			
170 / 501510 Mandatory Medicare Costs	51,438.42	53,694	58,900	5,206
175 / 501590 Life Insurance Program	11,327.60	13,838	15,400	1,562
176 / 501610 Health Insurance	706,412.03	740,876	762,500	21,624
177 / 501640 Dental Insurance Plan	21,246.42	22,836	23,400	564
179 / 501690 Vision Care Insurance	7,220.49	9,588	8,600	(988)
189 / 501950 Allowances Per Collective Bargaining Agreement	17,059.71			
PERSONAL SERVICES TOTAL	\$4,511,955.96	\$4,786,435	\$4,990,300	203,865
CONTINGENCY				
818 / 580033 Reimbursement to Designated Fund	(797,644.96)	(826,402)	(639,800)	186,602
CONTINGENCY TOTAL	(\$797,644.96)	(\$826,402)	(\$639,800)	186,602
OPERATING FUNDS TOTAL	\$3,714,311.00	\$3,960,033	\$4,350,500	390,467

Department 538 Juvenile Probation - Supplementary Officers

		2007 Appropriation		APPROVED & ADOPTED	
JOB CODE AND TITLE	GRADE	FTE POS.	SALARIES	FTE POS.	SALARIES
01 ADMINISTRATION					
01 SUPERVISORY - 5381625					
1578 Probation Officer V	22	2.0	\$162,987	2.0	\$174,975
1576 Probation Officer III	PS3	8.6	\$547,267	9.0	\$618,253
1575 Probation Officer II	PS2	5.0	\$265,014	5.0	\$282,216
1569 Probation Officer I - PSB	PSB	3.7	\$221,895	4.0	\$232,294
1570 Probation Officer II - PSB	PSB	30.9	\$1,659,272	31.0	\$1,766,389
1574 Probation Officer I	PS1	18.8	\$988,581	20.0	\$1,093,249
		69.0	\$3,845,016	71.0	\$4,167,376
TOTAL BUDGETED SALARIES AND POSITIONS		69.0	\$3,845,016	71.0	\$4,167,400
TURNOVER ADJUSTMENT					(\$101,900)
OPERATING FUNDS TOTAL		69.0	\$3,845,016	71.0	\$4,065,500

PERSONAL SERVICES - SUMMARY OF POSITIONS BY GRADE

Department 538 Juvenile Probation - Supplementary Officers

	2007 APPROPRIATION		APPROVED & ADOPTED		
GRADE	FTE POS.	SALARIES	FTE POS.	SALARIES	
PSB	34.6	\$1,881,167	35.0	\$1,998,683	
PS3	8.6	\$547,267	9.0	\$618,253	
PS2	5.0	\$265,014	5.0	\$282,216	
PS1	18.8	\$988,581	20.0	\$1,093,249	
22	2.0	\$162,987	2.0	\$174,975	
TOTAL BUDGETED SALARIES AND POSITIONS	69.0	\$3,845,016	71.0	\$4,167,400	
TURNOVER ADJUSTMENT				(101,900)	
OPERATING FUNDS TOTAL	69.0	\$3,845,016	71.0	\$4,065,500	

DISTRIBUTION BY APPROPRIATION CLASSIFICATION

Department 541 Social Service/Probation and Court Services Fund

ACCOUNT NUMBER AND TITLE	2007 EXPENDITURES	07 ADJUSTED APPROPRIATION	APPROVED & ADOPTED	DIFFERENCE
PERSONAL SERVICES				
183 / 501770 Seminars for Professional Employees	3,980.53	5,000	5,000	
186 / 501860 Training Programs for Staff Personnel	2,150.00	2,500	5,000	2,500
190 / 501970 Transportation and Other Travel Expenses for Employees	1,494.92	2,500	2,500	
PERSONAL SERVICES TOTAL	\$7,625.45	\$10,000	\$12,500	2,500
CONTRACTUAL SERVICES				
225 / 520260 Postage	42,775.15	45,000	45,000	
228 / 520280 Delivery Services	17.18	100	100	
240 / 520490 Printing and Publishing	9,993.12	10,000	15,500	5,500
260 / 520830 Professional and Managerial Services	813,604.37	814,350	784,800	(29,550)
278 / 521200 Laboratory Related Services		500	1,000	500
CONTRACTUAL SERVICES TOTAL	\$866,389.82	\$869,950	\$846,400	(23,550)
SUPPLIES AND MATERIALS				
350 / 530600 Office Supplies	22,206.15	22,000	22,000	
353 / 530640 Books, Periodicals, Publications, Archives and Data Services	4,739.17	5,000	10,000	5,000
355 / 530700 Photographic and Reproduction Supplies	29,007.00	28,000	28,000	
388 / 531650 Computer Operation Supplies	1,961.00	2,250	2,300	50
SUPPLIES AND MATERIALS TOTAL	\$57,913.32	\$57,250	\$62,300	5,050
OPERATION AND MAINTENANCE				
440 / 540130 Maintenance and Repair of Office Equipment	8,353.40	8,000	7,900	(100)
444 / 540250 Maintenance and Repair of Automotive Equipment	1,196.24	2,000	2,500	500
445 / 540290 Operation of Automotive Equipment	1,773.24	2,000	3,000	1,000
OPERATION AND MAINTENANCE TOTAL	\$11,322.88	\$12,000	\$13,400	1,400
CAPITAL OUTLAY				
530 / 560510 Office Furnishings and Equipment			70,000	70,000
CAPITAL OUTLAY TOTAL			\$70,000	70,000
RENTAL AND LEASING				
630 / 550010 Rental of Office Equipment	4,770.12	7,000	5,500	(1,500)
RENTAL AND LEASING TOTAL	\$4,770.12	\$7,000	\$5,500	(1,500)
CONTINGENCY				
818 / 580033 Reimbursement to Designated Fund	21,579.59	35,000	17,500	(17,500)
819 / 580420 Appropriation Transfer for Corporate Fund/Reimbursement to Corporate Fund	1,317,450.00	1,317,450	1,765,100	447,650
883 / 580260 Cook County Administration	36,938.00	36,938	32,500	(4,438)
CONTINGENCY TOTAL	\$1,375,967.59	\$1,389,388	\$1,815,100	425,712
OPERATING FUNDS TOTAL	\$2,323,989.18	\$2,345,588	\$2,825,200	479,612
New/Replacement Capital Equipment Request - 5411827*				
530 / 560510 Office Furnishings and Equipment			70,000	70,000
NEW/REPLACEMENT CAPITAL EQUIPMENT REQUEST TOTAL			\$70,000	70,000

^{*} FY2007 Adjusted Appropriation and Expenditures for all capital equipment accounts represent the year-end balance and accummulated charges, respectively from current and previous fiscal years.

569 JUVENILE TEMPORARY DETENTION CENTER

http://www.co.cook.il.us

OVERVIEW

DEPARTMENT MISSION

The mission of the Juvenile Temporary Detention Center (JTDC) is to provide court-involved children a safe, secure and caring environment while they await disposition of their cases. The JTDC also provides programs and structure that enhance personal development and improve the residents' opportunities for success upon return to the community.

GOALS AND OBJECTIVES

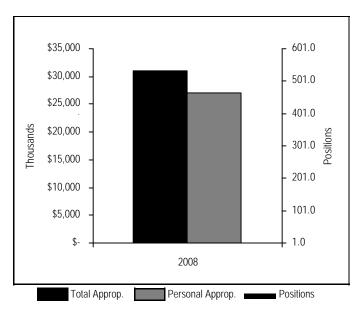
- Additionally, Public Act 095-0194 will transfer administrative control of the JTDC from the Cook County Board to the Chief Judge of the Circuit Court of Cook County, effective January 1, 2008. The Transitional Administrator also has the authority and responsibility for effectuating the orderly transfer of JTDC operations to the Office of the Chief Judge, with minimal disruption to JTDC residents and staff.
- In 1999, the ACLU filed a class action lawsuit against Cook County over conditions of confinement at the JTDC. On August 14, 2007, Cook County entered into a settlement agreement in the Doe v. Cook County lawsuit which provided for the appointment of a Transitional Administrator with the responsibility and authority to bring the JTDC into substantial compliance with previous federal court orders including the Memorandum of Agreement (MOA), the Agreed Supplemental Order (ASO) and the Modified Implementation Plan (MIP).

SUMMARY OF OPERATIONS

Created in 1907, the Juvenile Detention Home was the first of its kind in the nation to house dependent or neglected minors in need of supervision, as well as truants and juveniles charged with delinquency petitions. In 1973, a new five story, six level detention center was completed and renamed the Juvenile Temporary Detention Center. The building includes space for a Chicago Public School and a thirty-unit housing area with the capacity to house 498. The facility also includes a complete medical department which is staffed 24 hours a day and a food service station which has the ability to prepare 800 meals three times per day. Today, the JTDC houses and cares for an average of 450 residents a day.

	Appropriations (\$thousands)						
Fund Category	2006 Adopted	2007 Adopted	2008 Approved & Adopted				
Special Purpose			30,966.6				
Total			30,966.6				
	Adopted	Adopted	Adopted				
FTE Positions			569.7				

^{*} Grants prior to FY2008 can be found in Tab Z of the corresponding fiscal year.



MAJOR ACCOMPLISHMENTS

 Transitional Administrator will set forth the Major Accomplishments of this Department

KEY BUDGET INITIATIVES

• The Transitional Administrator is responsible for crafting a FY08 budget that will: 1) allow the JTDC to substantial compliance with come into requirements set forth in the MOA, ASO and MIP; and 2) allow for the orderly transition of JTDC operations from the Cook County Board to the Office of the Chief Judge. In order to begin the process of integrating JTDC operations with the operations of the Office of the Chief Judge, the Transitional Administrator has requested that the Office of the Chief Judge conduct assessment of JTDC support services (procurement, payroll, inventory, and MIS) for the purpose of identifying functions which can be consolidated, combined, streamlined and/or phased out in the FY08 budget. This assessment will allow for the creation of a FY08 budget which is responsive to the needs of the facility and which begins the process

569 JUVENILE TEMPORARY DETENTION CENTER

http://www.co.cook.il.us

of identifying and eliminating unnecessary duplication of services.

PROGRAMS

Transitional Administrator will set forth the Programs of this Department

PERFORMANCE MEASURES AVAILABLE AT http://www.cookcountygov.com/taxonomy/Budget/Reports/cc_FY 2008-Q1_Performance_Report.pdf

DISTRIBUTION BY APPROPRIATION CLASSIFICATION

ACCOUNT NU	MBER AND TITLE	2007 Expenditures	07 ADJUSTED APPROPRIATION	APPROVED & ADOPTED	DIFFERENCE
PERSONAL S	FRVICES				
110 / 501010	Salaries and Wages of Regular Employees			25,070,300	25,070,30
115 / 501170	Appropriation Adjustment for Personal Services			230,500	230,50
20 / 501210	Overtime Compensation			2,500,000	2,500,00
69 / 501490	Reclassification of Position Adjustments			65,100	65,10
83 / 501770	Seminars for Professional Employees			5,000	5,00
85 / 501810	Professional and Technical Membership Fees			5,000	5,00
86 / 501860	Training Programs for Staff Personnel			30,000	30,00
89 / 501950	Allowances Per Collective Bargaining Agreement			150,000	150,00
90 / 501970	Transportation and Other Travel Expenses for Employees			7,500	7,50
PERSONAL S	ERVICES TOTAL			\$28,063,400	28,063,4
ONTRACTU	AL SERVICES				
15 / 520050	Scavenger Services			58,800	58,8
17 / 520100	Transportation for Specific Activities and Purposes			18,000	18,0
25 / 520260	Postage			10,000	10,0
28 / 520280	Delivery Services			2,000	2,00
35 / 520390	Contractual Maintenance Services			405,000	405,0
40 / 520490	Printing and Publishing			17,000	17,0
45 / 520610	Advertising For Specific Purposes			5,000	5,0
60 / 520830	Professional and Managerial Services			137,700	137,7
95 / 521290	Special Program Expenses			15,000	15,0
ONTRACTU	AL SERVICES TOTAL			\$668,500	668,5
UPPLIES AN	D MATERIALS				
10 / 530010	Food Supplies			1,920,000	1,920,0
20 / 530100	Wearing Apparel			300,000	300,0
30 / 530160	Household, Laundry, Cleaning and Personal Care Supplies			250,000	250,0
33 / 530270	Institutional Supplies			105,000	105,0
50 / 530600	Office Supplies			89,700	89,7
53 / 530640	Books, Periodicals, Publications, Archives and Data Services			20,000	20,0
55 / 530700	Photographic and Reproduction Supplies			5,000	5,0
88 / 531650	Computer Operation Supplies			15,000	15,0
90 / 531680	Supplies and Materials Not Otherwise Classified			35,000	35,0
UPPLIES AN	D MATERIALS TOTAL			\$2,739,700	2,739,7
PERATION A	AND MAINTENANCE				
40 / 540130	Maintenance and Repair of Office Equipment			1,300	1,3
41 / 540172	County Wide Contract for Maintenance of Data Processing Equipment			3,100	3,1
44 / 540250	Maintenance and Repair of Automotive Equipment			50,000	50,0
45 / 540290	Operation of Automotive Equipment			35,000	35,0
49 / 540310	Op., Maint. and Repair of Institutional Equipment			135,000	135,0
PERATION A	AND MAINTENANCE TOTAL			\$224,400	224,4
ENTAL AND	LEASING				
30 / 550018	County Wide Canon Photocopier Lease			20,600	20,6
RENTAL AND	LEASING TOTAL			\$20,600	20,6
ONTINGENC					
19 / 580420	Appropriation Transfer for Corporate Fund/Reimbursement to Corporate Fund			(750,000)	(750,0
ONTINGENC				(\$750,000)	(750,0
PERATING F	UNDS TOTAL			\$30,966,600	30,966,6
New/Rep	lacement Capital Equipment Request - 71700569*				
21 / 560420	Institutional Equipment			40,207	40,2
79 / 560450	Computer Equipment			66,628	66,6
	EMENT CAPITAL EQUIPMENT REQUEST TOTAL		. ——	\$106,835	106,8

^{*} FY2007 Adjusted Appropriation and Expenditures for all capital equipment accounts represent the year-end balance and accummulated charges, respectively from current and previous fiscal years.

			2007 APPROPRIATION	APPROVED & ADOPTED	
JOB (ODE AND TITLE	GRADE	FTE POS. SALARIES	FTE POS.	SALARIES
01 OF	FICE OF THE TRANSITIONAL ADMINISTRATOR				
01	ADMINISTRATION AND SUPPORT SERVICES - 5690630				
1719	Grant Coordinator	23		0.4	\$35,11
0293	Administrative Analyst III	21		1.0	\$
0292	Administrative Analyst II	18		1.0	\$64,59
0640	Investigator III	18		2.0	\$118,80
0047	Administrative Assistant II	14		1.0	\$45,00
02	RESIDENT ADVOCACY AND QUALITY OF LIFE - 5690102			5.4	\$263,52
9020	Director of Resident Advocacy & Quality of Life	22		1.0	\$75,00
1515	Caseworker V	18		3.0	\$183,58
0291	Administrative Analyst I	17		1.0	\$51,12
1514	Caseworker IV	17		7.0	\$424,30
0048	Administrative Assistant III	16		1.0	\$40,88
1513	Caseworker III	16		11.0	\$591,942
4085	Caseworker II (JTDC)	15		12.0	\$540,90
				36.0	\$1,907,748
03 AI	MISSIONS, SECURITY & CONTROL, TRANSPORTATION & FACILITIES MANAGMENT				
01	EXTERNAL TRANSPORTATION - 5690632				
1598	Supervisor of Juvenile Detention Counselor	CA4		2.0	\$90,102
1593	Juvenile Detention Counselor III	CA3		2.0	\$104,058
1592	Juvenile Detention Counselor II	CA2		14.0	\$726,090
02	SECURITY - 5690633			18.0	\$920,250
9027	Supervisor of Security	CA4		3.0	\$169,650
1126	Security Officer/JTDC	11		3.0	\$96,314
2442	Security Officer/JTDC	11		23.0	\$815,629
1598	Supervisor of Juvenile Detention Counselor	CA4		2.0	\$103,96
				31.0	\$1,185,559
03	INTERNAL MOVEMENT AND VISITATION - 5690303				
1598	Supervisor of Juvenile Detention Counselor	CA4		3.0	\$169,650
1593	Juvenile Detention Counselor III	CA3		10.0	\$609,220
1592	Juvenile Detention Counselor II	CA2		22.0	\$1,027,464
	LANNERY AND HOUSEVEEDING. 5/00004			35.0	\$1,806,334
	LAUNDRY AND HOUSEKEEPING - 5690304	V07			44.05.0
2161	Laundry Worker II	X07		6.0	\$168,562
2142	Housekeeper II Food Service Worker I	X08 X07		1.0	\$38,060
2131	rood Service worker i	λ07	<u> </u>	8.0	\$25,382 \$232,00 4
05	ADMISSIONS ADMINISTRATION AND SUPPORT SERVICES - 5690305			0.0	ψ ∠ J ∠ ,UU•
1590	Assistant Superintendent-Juvenile Temporary Detention Center	24		1.0	\$96,350
0050	Administrative Assistant IV	18		1.0	\$63,087
01	MICHT WATCH, F/0000/			2.0	\$159,43
	NIGHT WATCH - 5690306	24.		F.5	4000 5
1598	Supervisor of Juvenile Detention Counselor	CA4		5.0	\$220,91
1592	Juvenile Detention Counselor II	CA2		33.0	\$1,628,983
07	CUSTODIAL - 5690307			38.0	\$1,849,900
2422	Custodial Worker II	X05		26.0	\$881,32

				2007 OPRIATION		PROVED DOPTED
JOB (CODE AND TITLE	GRADE	FTE POS.	SALARIES	FTE POS.	SALARIES
2423	Custodial Worker III	X06			1.0	\$39,685
					27.0	\$921,012
80	EMERGENCY TEAM - 5690308					
9023	Emergency Response Specialist (JTDC)	CA4			1.0	\$45,051
1592	Juvenile Detention Counselor II	CA2			2.0	\$98,266
					3.0	\$143,317
09	FACILITY DRIVER - 5690309					
2381	Motor Vehicle Driver I	Х			1.0	\$60,632
					1.0	\$60,632
	ROGRAM AND PROFESSIONAL SERVICES					
	PROGRAMS ADMINISTRATION AND SUPPORT SERVICES - 5690634					
1590	Assistant Superintendent-Juvenile Temporary Detention Center	24			1.0	\$92,934
0050	D50 Administrative Assistant IV	18			1.0	\$49,396
					2.0	\$142,330
02	QUALITY ASSURANCE AND PROFESSIONAL STANDARDS - 5690402					
9021	Supervisor of Quality Assurance & Professional Standards	21			1.0	\$62,213
0050	Administrative Assistant IV	18			1.0	\$59,401
0291	Administrative Analyst I	17			5.0	\$246,731
0907	Clerk V	11			1.0	\$42,882
1592	Juvenile Detention Counselor II	CA2			1.0	\$57,816
					9.0	\$469,043
03	OFFICE OF TRAINING AND PROFESSIONAL DEVELOPMENT - 5690403					
0293	Administrative Analyst III	21			1.0	\$78,652
0050	Administrative Assistant IV	18			1.0	\$62,508
0291	Administrative Analyst I	17			1.0	\$59,348
0814	Training Coordinator II	16			2.0	\$93,632
0907	Clerk V	11			1.0	\$32,916
					6.0	\$327,056
	VOLUNTEER SERVICES - 5690404					
1993	Volunteer Director III	18			1.0	\$56,610
1624	Recreational Worker II	CA2			1.0	\$49,232
05 01	THE OF COMPANIENT AND LADOR OF ATIONS				2.0	\$105,842
	FICE OF GOVERNMENT AND LABOR RELATIONS GOVERNMENT AND LABOR - 5690635					
4713	Counsel to Juvenile Temporary Detention Center	24			2.0	\$196,795
0716	Personnel Analyst IV	19			1.0	\$66,668
0556	Law Clerk I	14			1.0	\$35,377
					4.0	\$298,840
06 RF	ESIDENT DAILY LIFE				4.0	\$290,040
	SUPERVISING CHILDREN - 5690636					
9024	Team Leader (JTDC)	21			10.0	\$682,720
9025	Assistant Team Leader	19			20.0	\$1,244,260
1598	Supervisor of Juvenile Detention Counselor	CA4			1.0	\$63,515
1624	Recreational Worker II	CA2			19.0	\$850,634
1593	Juvenile Detention Counselor III	CA3			2.0	\$104,058
1592	Juvenile Detention Counselor II	CA2			237.0	\$11,259,744
					289.0	\$14,204,931
02	DAILY LIFE ADMINISTRATION AND SUPPORT SERVICES - 5690637				207.0	ψ11,20 7,731
1590	Assistant Superintendent-Juvenile Temporary Detention Center	24			1.0	\$95,795

			2007 APPROPRIATION		APPROVED & ADOPTED	
JOB CC	DDE AND TITLE	GRADE	FTE POS.	SALARIES	FTE POS.	SALARIES
0050	Administrative Assistant IV	18			1.0	\$62,508
0046	Administrative Assistant I	12			1.0	\$39,198
2016	Barber	X03			1.0	\$34,483
07 500	DD SECTION				4.0	\$231,984
	PREPARATION OF MEALS - 5690638					
	Director of Food Services	21			1.0	\$62,213
	Dietitian IV	20			1.0	\$17,419
	Dietitian III	18			0.3	\$19,215
	Food Service Supervisor	16			2.0	\$81,774
	Food Service Supervisor	11			1.0	\$41,566
	Food Service Worker I	X07			12.0	\$339,002
	Cook II	X04			12.0	\$448,148
					29.3	\$1,009,337
	ROLL, PURCHASING, AND PROCUREMENT					
	AYROLL DEPARTMENT - 5690639					
	Administrative Assistant III	16			1.0	\$52,645
	Clerk V	11			1.0	\$36,380
	Clerk IV	09			1.0	\$32,380
0079	Student Administrative Aide	ZZ			1.0	\$20,800
00.5	NUDQUACINO DEDADTHENT. F/00/40				4.0	\$142,205
	PURCHASING DEPARTMENT - 5690640	1/			1.0	¢4/ 00/
	Administrative Assistant III	16			1.0	\$46,896
	Administrative Assistant II	14			1.0	\$47,632
	Clerk V	11 X05			1.0	\$37,405 \$42,802
2422	Custodial Worker II	X05			4.0	\$174,735
03 S	STOREROOM - 5690803				4.0	\$174,733
0048	Administrative Assistant III	16			1.0	\$52,705
1232	Storekeeper II	09			2.0	\$50,000
	NC AND FRONT DEGY. F100004				3.0	\$102,705
	IIS AND FRONT DESK - 5690804 Systems Analyst II	18			1.0	\$52,885
	Administrative Assistant III	16			1.0	\$54,729
	Administrative Assistant II	14			3.0	\$135,116
	Clerk V	11			1.0	\$36,346
0,0,			-		6.0	\$279,076
05 E	BUSINESS AND PERSONAL MANAGEMENT - 5690805					
0254	Business Manager IV	23			1.0	\$71,609
0741	Personnel Manager IV	20			1.0	\$56,610
					2.0	\$128,219
	ALTH SERVICES					
	IEALTH DIVISION - 5690641	10			1.0	AF ((10
0048	Administrative Assistant III	18	, , ,		1.0	\$56,610
					1.0	\$56,610
	BUDGETED SALARIES AND POSITIONS				569.7	\$27,122,700
TURNO	VER ADJUSTMENT					(\$2,052,400)
OPERA	TING FUNDS TOTAL				569.7	\$25,070,300

PERSONAL SERVICES - SUMMARY OF POSITIONS BY GRADE

		2007 PRIATION	APP & AD	ROVED OPTED
GRADE	FTE POS.	SALARIES	FTE POS.	SALARIES
ZZ			1.0	\$20,800
X08			1.0	\$38,060
X07			19.0	\$532,946
X06			1.0	\$39,685
X05			27.0	\$924,129
X04			12.0	\$448,148
X03			1.0	\$34,483
X			1.0	\$60,632
CA4			17.0	\$862,851
CA3			14.0	\$817,336
CA2			329.0	\$15,698,229
24			5.0	\$481,874
23			1.4	\$106,725
22			1.0	\$75,005
21			14.0	\$885,799
20			2.0	\$74,029
19			21.0	\$1,310,928
18			14.3	\$849,209
17			14.0	\$781,504
16			20.0	\$1,015,210
15			12.0	\$540,901
14			6.0	\$263,133
12			1.0	\$39,198
11			32.0	\$1,139,438
09			3.0	\$82,380
TOTAL BUDGETED SALARIES AND POSITIONS			569.7	\$27,122,700
TURNOVER ADJUSTMENT				(2,052,400)
OPERATING FUNDS TOTAL			569.7	\$25,070,300



SECTION CONTENTS

Department Narrative Department Budget

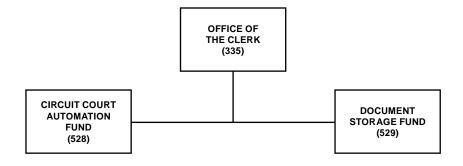
- -- Distribution by Appropriation Classification -- Personal Services, Summary of Positions
- -- Summary of Positions by Grade

Grant Summary

Grant Budget(s)

335 - Clerk of the Circuit Court - Office of the Clerk	P-1
343 - Clerk of the Circuit Court/County-Wide Operations Bureau	P-23
344 - Clerk of the Circuit Court/Family Law Bureau	P-29
348 - Clerk of the Circuit Court/Criminal Bureau	P-35
360 - Clerk of the Circuit Court/1st Municipal Bureau	P-41
372 - Clerk of the Circuit Court/Suburban Operations Bureau	P-47
528 - Circuit Court Automation Fund	P-53
529 - Clerk of the Circuit Court Document Storage Fund	P-58
567 - Clerk of the Circuit Court Administrative Fund	P-63

CLERK OF THE CIRCUIT COURT



335 CLERK OF THE CIRCUIT COURT - OFFICE OF THE CLERK

http://www.co.cook.il.us

OVERVIEW

DEPARTMENT MISSION

It is the mission of the Office of the Clerk of the Circuit Court of Cook County to serve the citizens of Cook County and the participants in the judicial system in an efficient, effective and ethical manner. All services, information and court records will be provided with courtesy and cost efficiency.

GOALS AND OBJECTIVES

- To obtain and implement a purchasing module that will provide a comprehensive, integrated purchasing system.
- To continue to look for ways to enhance revenue.
- To implement bail bond posting by credit cards to all police agencies.
- To implement a random timesheet audit.
- To implement an Automated Timekeeping System.
- To continue to reduce our account receivables.
- To Implement Electronic Filing of Court Documents. Employee Training & Development System-wide cross training of employees. Financial Accountability To conduct financial operations training for all Asst. Chief Deputy Clerks.
- To implement Electronic Tickets and Electronic Warrants Projects. Operational Efficiency to implement a pilot program utilizing bar code scanner pens to expedite data entry. Improved Customer Service to implement payments of traffic fines via the internet by electronic pleas of guilty on traffic cases over the internet.
- To implement the availability of court forms on compact discs.
- To implement Electronic Filing of Court Documents.
 This project will allow attorneys to electronically file court documents with the Clerk of the Circuit Court.
 This project has been approved by the Illinois Supreme Court and awaiting the Chief Judge to enter a General Administrative Order for Electronic filing.
- To develop and expand the Voice Information Systems (VIS) which permits customers to obtain case status information, via the telephone, using their case number. Currently, this service is only available for the Traffic and Child Support Divisions.

- 21st Century Technology To commence the implementation of a fully integrated Court Records Imaging and Electronic Document Management System which will occur over the next five to eight years.
- As the official keeper of records for all judicial matters brought into one of the largest unified court systems in the world, the Clerk's Office has undertaken a campaign to continue its emphasis on 21st century information technology, operational efficiency, improved customer service, employee development & training and financial accountability.

SUMMARY OF OPERATIONS

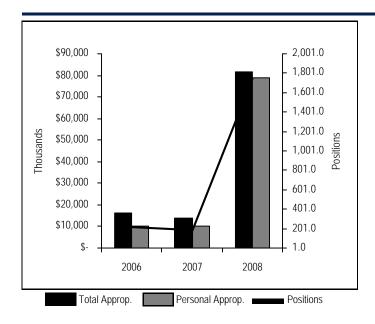
Under the Illinois Constitution, the Office of the Clerk of the Circuit Court of Cook County is a part of the judicial branch of state government. The Clerk of the Circuit Court is the Official record keeper of the Circuit Court of Cook County. More than 400 judges hear traffic, civil. criminal, juvenile and all other types of cases originating in Chicago and suburban Cook County. courtroom, working alongside the judge, is a court clerk, whose role is to call cases; respond to inquiries from attorneys, their clients, and witnesses; and keep the official records of the Circuit Court of Cook County. The Clerks are required to attend all sessions of the Circuit Court, in compliance with the Illinois Clerks of Court Act (705 ILCS 105). The Clerk's Office is mandated to collect and disburse all filing fees and fines for the Circuit Court (705 ILCS 105/27.2A). Every year, approximately 1.75 million new cases are filed in the Circuit Court of Cook County. To keep track of the information, the Clerk's Office maintains a computerized record of each court case. A new record is created as soon as a case or suit is filed with the Circuit Court, and is updated continuously throughout the duration of the case.

	Appropriations (\$thousands)						
Fund Category	2006 Adopted	2007 Adopted	2008 Approved & Adopted				
General	16,410.3	14,067.7	81,491.3				
Grants *	N/A	N/A	8,355.0				
Total	16,410.3	14,067.7	89,846.3				
	Adopted	Adopted	Adopted				
FTE Positions	212.9	190.6	1,879.2				

^{*} Grants prior to FY2008 can be found in Tab Z of the corresponding fiscal year.

335 CLERK OF THE CIRCUIT COURT - OFFICE OF THE CLERK

http://www.co.cook.il.us



MAJOR ACCOMPLISHMENTS

- In Fall 2007, the Clerk's Office plan to increase pricing on Electronic Bulk Data Sales to enhance revenue.
 The new price structure is in place and ready to apply.
 Working on a letter to the Chief Judge.
- Implementated the collections of outstanding delinquent traffic and criminal fines and fees by a thirdparty collection agency. In FY 2007, as of 8/28/07, the collection agency collected \$3,534,947.93 in traffic fines.
- Planning a Child Support and Domestic Violence Summit on September 29, 2007.
- Successfully conducted an Expungement Summit.
- Implemented a web-based investment auction program.
- Implemented a service to allow Payments of Traffic Fines by Credit Card via Pubic Terminal.
- · Automated Civil Division Return-Day Processing.
- Implemented an Integrated Case Management System in the County Division.

KEY BUDGET INITIATIVES

- Review mechanisms for coordinating budget preparation and request.
- Offering the services of Clerk's Office staff to perform in-depth electronic docket seraches for customers.

The pricing for the search services would be contigent upon the amount of time needed to complete the search request order.

- Offering package subscription services to heavy users
 of the circuit court resources for internet access to the
 electronic docket and images of court records. This
 will be a new source of revenue for the County.
- Offering subscription services to provide internet electronic access to the electronic docket data. This will be a new source of revenue for the County.

STATISTICS

CRITERIA	2006	2007	2008 E
Cases Filed	1,793,518	1,845,487	1,819,503
Case Activities	18,865,506	18,920,300	18,892,903
Court Hearings	5,388,859	5,305,642	5,347,251
Case Continuances*	2,353,639	2,270,437	2,312,038
Cases Disposed	1,711,223	1,714,923	1,713,073
Case Inquiries	159,943,980	146,835,993	153,389,987
Cases Filed	70,452	83,143	76,798
Case Activities	3,780,221	4,009,632	3,894,927
Court Hearings	497,781	516,233	507,007
Case Continuances*	349,205	361,879	355,542
Cases Disposed	65,879	70,827	68,353
Cases Filed	39,193	37,017	38,105
Case Activities	2,818,662	2,736,447	2,777,555
Court Hearings	1,021,628	961,939	991,784
Case Continuances*	423,731	395,055	409,393
Cases Disposed	44,481	43,291	43,886
Cases Filed	214,219	208,114	211,167
Case Activities	4,066,562	3,907,918	3,987,240
Court Hearings	955,970	928,471	942,221
Case Continuances*	349,478	335,050	342,264
Case Disposed	213,154	209,645	211,400
Cases Filed	203,165	223,406	213,286
Case Activities	3,574,934	3,635,614	3,605,274
Court Hearings	427,990	473,770	450,880
Case Continuances*	144,794	120,891	132,843
Cases Disposed	190,728	192,000	191,364

335 CLERK OF THE CIRCUIT COURT - OFFICE OF THE CLERK

http://www.co.cook.il.us

STA	ATISTICS			STATISTICS						
CRITERIA	2006	2007	2008 E	CRITERIA	2006	2007	2008 E			
Cases Filed	453,608	455,786	454,697	Loose Papers Coded	274,275	317,817	296,046			
Case Activities	4,625,127	4,630,689	4,627,908	* Cases are continued for a va	ariety of reasons, trial and po	ost-trial				
Court Hearings	885,546	887,083	886,315							
Case Continuances*	447,242	421,125	434,184							
Cases Disposed	437,373	448,197	442,785							
Cases Filed	139,169	173,590	156,380							
Court Hearings	259,655	248,815	254,235							
Case Continuances*	108,470	99,753	104,112							
Case Disposed	131,824	132,334	132,079							
Cases Filed	200,488	195,967	198,228							
Court Hearings	323,119	303,490	313,305							
Case Continuances*	132,777	123,406	128,092							
Case Disposed	191,056	188,578	189,817							
Cases Filed	130,451	134,218	132,335							
Court Hearings	271,351	284,316	277,834							
Case Continuances*	107,042	113,571	110,397							
Case Disposed	117,111	112,978	115,045							
Cases Filed	199,678	192,600	196,139							
Court Hearings	373,411	347,258	360,335							
Case Continuances*	139,086	151,483	145,285							
Case Disposed	188,551	183,816	186,184							
Cases Filed	143,095	141,646	142,371							
Court Hearings	372,408	354,267	363,338							
Case Continuances*	151,814	148,044	149,929							
Case Disposed	131,066	133,257	132,162							
Mainframe Computer Transactions	232,543,598	235,447,183	233,995,391							
Total Mainframe Jobs Run	360,469	391,754	376,112							
Help Desk Calls	11,103	10,669	10,901							
File Requests	160,211	177,523	168,867							
Files Issued	101,100	114,074	107,587							
No Records Found	7,046	8,566	7,806							
Re-Ordered	26,084	31,298	28,691							
Incoming File Verification	121,326	119,383	120,355							
Files Refiled	156,870	165,345	161,108							
Loose Papers Refiled	374,015	308,777	341,396							

DISTRIBUTION BY APPROPRIATION CLASSIFICATION

ACCOUNT NU	JMBER AND TITLE	2007 EXPENDITURES	07 ADJUSTED APPROPRIATION	APPROVED & ADOPTED	DIFFERENCE
PERSONAL S	SERVICES				
110 / 501010	Salaries and Wages of Regular Employees	9,241,213.15	9,241,213	75,670,900	66,429,687
120 / 501210	Overtime Compensation	57,525.63	58,491	233,000	174,509
183 / 501770	Seminars for Professional Employees	7,747.00	17,200	10,000	(7,200
185 / 501810	Professional and Technical Membership Fees	5,053.00	6,900	5,000	(1,900
186 / 501860	Training Programs for Staff Personnel	36,391.09	48,227	20,000	(28,227
190 / 501970	Transportation and Other Travel Expenses for Employees	47,011.11	54,300	27,200	(27,100
PERSONAL S	SERVICES TOTAL	\$9,394,940.98	\$9,426,331	\$75,966,100	66,539,769
	AL SERVICES	. ,	, , ,	, ., .,	
214 / 520030	Armored Car Service	118,580.00	121,580	121,000	(580
225 / 520260	Postage	666,699.01	779,100	624,100	(155,000
228 / 520280	Delivery Services	192.43	1,098	1,000	(98
240 / 520490	Printing and Publishing	216,526.17	225,400	600,000	374,600
245 / 520610	Advertising For Specific Purposes	600.00	1,470	212,000	210,530
250 / 520730	Premiums on Fidelity, Surety Bonds and Public Liability	15,250.00	15,250	16,000	750
260 / 520830	Professional and Managerial Services	25,496.54	124,704		(124,704
261 / 520890	Legal Fees Regarding Labor Matters	274,289.09	238,055	176,000	(62,055
268 / 521030	Court Reporting, Stenographic, Transcribing, or Interpreter Services			32,000	32,000
CONTRACTU	AL SERVICES TOTAL	\$1,317,633.24	\$1,506,657	\$1,782,100	275,443
	ND MATERIALS	* 1,5 11,1551	4.1,000,000	**/***	,
350 / 530600	Office Supplies	376,385.93	382,200	453,000	70,800
353 / 530640	Books, Periodicals, Publications, Archives and Data Services	55,505.55	61,913	30,000	(31,913
	ND MATERIALS TOTAL	\$431,891.48	\$444,113	\$483,000	38,887
	AND MAINTENANCE	105.000.04	117 105	00.000	/27 126
440 / 540130	Maintenance and Repair of Office Equipment	105,099.84	117,135	80,000	(37,135
441 / 540170	Maintenance and Repair of Data Processing Equipment and Software	81,358.01	147,000	97,000	(50,000
444 / 540250 445 / 540290	Maintenance and Repair of Automotive Equipment	19,437.40	19,600 9,800	8,600 9,800	(11,000
	Operation of Automotive Equipment				
449 / 540310 470 / 540390	Op., Maint. and Repair of Institutional Equipment Operating Costs for the Richard J. Daley Center	23,550.82 2,645,410.00	24,500 2,592,502	24,500 2,744,800	152,298
	· · ·				
	AND MAINTENANCE TOTAL	\$2,874,856.07	\$2,910,537	\$2,964,700	54,163
RENTAL AND					
630 / 550010	Rental of Office Equipment	292,494.92	335,241	30,000	(305,241
630 / 550018	County Wide Canon Photocopier Lease	00.040.00	0.4.570	242,800	242,800
660 / 550130	Rental of Facilities	23,040.00	24,579	22,600	(1,979
RENTAL AND	LEASING TOTAL	\$315,534.92	\$359,820	\$295,400	(64,420
OPERATING I	FUNDS TOTAL	\$14,334,856.69	\$14,647,458	\$81,491,300	66,843,842
New/Rep	placement Capital Equipment Request - 71700335*				
530 / 560510	Office Furnishings and Equipment	364,715.14	629,230	200,000	(429,230
549 / 560610	Vehicle Purchase	23,100.00	37,000	28,000	(9,000
579 / 560450	Computer Equipment	1,158,071.94	1,677,234	20,000	(1,677,234
		-		¢220,000	
NEW/REPLAC	CEMENT CAPITAL EQUIPMENT REQUEST TOTAL	\$1,545,887.08	\$2,343,464	\$228,000	(2,115,464
Major Ca	apital Equipment Request				
71520250 - 71	5 CLERK OF THE CIRCUIT COURT - VOICE INFORMATION SYSTEM				
579 / 560450	Computer Equipment	1,269,178.50	1,000,000		(1,000,000
71520260 - 71	5 CLERK CIRCUIT CT. CASHIER				
579 / 560450	Computer Equipment	7,271,281.06	1,000,000		(1,000,000
71520450 - IN	TEGRATED COURT RECORDS (335)				
570 / 560440	Telecommunications Equipment	15,000.00			
	Computer Equipment	267,103.00			

^{*} FY2007 Adjusted Appropriation and Expenditures for all capital equipment accounts represent the year-end balance and accummulated charges, respectively from current and previous fiscal years.

			2007 APPROPRIATION		APPROVED & ADOPTED	
JOB (CODE AND TITLE	GRADE	FTE POS.	SALARIES	FTE POS.	SALARIES
01 CL	LERK OF THE CIRCUIT COURT					
01	EXECUTIVE OFFICE - 3350766					
0002	Clerk of The Circuit Court	S	1.0	\$105,000	1.0	\$105,000
0618	Legal Systems Analyst	22	1.0	\$82,120	1.0	\$86,275
0548	Deputy Clerk of The Circuit Court	20			1.0	\$68,206
0050	Administrative Assistant IV	18	2.0	\$102,523	1.0	\$58,593
0047	Administrative Assistant II	14	1.0	\$35,632	1.0	\$37,183
0907	Clerk V	11	1.0	\$30,663	1.0	\$34,583
0906	Clerk IV	09			3.0	\$81,049
			6.0	\$355,938	9.0	\$470,889
02 IN:	SPECTOR GENERAL					
01	INSPECTOR GENERAL - 3350201					
0010	Associate Clerk of The Circuit Court	24	1.0	\$99,393	1.0	\$105,088
0529	Chief Deputy Clerk of The Circuit Court	23			1.0	\$82,397
0618	Legal Systems Analyst	22			1.0	\$87,222
0293	Administrative Analyst III	21			1.0	\$79,838
0051	Administrative Assistant V	20			2.0	\$136,544
1112	Systems Analyst III	20			1.0	\$60,969
0048	Administrative Assistant III	16			1.0	\$104,835
1110	Systems Analyst I	16			1.0	\$51,555
0047	Administrative Assistant II	14			1.0	\$47,632
2461	Security Officer III	13			1.0	\$35,561
0046	Administrative Assistant I	12			2.0	\$78,694
0907	Clerk V	11			1.0	\$33,613
0906	Clerk IV	09			3.0	\$88,476
0954	Data Entry Operator II	09			2.0	\$57,374
			1.0	\$99,393	19.0	\$1,049,798
02	INVESTIGATIONS - 3350202			477,070		41/01///
0529	Chief Deputy Clerk of The Circuit Court	23	1.0	\$74,925		
0051	Administrative Assistant V	20	1.0	\$63,274		
0048	Administrative Assistant III	16	2.0	\$86,363		
0047	Administrative Assistant II	14	4.0	\$162,314		
2461	Security Officer III	13	1.0	\$32,261		
0046	•	12	1.0	\$37,048		
			10.0	\$456,185		
0.2	AUDIT TEAM - 3350203		10.0	\$430,103		
0050	Administrative Assistant IV	18	1.0	\$58,250		
0036	Administrative Assistant I	12	1.0	\$37,048		
0907	Clerk V	11	1.0	\$30,551		
4220	Clerk IV, Senior (Courts)	10	1.0	\$30,470		
0906	Clerk IV	09	1.0	\$27,872		
0700	CICIKTY	07				
04.01	HIFE FINANCIAL OFFICED		5.0	\$184,191		
	HIEF FINANCIAL OFFICER					
	CHIEF FINANCIAL OFFICER - 3350401	24	1.0	¢10E 221	1.0	¢110 F/1
0120	Chief Financial Officer	24	1.0	\$105,231	1.0	\$110,561
0050	Administrative Assistant IV	18			1.0	\$59,401 \$59,071
0144	Accountant IV	17			1.0	\$58,971
			1.0	\$105,231	3.0	\$228,933
	COMPTROLLER - 3350402					
0529	Chief Deputy Clerk of The Circuit Court	23	1.0	\$87,480		

Manual				2007 APPROPRIATION		APPROVED & ADOPTED	
100 Personnel Montger 17 18 18 18 18 18 18 18	JOB C	CODE AND TITLE	GRADE	FTE POS.	SALARIES	FTE POS.	SALARIES
050 Amilieration Assistant V 170 1	0618	Legal Systems Analyst	22			1.0	\$88,025
0.0148 Noveletar Noveleta Solution 17 10 months of the Solution 18	0742	Personnel Manager V	22			1.0	\$88,025
Material Control Con	0051	Administrative Assistant V	20	1.0	\$55,415		
6505 Cauri Clack V 18	0145	Accountant V	19			2.0	\$137,710
Computer Operation IV 18 18 18 18 18 18 18 1	0050	Administrative Assistant IV	18			1.0	\$63,087
111	0555	Court Clerk V	18			1.0	\$55,411
0144 Cours Interface 17	1104	Computer Operator IV	18			1.0	\$63,087
1958 Carl Circle 17	1111	Systems Analyst II	18			1.0	\$56,610
0.00	0144	Accountant IV	17	1.0	\$56,132	4.0	\$232,526
1715 Out Clock II 16	0554	Court Clerk IV	17			2.0	\$96,619
65.5. Card Clark III 16	0048	Administrative Assistant III	16			2.0	\$106,248
Control Cont	1110	Systems Analyst I	16			1.0	\$51,555
September Sept	0553	Court Clerk III	16			1.0	\$54,729
0703 Personnel Analyst II 15 16 46,081 0407 Administrative Assistri II 14 271,092 100,012 174 20x Controller II 13 12 10 251,007,12 0551 Cort Clerk I 13 10 \$25,40 20 251,007,24 0540 Accountant II 13 1 \$25,40 20 258,64 0171 Accountant II 1 3 \$35,407 20 258,64 0173 Bookkeeper III 11 2 \$30,74 20 \$18,02 0757 Scalser II 11 2 \$30,74 20 \$18,826 0758 Data Entry Operator III 11 2 \$1 \$20 \$30,70 0757 Scalser II 0 \$30,74 \$61 \$30,97 0759 Dekkeeper II 0 \$30,74 \$61 \$30,97 0750 Scalser II 2 \$0 \$0 \$30,74 \$61 \$30,97<	0143	Accountant III	15			3.0	\$149,781
0074 Administrative Assistant II 14 315,095 0174 Rookseeper IV 14 20 310,124 125 Rookseeper IV 13 10 \$42,635 051 Court Clerk I 13 10 \$42,635 7.0 \$258,460 051 Administrative Assistant I 12 10 \$35,407 7.0 \$258,460 051 Administrative Assistant II 11 1 \$35,407 7.0 \$258,460 067 Clerk V 11 1 \$30,774 20 \$379,307 070 Disk Entry Operator III 11 1 \$30,774 20 \$378,265 072 Disk Entry Operator III 10 \$30,774 20 \$378,265 072 Eleck W. Senior (Courts) 10 \$50,000 \$30,970 \$30,970 072 Eleck IV 20 \$30,970 \$6 \$30,970 \$6 \$31,972 \$32,972 073 Eleck IV 20 \$50,500 \$50,750 \$50,750 \$50,750 \$50,750 \$50,750 \$50,750 \$50,750	0517	Legal Secretary	15				\$51,210
0714 Bookkeeper IV 60 3310.72 0724 Accounted II 31 10 \$42,636 073 Count Clek I 31 10 \$42,636 074 Accounted II 12 10 \$35,407 \$286,400 074 Accounted II 11 1 \$35,407 \$206,400 074 Accounted II 11 1 \$30,74 \$20 \$737,200 075 Bookkeeper III 11 1 \$30,74 \$20 \$739,200 075 Bookkeeper III 10 \$30,74 \$20 \$739,200 072 Bookkeeper III 10 \$30,74 \$20 \$739,200 072 Bookkeeper III 0 \$30,74 \$20 \$739,200 072 Bookkeeper III 0 \$30,70 \$20 \$739,200 072 Bookkeeper III 0 \$30,70 \$20 \$739,200 073 Bookkeeper III 0 \$30,70 \$20 \$20,20 \$20,20 \$20,20 \$20,20 \$20,20 \$20,20 \$20,20 \$20,20	0703	Personnel Analyst II	15			1.0	\$46,081
0142 Accountant II 4 542,636 310,729 0551 Court Clerk I 13 10 \$42,636 7 828,640 0140 Administrative Assistant I 11 0 \$35,407 70 828,640 0171 Bookkeeper III 11 0 \$30,774 20 \$178,265 075 Clerk V 11 0 \$30,774 10 \$38,703 075 Clerk IV, Sport Clouris 10 0 1 20 \$70,850 076 Clerk IV, Sport (Courts) 0 0 1 \$30,774 \$10 \$30,775 077 Clerk IV 0 0 1 1 \$30,775 \$10 \$30,775 078 ENERAL ACCOUNTING/ACCOUNTING & SOCKEEPING - 3350403 0 \$57,826 \$6 \$307,844 \$61 \$30,797 071 SUSHERN Analyst III 20 \$50,850 \$50,415 \$50,415 \$50,415 \$50,415 \$50,415 \$50,415 \$50,415 \$50,415 \$50,415 \$50,415 \$50,415 \$50,415 \$50,415 \$50,415 \$50,415	0047	Administrative Assistant II	14			4.1	\$215,095
0515 Court Clerk I 13 1.0 \$42,636	0174	Bookkeeper IV	14			2.0	\$100,124
Ministrative Assistant I 10 10 10 10 10 10 10	0142	Accountant II	13			6.0	\$310,129
0141 Accountant I 11 8.0 \$297,307 1073 Bookkeeper III 11 0 \$30,4 \$16,762 0595 Clerk V 11 0 \$30,74 \$20 \$38,303 0595 Data Entry Operator III 11 - \$20 \$30,950 0207 Cashier II 10 - \$20 \$30,950 0208 Clerk IV, Senior (Courts) 10 - \$10 \$30,807 0210 Clerk IV 60 \$307,844 6.1 \$319,972 0210 GENERAL ACCOUNTING/ACCOUNTING & BOOKKEEPING - 3350403 2 10 \$357,762 0217 Administrative Assistant IV 20 10 \$355,415 - - 0150 Administrative Assistant II 16 2 398,456 -<	0551	Court Clerk I	13	1.0	\$42,636		
0173 Bookkeeper III 11 1.0 \$30,774 2.0 \$78,265 0955 Clear LV 11 1.0 \$30,774 2.0 \$78,265 0955 Data Entry Operator III 10 \$30,774 2.0 \$30,826 4220 Clerk IV, Senior (Courts) 10 \$30,970 \$30,970 4220 Clerk IV, Senior (Courts) 09 \$30,970 \$30,970 0700 Clerk IV 09 \$30,970 \$30,970 0701 All Ministrative Assistant IV 0 \$57,62 \$57,62 0712 Systems Analyst III 20 1.0 \$55,762 \$57,62 1712 Systems Analyst III 19 1.0 \$55,762 \$57,762	0046	Administrative Assistant I	12	1.0	\$35,407	7.0	\$286,460
907 Clark V 11 1.0 \$30,774 2.0 \$78,265 595 Date Entry Operator III 11	0141	Accountant I	11			8.0	\$297,307
0955 Dala Entry Operator III 11 4.00 \$33,8703 0227 Cashier II 10 4.00 \$70,950 4220 Clerk IV, Senior (Courts) 10 53,0170 \$30,970 1020 Bookkeeper II 09 10 \$30,970 1020 Clerk IV 10 \$30,970 \$20,970 10 \$30,970 Clerk IV 20 10 \$57,762 \$75,762 <td>0173</td> <td>Bookkeeper III</td> <td>11</td> <td></td> <td></td> <td>3.0</td> <td>\$116,792</td>	0173	Bookkeeper III	11			3.0	\$116,792
100 10	0907	Clerk V	11	1.0	\$30,774	2.0	\$78,265
100 100	0955	Data Entry Operator III	11			1.0	
0172 Bokkeeper II Bokkeeper II 09 (2000) 10 (2000) \$300,000 \$230,00		Cashier II				2.0	
Polity Clerk IV 60 \$307,84 6.1 \$3159,726 ■ SENERAL ACCOUNTING/ACCOUNTING & BOOKKEEPING - 3350403 905 ENERAL ACCOUNTING/ACCOUNTING & BOOKKEEPING - 3350403 906 Administrative Assistant V 20 1.0 \$57,762 1.7 1.0 \$55,7162 1.0 \$57,762 1.0 \$55,7162 1.0 \$55,762		Clerk IV, Senior (Courts)					
Page		·					
Ministrative Assistant V 20 1.0 \$57.762	0906	Clerk IV	09			8.0	\$238,076
005 Administrative Assistant V 20 1.0 \$55,762 1112 Systems Analyst III 20 1.0 \$55,415 0145 Accountant V 19 1.0 \$65,540 0050 Administrative Assistant IV 18 1.0 \$59,719 0144 Accountant IV 17 6.0 \$329,787 0048 Administrative Assistant III 16 2.0 \$98,456 1110 Systems Analyst I 16 1.0 \$49,073 0143 Accountant III 15 4.0 \$191,190 0047 Administrative Assistant II 14 3.0 \$124,680 0174 Bookkeeper IV 14 4.0 \$188,508 0140 Accountant II 4.0 \$188,508 0141 Accountant II 4.0 \$154,359 0142 Accountant II 4.0 \$154,359 0143 Accountant II 1 4.0 \$143,193 0154 Accountant II 1 4.0 \$143,193 0175 Bookkeeper IVI 11 1				6.0	\$307,844	66.1	\$3,159,726
1112 Systems Analyst III 20 1.0 \$55,415 0145 Accountant V 19 1.0 \$65,540 005 Administrative Assistant IV 18 1.0 \$59,719 014 Accountant IV 17 6.0 \$329,787 0048 Administrative Assistant III 16 2.0 \$98,456 1110 Systems Analyst I 16 1.0 \$49,073 0143 Accountant III 15 4.0 \$191,190 0144 Administrative Assistant II 14 3.0 \$124,680 0174 Bookkeeper IV 14 4.0 \$188,508 0142 Accountant II 13 6.0 \$246,726 0143 Accountant I 1 4.0 \$154,359 0144 Accountant I 1 4.0 \$143,193 0175 Bookkeeper III 11 4.0 \$40,002 0186 Clerk IV 9 10 \$29,896 0186 Accountant II \$1 \$1 \$1 \$1 \$1 \$1 \$1			20	1.0	¢E7.7/0		
0145 Accountant V 19 1.0 \$65,540 0050 Administrative Assistant IV 18 1.0 \$59,719 0144 Accountant IV 17 6.0 \$329,787 0048 Administrative Assistant III 16 2.0 \$98,456 1110 Systems Analyst I 16 1.0 \$49,073 0143 Accountant III 15 4.0 \$191,190 047 Administrative Assistant II 14 3.0 \$124,680 0174 Bookkeeper IV 14 4.0 \$188,508 0142 Accountant II 13 6.0 \$246,726 044 Administrative Assistant I 12 4.0 \$154,359 0141 Accountant I 11 4.0 \$143,193 0173 Bookkeeper III 11 4.0 \$1,431,193 0174 Bookkeeper III 11 4.0 \$24,902 0705 Clerk IV 99 1.0 \$29,896 071 Accountant II \$1,835,206 071 Accountant II \$65,540 <							
0050 Administrative Assistant IV 18 1.0 \$59,719 0144 Accountant IV 17 6.0 \$329,787 0048 Administrative Assistant III 16 2.0 \$98,456 1110 Systems Analyst I 16 1.0 \$49,073 0143 Accountant III 15 4.0 \$191,190 0047 Administrative Assistant II 14 3.0 \$124,680 0142 Accountant II 13 6.0 \$246,726 0046 Administrative Assistant I 12 4.0 \$154,359 0141 Accountant I 11 4.0 \$143,193 0173 Bookkeeper III 11 4.0 \$143,193 0174 Bookkeeper III 11 4.0 \$44,090 070 Clerk IV 09 1.0 \$29,896 071 Bookkeeper III 3.1 5.2 \$86,540 014 Accountant II 15 2.0 \$86,080							
0144 Accountant IV 17 6.0 \$329,787 0048 Administrative Assistant III 16 2.0 \$98,456 1110 Systems Analyst I 16 1.0 \$49,073 0143 Accountant III 15 4.0 \$191,190 0047 Administrative Assistant II 14 3.0 \$124,680 0174 Bookkeeper IV 14 4.0 \$188,508 0142 Accountant II 13 6.0 \$246,726 0046 Administrative Assistant I 11 4.0 \$143,193 0173 Bookkeeper III 11 4.0 \$143,193 0174 Accountant I 10 \$40,902 096 Clerk IV 09 1.0 \$29,896 097 BOND ACCOUNTING/NSF - 3350404 19 1.0 \$65,540 0143 Accountant III 5 2.0 \$86,080							
0048 Administrative Assistant III 16 2.0 \$98,456 1110 Systems Analyst I 16 1.0 \$49,073 0143 Accountant III 15 4.0 \$191,190 0047 Administrative Assistant II 14 3.0 \$124,680 0174 Bookkeeper IV 14 4.0 \$188,508 0142 Accountant I 13 6.0 \$246,726 0046 Administrative Assistant I 12 4.0 \$154,359 0141 Accountant I 1 4.0 \$143,193 0173 Bookkeeper III 11 1.0 \$40,902 096 Clerk IV 09 1.0 \$29,896 400 BOND ACCOUNTING/NSF - 3350404 0143 Accountant V 19 1.0 \$65,540 0143 Accountant III 15 2.0 \$86,080							
1110 Systems Analyst I 16 1.0 \$49,073 0143 Accountant III 15 4.0 \$191,190 0047 Administrative Assistant II 14 3.0 \$124,680 0174 Bookkeeper IV 14 4.0 \$188,508 0142 Accountant II 13 6.0 \$246,726 0046 Administrative Assistant I 12 4.0 \$154,359 0141 Accountant I 4.0 \$143,193 0173 Bookkeeper III 11 4.0 \$40,902 096 Clerk IV 09 1.0 \$29,896 400 BOND ACCOUNTING/NSF - 3350404 0145 Accountant V 19 1.0 \$65,540 0143 Accountant III 15 2.0 \$86,080							
0143 Accountant III 15 4.0 \$191,190 0047 Administrative Assistant II 14 3.0 \$124,680 0174 Bookkeeper IV 14 4.0 \$188,508 0142 Accountant II 13 6.0 \$246,726 0046 Administrative Assistant I 12 4.0 \$154,359 0141 Accountant I 11 4.0 \$143,193 0173 Bookkeeper III 11 1.0 \$40,902 090 Clerk IV 09 1.0 \$29,896 04 BOND ACCOUNTING/NSF - 3350404 19 1.0 \$65,540 0143 Accountant III 15 2.0 \$86,080							
0047 Administrative Assistant II 14 3.0 \$124,680 0174 Bookkeeper IV 14 4.0 \$188,508 0142 Accountant II 13 6.0 \$246,726 0046 Administrative Assistant I 12 4.0 \$154,359 0141 Accountant I 4.0 \$143,193 0173 Bookkeeper III 11 1.0 \$40,902 096 Clerk IV 09 1.0 \$29,896 4 BOND ACCOUNTING/NSF - 3350404 0145 Accountant V 19 1.0 \$65,540 0143 Accountant III 15 2.0 \$86,080							
0174 Bookkeeper IV 14 4.0 \$188,508 0142 Accountant II 13 6.0 \$246,726 0046 Administrative Assistant I 12 4.0 \$154,359 0141 Accountant I 4.0 \$143,193 0173 Bookkeeper III 11 1.0 \$40,902 090 1.0 \$29,896 40.0 \$1,835,206 04 BOND ACCOUNTING/NSF - 3350404 0145 Accountant V 19 1.0 \$65,540 0143 Accountant III 15 2.0 \$86,080							
0142 Accountant II 13 6.0 \$246,726 0046 Administrative Assistant I 12 4.0 \$154,359 0141 Accountant I 11 4.0 \$143,193 0173 Bookkeeper III 11 1.0 \$40,902 090 Clerk IV 09 1.0 \$29,896 400 BOND ACCOUNTING/NSF - 3350404 0145 Accountant V 19 1.0 \$65,540 0143 Accountant III 15 2.0 \$86,080							
0046 Administrative Assistant I 12 4.0 \$154,359 0141 Accountant I 4.0 \$143,193 0173 Bookkeeper III 11 1.0 \$40,902 096 Clerk IV 09 1.0 \$29,896 40.0 \$1,835,206 04 BOND ACCOUNTING/NSF - 3350404 0145 Accountant V 19 1.0 \$65,540 0143 Accountant III 15 2.0 \$86,080		·					
0141 Accountant I 4.0 \$143,193 0173 Bookkeeper III 11 1.0 \$40,902 0906 Clerk IV 09 1.0 \$29,896 40.0 BOND ACCOUNTING/NSF - 3350404 0145 Accountant V 19 1.0 \$65,540 0143 Accountant III 15 2.0 \$86,080							
0173 Bookkeeper III 1.0 \$40,902 090 1.0 \$29,896 40.0 \$1,835,206 O4 BOND ACCOUNTING/NSF - 3350404 0145 Accountant V 19 1.0 \$65,540 0143 Accountant III 15 2.0 \$86,080							
0906 Clerk IV 09 1.0 \$29,896 40.0 \$1,835,206 40.0 \$1,835,206 04 BOND ACCOUNTING/NSF - 3350404 9 1.0 \$65,540 0145 Accountant III 15 2.0 \$86,080							
40.0 \$1,835,206 04 BOND ACCOUNTING/NSF - 3350404 0145 Accountant V 19 1.0 \$65,540 0143 Accountant III 15 2.0 \$86,080		•					
04 BOND ACCOUNTING/NSF - 3350404 19 1.0 \$65,540 0143 Accountant III 15 2.0 \$86,080	0700	GUNTY	07				
0145 Accountant V 19 1.0 \$65,540 0143 Accountant III 15 2.0 \$86,080	04	BOND ACCOUNTING/NSF - 3350404		70.0	ψ1,033,200		
0143 Accountant III 15 2.0 \$86,080			19	1.0	\$65,540		

			2007 APPROPRIATION		APPROVED & ADOPTED	
JOB C	CODE AND TITLE	GRADE	FTE POS.	SALARIES		SALARIES
0142	Accountant II	13	1.0	\$42,636		
0046	Administrative Assistant I	12	2.0	\$77,851		
0141	Accountant I	11	5.0	\$175,236		
0173	Bookkeeper III	11	3.0	\$109,399		
0907	Clerk V	11	2.0	\$65,159		
0227	Cashier II	10	2.0	\$66,860		
4220	Clerk IV, Senior (Courts)	10	0.1	\$6,552		
0172	Bookkeeper II	09	1.0	\$27,867		
0906	Clerk IV	09	2.1	\$54,413		
0954	Data Entry Operator II	09	1.0	\$23,797		
			22.3	\$809,855		
05	COMPENSATION SERVICES - 3350405					
0529	Chief Deputy Clerk of The Circuit Court	23			1.0	\$92,171
2177	Personnel Director II	23			1.0	\$90,801
0742	Personnel Manager V	22	1.0	\$82,815		
0293	Administrative Analyst III	21	1.0	\$72,977		
0048	Administrative Assistant III	16			1.0	\$51,822
0584	Traffic Violations Supervisor I	16			1.0	\$49,220
0047	Administrative Assistant II	14	2.0	\$83,046		
0244	Payroll Division Supervisor II	14	1.0	\$40,763	1.0	\$42,826
0142	Accountant II	13	0.6	\$21,340	1.0	\$42,640
0936	Stenographer V	13	1.0	\$37,531	1.0	\$41,808
0046	Administrative Assistant I	12	2.0	\$74,096	1.0	\$37,158
0907	Clerk V	11	1.1	\$33,191		
0906	Clerk IV	09	1.0	\$26,098		
0954	Data Entry Operator II	09			1.0	\$26,405
			10.7	\$471,857	9.0	\$474,851
06	FINANCIAL PLANNING & CONTROL - 3350406					
0134	Financial Control Officer	24		\$1	1.0	\$104,420
0740	Assistant Director Budget Planning And Management	22	1.0	\$86,675		\$91,061
0294	Administrative Analyst IV	22			1.0	\$82,310
0618	Legal Systems Analyst	22	1.0	\$80,220		
0051	Administrative Assistant V	20			1.0	\$73,362
0050	Administrative Assistant IV	18	2.0	\$106,384		
0705	Personnel Analyst III	17			1.0	\$57,240
0048	Administrative Assistant III	16	3.0	\$149,354	1.0	\$49,269
0047	Administrative Assistant II	14	4.0	\$161,807	3.0	\$121,891
0046	Administrative Assistant I	12	1.7	\$63,134	2.7	\$116,008
0907	Clerk V	11	1.0	\$31,486	1.0	\$34,998
0906	Clerk IV	09	2.0	\$49,208		
05 5	VECUTIVE OF EDV FOR DUBLIC POLICY		15.7	\$728,269	11.7	\$730,559
	(ECUTIVE CLERK FOR PUBLIC POLICY					
	EXECUTIVE CLERK FOR PUBLIC POLICY - 3350501	24	1.0	610/ //7		¢110.040
0010	Associate Clerk of The Circuit Court	24	1.0	\$106,667	1.0	\$110,842
0529	Chief Deputy Clerk of The Circuit Court	23	1.0	\$86,205	1.0	\$90,566
0618	Legal Systems Analyst	22	1.0	\$78,347	1.0	\$82,397
0050	Administrative Assistant IV	18	1.0	¢E0.050	1.0	\$46,998
0048	Administrative Assistant III	16	1.0	\$50,958		
1110	Systems Analyst I	16	1.0	\$52,095	1.0	¢45.001
0047	Administrative Assistant II	14	1.0	\$45,339	1.0	\$45,091

			2007 APPROPRIATION		APPROVED & ADOPTED	
JOB (CODE AND TITLE	GRADE	FTE POS.	SALARIES	FTE POS.	SALARIES
0906	Clerk IV	09			1.0	\$26,794
			6.0	\$419,611	5.0	\$402,688
02	GENERAL SERVICES - 3350502					
0010	Associate Clerk of The Circuit Court	24			1.0	\$104,421
0050	Administrative Assistant IV	18	1.0	\$56,542	1.0	\$59,401
0048	Administrative Assistant III	16	1.0	\$46,498	1.0	\$49,269
0980	Duplicating Section Supervisor II	16	1.0	\$52,095	1.0	\$54,729
0047	Administrative Assistant II	14	2.0	\$86,010	2.0	\$82,041
0046	Administrative Assistant I	12	2.0	\$80,088	2.0	\$85,527
0907	Clerk V	11	3.0	\$107,175	4.0	\$155,629
4215	Warehouse Records Clerk I, Senior	10			1.0	\$35,475
4220	Clerk IV, Senior (Courts)	10	3.0	\$100,214	2.0	\$69,587
0906	Clerk IV	09	2.0	\$54,929	3.0	\$90,608
			15.0	\$583,551	18.0	\$786,687
03	PUBLIC INFORMATION - 3350503					
1114	Systems Analyst V	23	1.0	\$86,205	1.0	\$71,609
0618	Legal Systems Analyst	22	2.0	\$163,394		
0051	Administrative Assistant V	20			2.0	\$138,605
0050	Administrative Assistant IV	18	1.0	\$56,542		
0047	Administrative Assistant II	14	2.0	\$69,137		
0906	Clerk IV	09	1.0	\$24,248	1.0	\$27,940
			7.0	\$399,526	4.0	\$238,154
04	HUMAN RESOURCES - 3350504					
0348	Director of Research	23			1.0	\$90,801
1114	Systems Analyst V	23			1.0	\$91,905
2177	Personnel Director II	23	1.0	\$86,205	1.0	\$76,759
0294	Administrative Analyst IV	22	1.0	\$77,564		
0618	Legal Systems Analyst	22			2.0	\$174,686
0051	Administrative Assistant V	20	1.0	\$67,450	2.0	\$139,881
1112	Systems Analyst III	20			1.0	\$65,129
0048	Administrative Assistant III	16			2.0	\$96,339
0553	Court Clerk III	16			1.0	\$46,297
0703	Personnel Analyst II	15	1.0	\$43,474		
0047	Administrative Assistant II	14			3.0	\$114,420
0046	Administrative Assistant I	12			1.0	\$38,921
0907	Clerk V	11	2.0	\$67,044	1.0	\$33,488
0906	Clerk IV	09	4.0	\$106,034		
0.5	LID TRAINING AND DEVELOPMENT, OFFICE		10.0	\$447,771	16.0	\$968,626
	HR - TRAINING AND DEVELOPMENT - 3350505	21	1.0	¢74.017		
0816	Training Coordinator IV	21	1.0	\$74,917		
0050	Administrative Assistant IV	18	1.0	\$57,703		
0048	Administrative Assistant III	16	2.0	\$99,416		
06	HR - LABOR RELATIONS - 3350506		4.0	\$232,036		
0348	Director of Research	23	1.0	\$82,843		
2177	Personnel Director II	23	1.0	\$71,730		
0705	Personnel Analyst III	17	1.0	\$44,227		
0048	Administrative Assistant III	16	1.0	\$39,907		
JU40	Administrative Assistant III	10				
			4.0	\$238,707		

			2007 APPROPRIATION		APPROVED & ADOPTED	
JOB 0	CODE AND TITLE	GRADE	FTE POS.	SALARIES	FTE POS.	SALARIES
06 FX	KECUTIVE CLERK FOR OPERATIONS					
	EXECUTIVE CLERK FOR OPERATIONS - 3350601					
0010	Associate Clerk of The Circuit Court	24		\$1		\$112,063
0618	Legal Systems Analyst	22	1.0	\$72,007	1.0	\$73,373
0051	Administrative Assistant V	20	1.0	\$64,985		*******
0050	Administrative Assistant IV	18		75.7.55		\$63,087
0048	Administrative Assistant III	16	1.0	\$46,897		, ,
0517	Legal Secretary	15	1.0	\$48,144		
	,				1.0	\$248,523
ດລ	SPECIAL PROJECTS - 3350602		4.0	\$232,034	1.0	\$240,323
		23	1.0	\$84,147		
1114 0618	Systems Analyst V	22	1.0	\$86,675		
0051	Legal Systems Analyst Administrative Assistant V	20	1.0	\$00,073	2.1	\$189,801
0143	Accountant III	15	1.0	¢ 47 220	2.1	\$109,001
0143	Accountant in	15		\$47,330		
			3.0	\$218,152	2.1	\$189,801
	RECORDS MANAGEMENT - 3350603					
0047	Administrative Assistant II	14	1.0	\$44,010	1.0	\$46,237
0046	Administrative Assistant I	12	5.0	\$184,071	5.0	\$204,115
1023	Warehouse Records Clerk III	12	3.9	\$152,672	4.0	\$167,381
1234	Storekeeper IV	12	1.0	\$29,648	1.0	\$36,601
4220	Clerk IV, Senior (Courts)	10	1.0	\$33,430	1.0	\$35,475
			11.9	\$443,831	12.0	\$489,809
04	APPEALS - 3350604					
0529	Chief Deputy Clerk of The Circuit Court	23			1.0	\$75,259
0618	Legal Systems Analyst	22			1.0	\$91,061
0293	Administrative Analyst III	21	1.0	\$74,865		
0554	Court Clerk IV	17			1.0	\$54,729
0046	Administrative Assistant I	12	4.0	\$158,688	4.0	\$168,556
0907	Clerk V	11	1.0	\$28,453	1.0	\$34,583
4220	Clerk IV, Senior (Courts)	10	2.0	\$61,190	3.0	\$105,638
0906	Clerk IV	09			3.0	\$116,356
0954	Data Entry Operator II	09			1.0	\$30,810
			8.0	\$323,196	15.0	\$676,992
07 CC	DUNTY WIDE OPERATIONS BUREAU					
01	COUNTY-WIDE OPERATIONS BUREAU ADMINISTRATION - 3350701					
0010	Associate Clerk of The Circuit Court	24			1.0	\$104,421
1108	Programmer IV	22			1.0	\$82,310
0048	Administrative Assistant III	16			1.0	\$43,881
					3.0	\$230,612
02	CHANCERY DIVISION - 3350702				3.0	\$230,012
0529	Chief Deputy Clerk of The Circuit Court	23			1.0	\$95,628
0293	Administrative Analyst III	21			1.0	\$78,652
0554	Court Clerk IV	17			1.0	\$78,032 \$58,971
0553	Court Clerk III	16			1.0	\$54,729
4092	Court Clerk II Senior (Courts)	15			1.0	\$45,864
0608	Court Clerk IT Serior (Courts)	15			1.0	\$53,820
0007	Administrative Assistant II	14			1.0	\$33,820
0552	Court Clerk II	14			3.0	\$150,186
0142	Accountant II	13			1.0	\$150,180
						\$45,245
0551	Court Clerk I	13			18.0	

			2007 APPROPRIATION			PROVED DOPTED
JOB C	CODE AND TITLE	GRADE	FTE POS.	SALARIES	FTE POS.	SALARIES
0046	Administrative Assistant I	12			2.0	\$85,527
0228	Cashier III	12			1.0	\$39,094
1101	Computer Operator I	12			1.0	\$42,123
0955	Data Entry Operator III	11			3.0	\$114,998
0227	Cashier II	10			2.0	\$67,150
4215	Warehouse Records Clerk I, Senior	10			1.0	\$35,475
4220	Clerk IV, Senior (Courts)	10			7.0	\$245,685
0226	Cashier I	09			1.0	\$31,585
0906	Clerk IV	09			8.0	\$242,030
0954	Data Entry Operator II	09			1.0	\$28,009
					56.0	\$2,373,460
	PROBATE DIVISION - 3350703					
0529	Chief Deputy Clerk of The Circuit Court	23			1.0	\$88,011
1112	Systems Analyst III	20			1.0	\$67,146
0555	Court Clerk V	18			2.0	\$113,220
0048	Administrative Assistant III	16			1.0	\$54,729
0553	Court Clerk III	16			1.0	\$54,729
0608	Court Clerk/Trainer	15			1.0	\$52,260
0552	Court Clerk II	14			2.0	\$98,179
0142	Accountant II	13			1.0	\$44,814
0551	Court Clerk I	13			11.0	\$486,097
0046	Administrative Assistant I	12			5.3	\$251,490
0228	Cashier III	12			1.0	\$41,414
1101	Computer Operator I	12			2.0	\$78,575
0907	Clerk V	11			2.0	\$73,056
1022	Warehouse Records Clerk II	11			1.0	\$38,953
0227	Cashier II	10			1.0	\$34,350
4210	Data Entry Operator II, Senior (Courts)	10			1.0	\$32,668
4220	Clerk IV, Senior (Courts)	10			9.0	\$298,850
0906	Clerk IV	09			2.0	\$60,795
04	COUNTY DIVISION - 3350704				45.3	\$1,969,336
0529	Chief Deputy Clerk of The Circuit Court	23			1.0	\$90,566
0618	Legal Systems Analyst	22			1.0	\$79,292
0048	Administrative Assistant III	16			1.0	\$49,269
0553	Court Clerk III	16			1.0	\$49,269
0608	Court Clerk/Trainer	15			1.0	\$52,260
0552	Court Clerk II	14			2.0	\$147,254
0551	Court Clerk I	13			8.0	\$353,277
0046	Administrative Assistant I	12			3.0	\$126,433
0228	Cashier III	12			1.0	\$41,707
1101	Computer Operator I	12			1.0	\$39,481
0907	Clerk V	11			3.0	\$104,886
4220	Clerk IV, Senior (Courts)	10			7.0	\$277,487
0226	Cashier I	09			1.0	\$28,162
0906	Clerk IV	09			2.0	\$82,960
1021	Warehouse Records Clerk I	09			1.0	\$31,585
					34.0	\$1,553,888
05	LAW DIVISION - 3350705					
0529	Chief Deputy Clerk of The Circuit Court	23			1.0	\$90,566

Page Septem Name Page Septem Name Septem Name Name Septem Name Name Name Name Name Name Name Na			2007 APPROPRIATION		APPROVED & ADOPTED		
0000 Clark IV 10 5.98 (2.00 clark IV) 17 10.6 (2.56 clark) 0164 Administrative Assolute III 15 0.60 (2.00 clark) 2.00 clark IV 10 5.56 (2.00 clark) 016 Administrative Assolute III 15 0.60 (2.00 clark) 16 0.00 clark IV 10 0.38 (2.00 clark) 017 Administrative Assolute III 16 0.00 (2.00 clark) 16 0.00 (2.00 clark) 10 0.00 (2.00 clark)	JOB C	CODE AND TITLE	GRADE				
054 Curt Clark IV 17 1.0 555,701 074 Michatome Soster III 16 40 555,503 074 Michatome Soster III 15 10 505,503 074 Michatome Avester II 15 10 500,503 174 Michatome Avester II 14 0.8 327,303 174 Michatome Avester II 14 0.8 327,303 174 Michatome Avester II 13 10 555,251 174 Michatome Avester II 13 10 555,261 175 Michatome Avester II 13 10 555,274 176 Michatome Avester II 17 16 16 557,474 177 Michatome Avester II 17 16 16 557,474 177 Michatome Avester II 17 16 16 558,474 177 Michatome Avester II 17 16 16 558,474 177 Michatome Avester II 17 11 17 558,472 178 Michatome Avester II 17 12 558,472 558,472 558,472	0618	Legal Systems Analyst	22			1.0	\$79,852
0919 Aministatile Assistant II 15 30,050 0103 Card Cultif III 15 10,000 0107 Aministatile Assistant II 16 10,000 0107 Aministatile Assistant II 16 10,000 0107 Aministatile Assistant II 16 10,000 0502 Cont Clock II 16 10 35,03,400 0503 Cont Clock II 13 10 056,000 0504 Cont Clock II 13 10 056,000 0505 Cont Clock II 13 10 056,000 0507 Cont Clock II 13 10 056,000 0508 Cont Clock II 13 10 058,000 0609 Cont Clock II 10 10 058,000 0700 Cont Clock II 11 10 058,000 0701 Cont Clock II 11 10 058,000 0702 Cont Clock II 11 10 058,000 0703 Cont Clock II 11 10 058,000 0704 Cont Clock II 10 058,000 058,000 0705 Cont Clock II	0555	Court Clerk V	18			1.0	\$59,989
0.134 Accounted III 15 10 051,200 0.06 Calci Clear Trainer 15 20 0510,379 0.07 Administrative Assistant II 14 0.08 053,388 0.07 Accounted II 13 0.00 0.53,388 0.08 Accounted II 13 0.00 0.55,258 0.09 Accounted II 13 0.00 0.55,258 0.05 Accounted II 13 0.00 0.55,268 0.05 Accounted II 13 0.00 0.55,268 0.05 Accounted II 13 0.00 0.55,261 0.05 Accounted II 12 0.00 0.55,261 0.05 Accounted II 12 0.00 0.55,261 0.07 Accounted II 10 0.53,262 0.07 Accounted II 10 0.00 0.53,262 0.07 Accounted II 10 0.00 0.00 0.00 0.00 0.00 0.07 Accounted II 10 0.00 0.00 0.00 0.00 0.00 0.00 0.00 0.00 0.00 0.0	0554	Court Clerk IV	17			1.0	\$56,701
600 Stand ClassITatinaria 15 2.0 \$19,379 011 A Bookstonder Assistant II 14 10 80,942 012 A Bookstonder Assistant II 14 0.0 83,718 052 Our Clark II 14 0.0 83,004 1970 Marchard II 13 10 95,004 1970 Marchard II 13 10 95,001 1970 Marchard II 13 10 95,001 1970 Clark II 12 10 95,002 1970 Clark II 12 10 93,027 1970 Clark II 11 10 10 203,027 1970 Clark II 11 10 10 38,10 1971 Clark II 10 10 38,10 38,10 <t< td=""><td>0048</td><td>Administrative Assistant III</td><td>16</td><td></td><td></td><td>4.0</td><td>\$206,593</td></t<>	0048	Administrative Assistant III	16			4.0	\$206,593
004 Agrinestative Assistant II 14 0.8 337,824 017 Ego Docksoper IV 14 0.8 337,824 014 Agromatural II 13 10 56,526 014 Carcumiant II 13 10 56,526 05 Segret V 13 10 56,526 05 Segret V 13 10 56,50 05 Segret V 13 10 56,50 05 Carcumiant II 12 6.0 25,04,00 06 Segret V 11 8.0 25,04,00 06 Cert V 11 8.0 25,04,00 07 Segret Segre	0143	Accountant III	15			1.0	\$51,210
0174 Sobiescept V 14 0.0 35,03,138 0174 Accontent II 13 10 \$55,045 0175 Accontent II 13 10 \$45,045 0176 Reincyapthy LV 13 10 \$45,015 0176 Reincyapthy LV 13 10 \$52,017 0176 Reincyapthy LV 13 10 \$52,017 0177 Aside III 12 10 \$73,027 0178 Del Firty Operator III 11 10 \$38,000 0179 Calek IV 10 10 \$38,000 0170 Clek IV 10 10 \$38,000 0180 Clek IV 10 10 \$38,000 0190 Clek IV 10 10 \$30,000 0190 Clek IV 10 10 \$30,000 0190 Clek IV 10 10 \$30,000 0190 Associated Clear IV 10 10 \$30,000	0608	Court Clerk/Trainer	15			2.0	\$103,759
6562 Curt Clerk II 13 170 \$55,364 6172 Accounted III 13 16 \$45,073 6573 Sengrapher V 13 16 \$45,010 0551 Curt Clerk I 13 56 \$25,040 0562 Cush Clerk I 12 6 \$25,040 0563 Curt Clerk II 12 16 \$25,040 0564 Cerk III 16 \$25,040 \$30,00 0565 Cat Entry Operator III 11 16 \$3,100 0566 Cerk IV. Senier Clouris 10 13 \$52,020 0567 Cerk IV. Senier Clouris 9 10 \$25,020 0568 Entry Operator II 9 10 \$25,020 0574 Deriv LAW BUREAU 9 10 \$25,020 0585 Assistance Clark of The Cruti Court 28 10 \$10,000 0587 Administrative Assistant II 16 10 \$20,000 0588 Administrative Assi	0047	Administrative Assistant II	14			1.0	\$39,942
0144 Accountent II 13 16 56,265 0355 Bootspragher V 13 16 620,400 0456 Administrative Assistant I 12 6.0 232,417 0457 Administrative Assistant I 12 16 339,827 0457 Carlet IV 17 18 93,827 0458 Data Entry Operator II 10 3 310,827 1272 Calce IV 10 3 310,327 1272 Calce IV 10 3 310,327 1272 Calce IV 10 3 310,327 1270 Calce IV 10 3 310,327 1270 Calce IV 10 2 20,322 1280 Administrative Assistant IV 10 3 30,402 1281 Administrative Assistant II 16 10 30,802 1282 Administrative Assistant II 16 10 30,802 1283 Administrative Assistant II 1	0174	Bookkeeper IV	14			0.8	\$37,183
978 Semprey Volument Volu	0552	Court Clerk II	14			7.0	\$350,434
655 Contr Clerk I 13 56.0 \$25,04,004 066 Administrative Assistant I 12 6.0 \$25,01,000 0670 Clerk V 11 8.0 \$29,827 0670 Clerk V 11 8.0 \$28,682 0670 Clark IV, Senior (Courls) 10 3.0 \$37,377 4270 Clark IV, Senior (Courls) 10 3.0 \$47,377 4270 Clark IV, Senior (Courls) 10 3.0 \$47,377 4270 Clark IV, Senior (Courls) 10 3.0 \$67,272 428 Clark IV, Senior (Courls) 20 \$60,122 \$60,122 45 Aministrative Assistant IV 18 9.0 \$2,200 400 Aministrative Assistant IV 13 9.0 \$2,200 401 Aministrative Assistant IV 13 9.0 \$2,200 402 Aministrative Assistant IV 13 9.0 \$2,200 403 Aministrative Assistant IV 13 9.0 \$2,200	0142	Accountant II	13			1.0	\$45,245
6048 Aushier III 12 6.06 525,171 6028 Casher III 12 6.06 528,628 0550 Cale IV 11 6.08 528,628 0552 Cale Firly Operator III 11 6.08 528,828 0552 Cale Firly Operator III 10 6.08 528,728 0564 Cale Firly Operator II 09 6.00 528,710 0565 Cale Firly Operator II 09 0.00 528,710 057 La Firly LAW BURSAU 18 0.00 528,710 058 Parkly LAW BURSAU 2 1.0 530,628 059 Parkly LAW BURSAU 18 0.0 530,628 050 Associator III 18 0.0 530,628 051 Associator III 18 0.0 500,628 060 Administrative Assistant II 16 0.0 500,628 070 Associator III 16 0.0 500,628 080 Administrati	0936	Stenographer V	13			1.0	\$46,613
0228 Cashler III 12 1.0 39.827.0 0707 Clek V 11 60 326.662.0 555 Sala Entry Operator III 10 38.10 0220 Cashler III 10 10 38.10 0220 Cashler III 10 10 32.17 056 Clerk IV, Senior (Courls) 10 10 32.27 057 Data Entry Operator II 09 10 32.27 057 Table Entry LAW BUREAU 10 10 53.078.02 VIEW LAW BUREAU 24 10 5105.08 050 Sancianis Clefic of The Creut Court 24 10 5105.08 050 Sancianis Clefic of The Creut Court 24 10 500.68 050 Sancianis Clefic of The Creut Court 24 10 500.68 050 Sancianis Clefic of The Creut Court 28 10 500.68 060 Carrier Main Assistant II 16 10 500.68 061 Ex	0551	Court Clerk I	13			56.0	\$2,504,004
907 Iclar IV 11 8.0 \$28,686.82 905 Jake Telly Operator III 10 \$83,89 422 Iclar IV, Scalor (Courts) 10 13.0 \$13,437 906 Iclar IV, Scalor (Courts) 10 13.0 \$28,217 906 Iclar IV 10 10 \$28,217 906 Iclar IV, Scalor (Courts) 10 10 \$37,437 906 Iclar IV 10 10 \$37,437 906 Iclar IV 10 10 \$10000 907 Iclar Entry Operator III 90 10 \$37,437 908 Iclar Entry Operator III 90 10 \$305,000 908 Iclar Entry Operator III 18 0 \$105,000 909 Iclar Entry Operator III 18 0 \$105,000 909 Iclar Entry Operator II 18 0 \$105,000 909 Iclar Entry Operator II 18 0 \$105,000 909 Iclar Entry Operator	0046	Administrative Assistant I	12			6.0	\$251,417
6955 Jale Entry Operator III 11 0.00 35.08.78.79.00 6272 Cashier II 0 3.0 150.97.77.00 6272 Cashier II 0 0 3.00 150.97.77.00 6954 De Entry Operator II 0 0 0.00 350.122.00 6954 Del Entry Operator II 0 0 20 560.122.00 68 Fall MLY LAW BUREAU 3 1 1 550.088.00 7055 Administrative Assistant IV 3 0 350.888.00 6056 Administrative Assistant II 1 0 360.92.00 7067 Administrative Assistant II 1 0 360.92.00 108 Depth Clerk of The Circuit Court 2 1 350.00 109 Administrative Assistant II 1 0 360.92 101 Depth Clerk of The Circuit Court 3 1 31.00 350.00 101 Agest Systems Analysi 2 1 360.00 350.00 350.00	0228	Cashier III	12			1.0	\$39,827
027 kshier II 10 3.0 \$102,877 420 keik IV, Serior (Courts) 10 13.0 4327,437 056 keik IV, Serior (Courts) 09 10.0 232,737,812 057 bai Entry Operator II 70 2.0 500,122 058 Talk IV, LAW BUREAU 18 0.1 \$105,088 059 Administrator Assistant IV 18 0.1 \$105,088 050 Administrative Assistant IV 18 0.1 \$50,082 050 Administrative Assistant III 16 10 \$50,082 050 Administrative Assistant III 16 10 \$50,082 050 Administrative Assistant II 16 10 \$50,082 050 Administrative Assistant II 16 10 \$50,082 051 Administrative Assistant II 17 \$10 \$50,082 052 MESTIC RELATIONS DIVISION - 3350802 2 10 \$50,000 053 Administrative Assistant I 17 <td< td=""><td>0907</td><td>Clerk V</td><td>11</td><td></td><td></td><td>8.0</td><td>\$286,682</td></td<>	0907	Clerk V	11			8.0	\$286,682
420 Clerk IV, Senior (Courts) 10 33,343,437,437 00% Clerk IV 9 10 322,2170 05% Lake Intry Operator II 9 2,23 80,122 Table Intry Operator II 10 35,700 80,122 Table IV LAW BUREAU Table IV LAW ADMINISTRATION - 3350801 00% Administrative Assistant IV 18 0 10 80,022 0585 Taffic Violations Supenisor II 18 0 1 95,082 0404 Administrative Assistant III 16 10 95,082 0410 Administrative Assistant II 16 10 95,002 042 Processor Screed February Carrier 23 10 95,002 045 160 10 95,002 95,002 045 161 10 95,002 95,002 045 162 10 95,002 95,002 045 162 10 95,002 95,002 045 <td>0955</td> <td>Data Entry Operator III</td> <td>11</td> <td></td> <td></td> <td>1.0</td> <td>\$38,189</td>	0955	Data Entry Operator III	11			1.0	\$38,189
906 Clerk IV 09 100 202, 20 20,122 095 Date Entry Operator II 09 20 36,122 18 FAMILY LAW BUREAU 3 FAMILY LAW ADMINISTRATION - 3350801 1007 Sascolate Clerk of The Croul Court 24 10 310,828,837 0508 Administrative Assistant II 18 0 1 58,848 0509 Administrative Assistant II 16 10 58,988 0500 Administrative Assistant II 16 10 58,988 0500 Deep Struck Relations Division - 3350802 1 42,928 10 58,988 0500 Administrative Assistant II 23 10 82,929 0500 Administrative Assistant IV 23 10 82,921 0510 Administrative Assistant IV 17 10 82,722 0510 Administrative Assistant II 17 10 82,722 0510 Administrative Assistant II 14 10 84,722 05	0227	Cashier II	10			3.0	\$102,877
094 Bale Entry Operator II 9 2.0 80.122 178.18 \$3.708.12 18.18 \$3.708.12 18.18 \$3.708.12 18.18 18.18 18.18 19.0 <th< td=""><td>4220</td><td>Clerk IV, Senior (Courts)</td><td>10</td><td></td><td></td><td>13.0</td><td>\$437,437</td></th<>	4220	Clerk IV, Senior (Courts)	10			13.0	\$437,437
17.18 BUREAU 7 MILY LAW BUREAU 17.1 MILY CAW ADMINISTRATION - 3350001 3.0 Scaled Colf of The Circli Cord 24 1.0 510,508.88 0.50 Ministrative Assistant IV 18 0.1 550,808.88 0.50 Ministrative Assistant III 16 0.50,908.10 500,908.10 1.0 Ministrative Assistant III 16 0.50,908.10 500,908.10 500,908.10 500,908.10 500,908.10 500,908.10 500,908.10 500,908.10 500,908.10 500,908.10 500,908.10 500,908.10 500,908.10 500,908.10 500,908.10 500,908.10 500,908.10 500,909.10 500,90	0906	Clerk IV	09			10.0	\$282,170
88 FAMILY LAW BUNKINTEATION - 3350810 1000 Associate Circle for fire Circuit Court 24 10 850.86 1005 Associate Circle for For Circuit Court 18 10 858.88 1085 7 affic Violation's Supervisor II 18 10 859.88 1086 7 affic Violation's Supervisor II 18 10 859.89 1087 Administrative Assistant III 16 10 859.80 1087 Administrative Assistant II 6 10 859.80 1088 Pole Deputy Click of The Circuit Court 23 10 892.80 1089 Legal Systems Analyst 22 10 892.80 1080 Administrative Assistant IV 17 10 557.20 1181 Data Processing Coordinator 16 10 894.72 1182 Accountant III 15 20 150.72 1084 Accountant III 16 13 94.27 1085 Accountant III 16 39.74 1086 <td>0954</td> <td>Data Entry Operator II</td> <td>09</td> <td></td> <td></td> <td>2.0</td> <td>\$60,122</td>	0954	Data Entry Operator II	09			2.0	\$60,122
88 FAMILY LAW BUNKINTEATION - 3350810 1000 Associate Circle for fire Circuit Court 24 10 850.86 1005 Associate Circle for For Circuit Court 18 10 858.88 1085 7 affic Violation's Supervisor II 18 10 859.88 1086 7 affic Violation's Supervisor II 18 10 859.89 1087 Administrative Assistant III 16 10 859.80 1087 Administrative Assistant II 6 10 859.80 1088 Pole Deputy Click of The Circuit Court 23 10 892.80 1089 Legal Systems Analyst 22 10 892.80 1080 Administrative Assistant IV 17 10 557.20 1181 Data Processing Coordinator 16 10 894.72 1182 Accountant III 15 20 150.72 1084 Accountant III 16 13 94.27 1085 Accountant III 16 39.74 1086 <td></td> <td></td> <td></td> <td></td> <td></td> <td>121.8</td> <td>\$5.170.812</td>						121.8	\$5.170.812
0010 Associate Clerk of The Circuit Court 24 1.0 \$105.00 0050 Administative Assistant IV 18 0.1 \$58.487 0581 Traffic Violations Supervisor III 18 0.0 \$60.622 0404 Administative Assistant III 16 \$50.981 \$50.981 0407 Administative Assistant III 14 \$10.00 \$42.826 0509 Other Deput Clerk of The Circuit Court 23 1.0 \$82.210 0509 Elled Systems Analyst 22 1.0 \$82.210 0501 Administrative Assistant IV 18 3.0 \$10.911 0510 Ada Processing Coordinator 16 1.0 \$57.240 0511 Ada Processing Coordinator 16 1.0 \$57.240 0510 Outr Clerk ITanier 15 1.0 \$57.240 0511 Administrative Assistant II 14 1.0 \$67.237 052 Outr Clerk II 13 2.0 \$10.737 054 Administrative Assistant I	08 FA	AMILY LAW BUREAU					
0000 Administrative Assistant IV 18 0.1 \$58,487 0585 Taffic Violations Supervisor II 18 1.0 \$60,622 0587 Administrative Assistant III 16 50,982 0587 Administrative Assistant II 16 50,982 0588 Administrative Assistant II 16 50,982 0590 DMESTIC RELATIONS DIVISION - 3350802 7 10 \$92,801 0518 Legal Systems Analyst 23 10 \$92,801 0519 Administrative Assistant IV 18 3 156,713 0510 Administrative Assistant IV 17 10 \$92,201 0514 Accountant III 15 10 \$51,210 0510 Out Clerk/Trainer 15 10 \$10,000 0512 Administrative Assistant II 14 10 \$10,000 0512 Court Clerk II 13 20 \$10,000 0512 Court Clerk II 13 30 \$10,000 0513	01	FAMILY LAW ADMINISTRATION - 3350801					
658 Traffic Violations Supervisor II 18 10 \$66,622 0048 Administrative Assistant III 16 10 \$50,981 047 Administrative Assistant III 14 10 \$42,826 Variable Assistant III 14 10 \$42,826 Variable Assistant IV 23 10 \$82,801 050 Administrative Assistant IV 18 30 \$169,113 014 Accountant IV 17 10 \$57,240 018 Accountant III 5 10 \$57,240 019 Accountant III 15 10 \$57,240 010 Accountant III 16 10 \$57,240 010 Accountant III 16 10 \$65,220 010 Accountant III 16 10 \$65,220 052 Court Clerk Trainer 13 20 \$10,310 052 Court Clerk II 13 20 \$10,410 052 Court Clerk II	0010	Associate Clerk of The Circuit Court	24			1.0	\$105,088
0048 Administrative Assistant III 16 1.00 \$50.981 0047 Administrative Assistant III 16 \$1.00 \$42.826 To DMESTIC RELATIONS DIVISION - 3350802 0529 Chief Deputy Clerk of The Circuit Court 23 1.01 \$82.310 0540 Legal Systems Analyst 22 1.00 \$82.310 0540 Administrative Assistant IV 17 1.01 \$57.240 0118 Data Processing Coordinator 16 1.0 \$57.240 0140 Accountant IV 17 1.0 \$57.240 0141 Accountant III 5 1.0 \$57.240 0142 Accountant III 15 1.0 \$57.240 0154 Accountant II 16 1.0 \$57.240 0165 Court Clerk II 13 2.0 \$15.016 0174 Accountant II 13 2.0 \$15.016 0184 Accountant II 13 2.0 \$15.016 0184 Accountant II 13 2.0 \$15.016 0184 Accountant II 13 2.0 \$15.016	0050	Administrative Assistant IV	18			0.1	\$58,487
ODEA Administrative Assistant II 14 \$1,00 \$3,28,200 DMESTIC RELATIONS DIVISION - 3350802 052 Chief Deputy Clerk of The Circuit Court 23 1.0 \$92,801 053 Chief Deputy Clerk of The Circuit Court 23 1.0 \$92,801 054 Legal Systems Analyst 22 1.0 \$82,301 055 Administrative Assistant IV 18 3.0 \$150,410 054 Administrative Assistant II 15 1.0 \$57,240 054 Court Clerk IT Trainer 15 1.0 \$150,210 055 Court Clerk II 13 2.0 \$150,210 056 Court Clerk II 13 2.0 \$150,210 057 Outr Clerk II 13 2.0 \$150,210 058 Court Clerk II 13 2.0 \$150,210 059 Court Clerk II 13 2.0 \$150,210 050 Court Clerk II 13 2.0 \$150,210 051 Court C	0585	Traffic Violations Supervisor II	18			1.0	\$60,622
4.1 \$318,004 02 DOMESTIC RELATIONS DIVISION - 3350802 0529 Chief Depuly Clerk of The Circuit Court 23 1.0 \$92,801 0518 Legal Systems Analyst 22 1.0 \$82,310 0505 Administrative Assistant IV 18 3.0 \$169,113 0144 Accountant IV 17 1.0 \$554,729 0143 Accountant III 15 1.0 \$51,210 0408 Court Clerk/Trainer 15 1.0 \$51,210 0509 Court Clerk II 14 1.0 \$46,237 0512 Court Clerk II 13 2.0 \$91,018 0512 Court Clerk I 13 3.0 \$17,074 0512 Court Clerk I 13 3.0 \$1,019 0	0048	Administrative Assistant III	16			1.0	\$50,981
DVMESTIC RELATIONS DIVISION-3350802 0529 Chief Deputy Clerk of The Circuit Court 23 1.0 \$92,801 0618 Legal Systems Analyst 22 1.0 \$82,310 0540 Administrative Assistant IV 18 3.0 \$169,113 0144 Accountant IV 17 1.0 \$57,240 0118 Data Processing Coordinator 16 1.0 \$57,240 0143 Accountant III 1.0 \$54,729 0143 Accountant III 1.0 \$15,021 044 Accountant II 1.0 \$46,237 047 Administrative Assistant II 1.4 1.0 \$46,237 040 Accountant II 3.0 \$15,016 0412 Accountant II 3.0 \$19,427 4200 Computer Operator I Senior (Courts) 13 3.0 \$19,477 4201 Administrative Assistant I 12 4.0 \$15,873 101 Clerk V 1.0 5.0 \$18,800 1	0047	Administrative Assistant II	14			1.0	\$42,826
0529 Chief Deputy Clerk of The Circuit Court 23 1.0 \$92,801 0618 Legal Systems Analyst 22 1.0 \$82,310 0505 Administrative Assistant IV 1.8 3.0 \$169,113 0144 Accountant IV 1.7 1.0 \$57,240 1118 Data Processing Coordinator 1.6 1.0 \$57,240 1120 Accountant III 1.5 1.0 \$51,210 0608 Court Clerk/Trainer 1.5 1.0 \$51,210 0608 Court Clerk II 1.0 \$10,210 0740 Administrative Assistant II 1.0 \$10,210 0741 Accountant II 1.0 \$10,104 0742 Accountant II 1.0 \$10,104 0743 Accountant II 1.0 \$10,104 0744 Accountant II 1.0 \$10,407 0745 Administrative Assistant I 1.0 \$1,407 0740 Administrative Assistant I 1.0 \$1,407 <td< td=""><td></td><td>DOMESTIC DEL ATIONO DIVISIONA COFFOCO</td><td></td><td></td><td></td><td>4.1</td><td>\$318,004</td></td<>		DOMESTIC DEL ATIONO DIVISIONA COFFOCO				4.1	\$318,004
0618 Legal Systems Analyst 22 1.0 \$82,310 0050 Administrative Assistant IV 18 3.0 \$169,113 0144 Accountant IV 17 1.0 \$57,240 1118 Data Processing Coordinator 16 1.0 \$57,240 0143 Accountant III 15 1.0 \$51,210 0608 Court Clerk/Trainer 15 2.0 \$103,775 0747 Administrative Assistant II 14 1.0 \$46,237 0752 Court Clerk II 13 2.0 \$91,427 4200 Computer Operator I Senior (Courts) 13 2.0 \$91,427 4201 Court Clerk I 13 3.0 \$1,497,475 4202 Court Clerk IV 13 3.0 \$1,497,475 4203 Court Clerk IV 12 4.0 \$1,873,873 4101 Computer Operator I 1 5.0 \$81,893 4002 Clerk V 1 5.0 \$81,893			00			1.0	\$00.001
0050 Administrative Assistant IV 18 3.0 \$169,113 0144 Accountant IV 17 1.0 \$57,240 1118 Data Processing Coordinator 16 1.0 \$57,240 0143 Accountant III 15 1.0 \$51,210 0608 Court Clerk/Trainer 15 2.0 \$103,775 047 Administrative Assistant II 14 1.0 \$46,237 0525 Court Clerk II 13 2.0 \$91,427 4200 Computer Operator I Senior (Courts) 13 2.0 \$91,427 4201 Administrative Assistant I 13 3.0 \$1,497,475 0404 Administrative Assistant I 12 4.0 \$15,7873 110 Computer Operator I 12 4.0 \$183,901 090 Clerk V 11 5.0 \$81,892 0202 Cashier II 10 3.0 \$84,802 4203 Data Entry Operator III, Senior (Courts) 10 3.0 \$95,178 4204 Clerk IV, Senior (Courts) 10 6.9 <td< td=""><td></td><td></td><td></td><td></td><td></td><td></td><td></td></td<>							
0144 Accountant IV 17 1.0 \$57,240 1118 Data Processing Coordinator 16 1.0 \$54,729 0143 Accountant III 15 1.0 \$51,210 0608 Court Clerk/Trainer 15 2.0 \$103,775 0747 Administrative Assistant II 14 1.0 \$46,237 0525 Court Clerk II 13 2.0 \$91,427 4200 Computer Operator I Senior (Courts) 13 2.0 \$91,427 4201 Administrative Assistant I 13 2.0 \$91,427 4202 Computer Operator I Senior (Courts) 13 3.0 \$1,497,475 5041 Administrative Assistant I 12 4.0 \$157,873 110 Computer Operator I 5.0 \$81,991 907 Clerk V 11 5.0 \$183,901 908 Data Entry Operator III 1.0 \$38,953 909 Clerk IV, Senior (Courts) 10 6.9 \$271,726 902 Clerk IV, Senior (Courts) 10 6.9 \$271,726 <tr< td=""><td></td><td></td><td></td><td></td><td></td><td></td><td></td></tr<>							
1118 Data Processing Coordinator 16 1.0 \$\$5,29 0143 Accountant III 15 1.0 \$\$1,210 0608 Court Clerk/Trainer 15 2.0 \$103,775 0047 Administrative Assistant II 14 1.0 \$46,237 0552 Court Clerk II 13 2.0 \$91,827 4200 Computer Operator I Senior (Courts) 13 2.0 \$90,184 0551 Court Clerk I 3 3.0 \$1,497,475 0040 Administrative Assistant I 12 4.0 \$15,783 1101 Computer Operator I 12 4.0 \$183,901 0907 Clerk V 11 5.0 \$183,901 0907 Clerk V 11 5.0 \$183,901 0907 Cashier II 10 2.0 \$64,800 4210 Data Entry Operator II, Senior (Courts) 10 6.9 \$271,726 0220 Cashier II 6.9 \$271,726 0220 Cashier II 6.9 \$271,726 0220 Cashier II							
0143 Accountant III 15 1.0 \$51,210 0668 Court Clerk/Trainer 15 2.0 \$103,775 0047 Administrative Assistant II 14 1.0 \$46,237 0552 Court Clerk II 14 3.0 \$150,186 0142 Accountant II 3 2.0 \$91,427 4200 Computer Operator I Senior (Courts) 13 2.0 \$90,184 0551 Court Clerk I 13 34.0 \$1,497,475 0046 Administrative Assistant I 12 4.0 \$157,873 110 Computer Operator I 12 4.0 \$181,920 0907 Clerk V 11 5.0 \$183,901 0907 Clerk IV Operator III 10 2.0 \$48,800 4210 Data Entry Operator II, Senior (Courts) 10 3.0 \$95,178 4220 Clerk IV, Senior (Courts) 10 6.9 \$271,726 0226 Cashier I 09 2.0 \$55,478							
0608 Court Clerk/Trainer 15 2.0 \$103.775 0047 Administrative Assistant II 14 1.0 \$46,237 0552 Court Clerk II 14 3.0 \$150,186 0142 Accountant II 13 2.0 \$91,427 4200 Computer Operator I Senior (Courts) 13 34.0 \$1,497,475 0046 Administrative Assistant I 12 4.0 \$157,873 1101 Computer Operator I 12 4.0 \$157,873 1101 Computer Operator II 5.0 \$81,901 0907 Clerk V 11 5.0 \$183,901 0907 Clerk V 11 5.0 \$81,801 0207 Cashier II 10 2.0 \$84,802 4210 Data Entry Operator II, Senior (Courts) 10 3.0 \$95,178 4220 Cerk IV, Senior (Courts) 10 6.9 \$271,726 0226 Cashier I 09 2.5 \$55,488		9					
0047 Administrative Assistant II 14 1.0 \$46,237 0552 Court Clerk II 14 3.0 \$150,186 0142 Accountant II 13 2.0 \$91,427 4200 Computer Operator I Senior (Courts) 13 2.0 \$90,184 0551 Court Clerk I 3 34.0 \$1,497,475 0046 Administrative Assistant I 12 4.0 \$157,873 1101 Computer Operator I 12 4.0 \$183,901 0907 Clerk V 11 5.0 \$183,901 0907 Clerk V 11 1.0 \$38,953 0227 Cashier II 10 2.0 \$64,860 4210 Data Entry Operator II, Senior (Courts) 10 3.0 \$95,178 4220 Celk IV, Senior (Courts) 10 6.9 \$271,726 0226 Cashier I 09 2.0 \$55,481							
0552 Court Clerk II 14 3.0 \$150,186 0142 Accountant II 2.0 \$91,427 4200 Computer Operator I Senior (Courts) 13 2.0 \$90,184 0551 Court Clerk I 3 34.0 \$1,477,475 0046 Administrative Assistant I 12 4.0 \$157,873 1101 Computer Operator I 12 2.0 \$81,192 0907 Clerk V 11 5.0 \$183,901 0955 Data Entry Operator III 10 2.0 \$64,860 4210 Data Entry Operator II, Senior (Courts) 10 3.0 \$95,178 4220 Clerk IV, Senior (Courts) 10 6.9 \$271,726 0226 Cashier I 0 6.9 \$271,726 0226 Cashier I 0 6.9 \$255,478							
0142 Accountant II 13 2.0 \$91,427 4200 Computer Operator I Senior (Courts) 13 2.0 \$90,184 0551 Court Clerk I 13 34.0 \$1,497,475 0046 Administrative Assistant I 12 4.0 \$157,873 1101 Computer Operator I 12 2.0 \$81,192 0907 Clerk V 11 5.0 \$183,901 0955 Data Entry Operator III 10 2.0 \$64,860 4210 Data Entry Operator II, Senior (Courts) 10 3.0 \$95,178 4220 Clerk IV, Senior (Courts) 10 6.9 \$271,726 0226 Cashier I 0 3.0 \$55,478							
4200 Computer Operator I Senior (Courts) 13 2.0 \$90,184 0551 Court Clerk I 13 34.0 \$1,497,475 0046 Administrative Assistant I 12 4.0 \$157,873 1101 Computer Operator I 12 2.0 \$81,192 0907 Clerk V 11 5.0 \$183,901 0955 Data Entry Operator III 10 3.0 \$38,953 0227 Cashier II 10 3.0 \$95,178 4220 Data Entry Operator II, Senior (Courts) 10 3.0 \$95,178 4220 Clerk IV, Senior (Courts) 10 6.9 \$271,726 0226 Cashier I 09 2.0 \$55,478							
0551 Court Clerk I 34.0 \$1,497,475 0046 Administrative Assistant I 12 4.0 \$157,873 1101 Computer Operator I 12 2.0 \$81,192 0907 Clerk V 11 5.0 \$183,901 0955 Data Entry Operator III 10 2.0 \$64,860 4210 Data Entry Operator II, Senior (Courts) 10 3.0 \$95,178 4220 Clerk IV, Senior (Courts) 10 6.9 \$271,726 025 Cashier I 09 2.0 \$55,478							
0046 Administrative Assistant I 12 4.0 \$157,873 1101 Computer Operator I 12 2.0 \$81,192 0907 Clerk V 11 5.0 \$183,901 0925 Data Entry Operator III 1.0 338,953 0227 Cashier II 10 2.0 \$64,860 4210 Data Entry Operator II, Senior (Courts) 10 3.0 \$95,178 4220 Clerk IV, Senior (Courts) 10 6.9 \$271,726 025 Cashier I 09 555,478							
1101 Computer Operator I 12 2.0 \$81,192 0907 Clerk V 11 5.0 \$183,901 0955 Data Entry Operator III 10 33,953 0227 Cashier II 10 2.0 \$64,860 4210 Data Entry Operator II, Senior (Courts) 10 3.0 \$95,178 4220 Clerk IV, Senior (Courts) 10 6.9 \$271,726 022 Cashier I 09 2.0 \$55,478							
0907 Clerk V 11 5.0 \$183,901 0955 Data Entry Operator III 11 1.0 \$38,953 0227 Cashier II 10 2.0 \$64,860 4210 Data Entry Operator II, Senior (Courts) 10 3.0 \$95,178 4220 Clerk IV, Senior (Courts) 10 6.9 \$271,726 022 Cashier I 09 2.0 \$55,478							
0955 Data Entry Operator III 1.0 \$38,953 0227 Cashier II 10 2.0 \$64,860 4210 Data Entry Operator II, Senior (Courts) 10 3.0 \$95,178 4220 Clerk IV, Senior (Courts) 10 6.9 \$271,726 020 Cashier I 09 2.0 \$55,478							
0227 Cashier II 10 2.0 \$64,860 4210 Data Entry Operator II, Senior (Courts) 10 3.0 \$95,178 4220 Clerk IV, Senior (Courts) 10 6.9 \$271,726 0226 Cashier I 09 2.0 \$55,478							
4210 Data Entry Operator II, Senior (Courts) 10 3.0 \$95,178 4220 Clerk IV, Senior (Courts) 10 6.9 \$271,726 0226 Cashier I 09 2.0 \$55,478							
4220 Clerk IV, Senior (Courts) 10 6.9 \$271,726 0226 Cashier I 09 2.0 \$55,478							
0226 Cashier I 09 2.0 \$55,478							
0906 Clerk IV 09 2.7 \$82,293							
	0906	Clerk IV	09			2.7	\$82,293

			2007 APPROPRIATION	APPROVED & ADOPTED		
JOB (CODE AND TITLE	GRADE	FTE POS. SALARIES	FTE POS.	SALARIES	
0954	Data Entry Operator II	09			\$25,000	
				80.6	\$3,543,141	
03	JUVENILE CHILD PROTECTION DIVISION - 3350803					
0529	Chief Deputy Clerk of The Circuit Court	23		1.0	\$86,533	
0554	Court Clerk IV	17		1.0	\$58,971	
0048	Administrative Assistant III	16		2.0	\$105,972	
0517	Legal Secretary	15		1.0	\$51,210	
0608	Court Clerk/Trainer	15		1.0	\$53,820	
0047	Administrative Assistant II	14		2.0	\$90,963	
0552	Court Clerk II	14		6.0	\$294,508	
0551	Court Clerk I	13		11.0	\$477,657	
0046	Administrative Assistant I	12		3.0	\$119,841	
0907	Clerk V	11		3.0	\$115,331	
0955	Data Entry Operator III	11		1.0	\$37,726	
4220	Clerk IV, Senior (Courts)	10		4.0	\$138,399	
0906	Clerk IV	09		1.0	\$31,585	
				37.0	\$1,662,516	
04	JUVENILE JUSTICE DIVISION - 3350804				* 1,000,000	
0529	Chief Deputy Clerk of The Circuit Court	23		2.0	\$177,189	
1113	Systems Analyst IV	21		1.0	\$83,061	
0050	Administrative Assistant IV	18		1.0	\$63,087	
0554	Court Clerk IV	17		1.0	\$56,701	
0553	Court Clerk III	16		2.0	\$102,148	
0608	Court Clerk/Trainer	15		1.0	\$52,260	
0047	Administrative Assistant II	14		1.0	\$46,237	
0552	Court Clerk II	14		7.0	\$337,092	
0551	Court Clerk I	13		9.0	\$397,680	
0046	Administrative Assistant I	12		2.0	\$84,246	
1101	Computer Operator I	12		1.0	\$41,707	
0907	Clerk V	11		3.0	\$115,874	
0955	Data Entry Operator III	11		2.0	\$77,626	
4210	Data Entry Operator II, Senior (Courts)	10		2.0	\$64,821	
4220	Clerk IV, Senior (Courts)	10		5.0	\$168,200	
0906	Clerk IV	09		3.0	\$80,580	
			·	43.0	\$1,948,509	
05	CHILD SUPPORT PROGRAM - 3350805			43.0	\$1,740,507	
0551	Court Clerk I	13		4.0	\$214,793	
4210	Data Entry Operator II, Senior (Courts)	10		1.0	\$33,890	
4220	Clerk IV, Senior (Courts)	10		2.0	\$175,491	
1220	olik IV, Schiol (Source)	10				
00 CE	RIMINAL BUREAU			7.0	\$424,174	
	CRIMINAL BUREAU ADMINISTRATION - 3350901					
0010	Associate Clerk of The Circuit Court	24		1.0	\$105,088	
0010	Administrative Assistant III	16		1.0	\$49,269	
0040	Administrative Assistant in	10				
no.	CRIMINAL DIVISION - 3350902			2.0	\$154,357	
0529	Chief Deputy Clerk of The Circuit Court	23		1.0	\$77,596	
0618	Legal Systems Analyst	22		1.0	\$71,609	
0051	Administrative Assistant V	20		1.0	\$63,533	
0577	Criminal Records & Filing Supervisor II	20		1.0	\$73,362	
0311	Similar Nocords & Filling Supervisor II	20		1.0	Ψ13,302	

			2007 Appropriation		APPROVED & ADOPTED	
JOB C	CODE AND TITLE	GRADE	FTE POS.	SALARIES	FTE POS.	SALARIES
0555	Court Clerk V	18			1.0	\$124,283
0554	Court Clerk IV	17			2.0	\$116,211
0048	Administrative Assistant III	16			1.0	\$53,124
0553	Court Clerk III	16			2.0	\$99,962
0608	Court Clerk/Trainer	15			1.0	\$52,108
0047	Administrative Assistant II	14			3.0	\$133,059
1102	Computer Operator II	14			1.0	\$45,781
0552	Court Clerk II	14			6.0	\$298,427
0142	Accountant II	13			1.0	\$44,814
4200	Computer Operator I Senior (Courts)	13			1.0	\$45,245
0551	Court Clerk I	13			51.7	\$2,269,609
0046	Administrative Assistant I	12			12.0	\$504,581
0907	Clerk V	11			4.9	\$185,318
0955	Data Entry Operator III	11			1.0	\$38,953
0227	Cashier II	10			2.0	\$70,067
4220	Clerk IV, Senior (Courts)	10			12.0	\$479,586
0906	Clerk IV	09			6.0	\$171,169
0954	Data Entry Operator II	09			0.6	\$26,275
					113.2	\$5,044,672
	CRIMINAL DEPARTMENT - 3350903	22				***
0529	Chief Deputy Clerk of The Circuit Court	23			1.0	\$92,820
0579	Criminal Records & Filing Supervisor III	22			1.0	\$86,884
0577	Criminal Records & Filing Supervisor II	20			1.0	\$68,272
0050	Administrative Assistant IV	18			2.0	\$123,898
0251	Business Manager I	18			1.0	\$57,526
0554	Court Clerk IV	17			3.0	\$176,913
0048	Administrative Assistant III	16			4.0	\$258,689
0553	Court Clerk III	16			4.0	\$210,246
0608	Court Clerk/Trainer	15			1.0	\$53,820
0047	Administrative Assistant II	14			4.0	\$176,459
0174	Bookkeeper IV	14			1.0	\$37,183
0552	Court Clerk II	14			7.0	\$436,213
0142	Accountant II	13			1.0	\$45,245
0936	Stenographer V	13			1.0	\$46,613
4200	Computer Operator I Senior (Courts)	13			1.0	\$46,613
0551	Court Clerk I	13			63.0	\$3,001,389
0046	Administrative Assistant I	12			19.0	\$788,619
0228	Cashier III	12			1.0	\$41,629
1101	Computer Operator I	12			4.0	\$165,140
0907	Clerk V	11			2.0	\$71,147
0955	Data Entry Operator III	11			3.0	\$113,267
4210	Data Entry Operator II, Senior (Courts)	10			1.0	\$36,151
4220	Clerk IV, Senior (Courts)	10			18.0	\$704,691
0226	Cashier I	09			2.0	\$60,631
0906	Clerk IV	09			21.0	\$639,328
0954	Data Entry Operator II	09			2.5	\$83,325
4613	Internship Clerk	09			1.0	\$26,109
10 10	PT MUNICIPAL PUDEAU				170.5	\$7,648,820
	CT MUNICIPAL BUREAU CIVIL DIVISION - 3351001					
0010	Associate Clerk of The Circuit Court	24			1.0	\$104,410

			2007 Appropriation	APPROVED & ADOPTED	
JOB C	CODE AND TITLE	GRADE	FTE POS. SALARIES	FTE POS.	SALARIES
0618	Legal Systems Analyst	22		1.0	\$85,733
0051	Administrative Assistant V	20		2.0	\$196,724
0050	Administrative Assistant IV	18		3.0	\$182,770
0555	Court Clerk V	18		3.0	\$169,482
0554	Court Clerk IV	17		3.0	\$151,395
0048	Administrative Assistant III	16		2.0	\$103,441
0584	Traffic Violations Supervisor I	16		1.0	\$45,970
0553	Court Clerk III	16		2.0	\$105,867
0143	Accountant III	15		1.0	\$42,961
0608	Court Clerk/Trainer	15		2.0	\$106,080
0047	Administrative Assistant II	14		4.0	\$179,144
0552	Court Clerk II	14		6.0	\$298,906
0142	Accountant II	13		4.0	\$180,430
4200	Computer Operator I Senior (Courts)	13		3.0	\$135,304
0551	Court Clerk I	13		56.0	\$2,553,983
0046	Administrative Assistant I	12		17.0	\$718,301
1101	Computer Operator I	12		3.0	\$124,736
0907	Clerk V	11		23.1	\$964,078
0955	Data Entry Operator III	11		3.0	\$107,336
0227	Cashier II	10		10.0	\$347,205
4220	Clerk IV, Senior (Courts)	10		41.9	\$1,493,217
0906	Clerk IV	09		21.4	\$766,828
0954	Data Entry Operator II	09		8.0	\$233,282
				221.4	\$9,397,583
	TRAFFIC DIVISION - 3351002				
0581	Director of Traffic Violations Bureau II	23		1.0	\$86,188
1108	Programmer IV	22		0.5	\$71,536
1112	Systems Analyst III	20		1.0	\$73,347
0145	Accountant V	19		1.0	\$68,855
0050	Administrative Assistant IV	18		1.0	\$123,709
0555	Court Clerk V	18		1.0	\$56,610
0585	Traffic Violations Supervisor II	18		2.0	\$121,147
0508	Court Coordinator II	17		1.0	\$55,613
0554	Court Clerk IV	17		1.0	\$57,240
0048	Administrative Assistant III	16		1.0	\$46,051
0584	Traffic Violations Supervisor I	16		3.0	\$160,977
0608	Court Clerk/Trainer	15		1.0	\$53,820
0047	Administrative Assistant II	14		7.0	\$316,392
0174	Bookkeeper IV	14		1.0	\$50,062
0552	Court Clerk II	14		7.8	\$496,222
0142	Accountant II	13		4.9	\$216,549
4200	Computer Operator I Senior (Courts)	13		1.0	\$46,613
0551	Court Clerk I	13		33.3	\$1,585,175
0046	Administrative Assistant I	12		22.0	\$927,207
0228	Cashier III	12		2.0	\$83,598
1101	Computer Operator I	12		2.0	\$84,246
0907	Clerk V	11		17.0	\$649,876
0227	Cashier II	10		6.0	\$205,665 \$26,151
4210	Data Entry Operator II, Senior (Courts)	10		1.0	\$36,151 \$1,725,605
4220 0226	Clerk IV, Senior (Courts)	10 09		45.5 1.0	\$1,725,605 \$28,162
U220	Cashier I	UY		1.0	\$28,10Z

			2007 APPROPRIATION			PROVED DOPTED
JOB (CODE AND TITLE	GRADE	FTE POS.	SALARIES	FTE POS.	SALARIES
0906	Clerk IV	09			7.0	\$220,922
					173.0	\$7,647,538
11 SL	JBURBAN OPERATIONS BUREAU					
01	SUBURBAN OPERATIONS BUREAU ADMINISTRATION - 3351101					
0010	Associate Clerk of The Circuit Court	24			1.0	\$105,088
1112	Systems Analyst III	20			1.0	\$73,362
					2.0	\$178,450
	DISTRICT 2 - SKOKIE - 3351102	20			1.0	#01.00 F
0529	Chief Deputy Clerk of The Circuit Court	23			1.0	\$91,905
1113	Systems Analyst IV	21			1.0	\$78,652
0555	Court Clerk V	18			1.0	\$61,196
0585	Traffic Violations Supervisor II	18			1.0	\$61,196
0508	Court Coordinator II	17			1.0	\$56,701
0576	Criminal Records & Filing Supervisor I	17			1.0	\$57,240
1118	Data Processing Coordinator	16			1.0	\$54,729
0553	Court Clerk III	16			2.0	\$106,794
0608	Court Clerk/Trainer	15			2.0	\$106,080
0552	Court Clerk II	14			6.8	\$341,390
0142	Accountant II	13			2.0	\$136,672
0551	Court Clerk I	13			14.8	\$636,027
0046	Administrative Assistant I	12			11.0	\$458,270
1101	Computer Operator I	12			2.0	\$83,830
0173	Bookkeeper III	11				\$43,404
0907	Clerk V	11			6.0	\$258,676
0955	Data Entry Operator III	11			2.0	\$74,757
0227	Cashier II	10			4.0	\$137,088
4210	Data Entry Operator II, Senior (Courts)	10			0.6	\$28,145
4220	Clerk IV, Senior (Courts)	10			9.8	\$364,259
0906	Clerk IV	09			11.6	\$364,384
0954	Data Entry Operator II	09			1.0	\$28,939
03	DISTRICT 3 - ROLLING MEADOWS - 3351103				82.6	\$3,630,334
0529	Chief Deputy Clerk of The Circuit Court	23			1.0	\$86,275
	Training Coordinator IV	21			1.0	\$78,902
0555	Court Clerk V	18			1.0	\$60,701
0508	Court Coordinator II	17			1.0	\$56,701
0553	Court Clerk III	16			2.0	\$101,566
0047	Administrative Assistant II	14			1.7	\$81,158
0552	Court Clerk II	14			10.1	\$535,516
0142	Accountant II	13			3.0	\$136,419
4200	Computer Operator I Senior (Courts)	13			1.0	\$44,293
0551	Court Clerk I	13			13.0	\$626,597
0046	Administrative Assistant I	12			10.0	\$412,510
0228	Cashier III	12			1.0	\$41,261
1101	Computer Operator I	12			2.0	\$81,217
0907	Clerk V	11			5.7	\$220,927
0227	Cashier II	10			3.0	\$128,115
4210	Data Entry Operator II, Senior (Courts)	10			3.6	\$135,180
4220	Clerk IV, Senior (Courts)	10			13.0	\$530,650
0906	Clerk IV	09			14.5	\$438,966
2,30		٧,			11.0	ų.30,700

			2007 APPROPRIATION		PROVED DOPTED
JOB (CODE AND TITLE	GRADE FTE POS.	SALARIES	FTE POS.	SALARIES
0954	Data Entry Operator II	09		3.0	\$83,175
				90.6	\$3,880,129
04	DISTRICY 4 - MAYWOOD - 3351104				
0529	Chief Deputy Clerk of The Circuit Court	23		1.0	\$83,307
0051	Administrative Assistant V	20		1.0	\$63,647
0050	Administrative Assistant IV	18		2.1	\$187,370
0585	Traffic Violations Supervisor II	18		1.0	\$60,899
0048	Administrative Assistant III	16		1.0	\$53,124
0553	Court Clerk III	16		1.0	\$49,269
0608	Court Clerk/Trainer	15		2.0	\$107,640
0047	Administrative Assistant II	14		1.0	\$37,763
0552	Court Clerk II	14		10.0	\$486,746
0142	Accountant II	13		1.0	\$45,245
4200	Computer Operator I Senior (Courts)	13		2.0	\$91,858
0551	Court Clerk I	13		9.0	\$383,343
0046	Administrative Assistant I	12		11.0	\$456,987
0228	Cashier III	12		2.0	\$82,613
0907	Clerk V	11		2.0	\$74,757
0955	Data Entry Operator III	11		1.0	\$38,953
0227	Cashier II	10		2.0	\$67,936
4210	Data Entry Operator II, Senior (Courts)	10		2.0	\$71,627
4220	Clerk IV, Senior (Courts)	10		12.0	\$409,201
0906	Clerk IV	09		5.0	\$173,453
0954	Data Entry Operator II	09		2.6	\$86,261
				71.7	\$3,111,999
05	DISTRICT 5 - BRIDGEVIEW - 3351105				
0529	Chief Deputy Clerk of The Circuit Court	23		1.0	\$92,731
0293	Administrative Analyst III	21		1.0	\$79,170
0050	Administrative Assistant IV	18		1.0	\$61,196
0585	Traffic Violations Supervisor II	18		1.0	\$60,745
0554	Court Clerk IV	17		1.0	\$54,354
0048	Administrative Assistant III	16		1.0	\$44,814
0608	Court Clerk/Trainer	15		1.0	\$106,080
0047	Administrative Assistant II	14		3.7	\$170,933
0552	Court Clerk II	14		10.0	\$491,729
0142	Accountant II	13		2.0	\$86,170
4200	Computer Operator I Senior (Courts)	13		1.0	\$44,326
0551	Court Clerk I	13		24.0	\$1,069,423
0046	Administrative Assistant I	12		10.0	\$411,528
0228	Cashier III	12		1.0	\$39,619
1023	Warehouse Records Clerk III	12		1.0	\$42,123
0907	Clerk V	11		5.0	\$191,753
0227	Cashier II	10		5.0	\$199,571
4210	Data Entry Operator II, Senior (Courts)	10		4.0	\$135,043
4220	Clerk IV, Senior (Courts)	10		16.0	\$520,567
0906	Clerk IV	09		6.0	\$198,817
1021	Warehouse Records Clerk I	09		1.0	\$28,009
				96.7	\$4,128,701
06	DISTRICT 6 - MARKHAM - 3351106				
0529	Chief Deputy Clerk of The Circuit Court	23		1.0	\$91,211

				2007 PRIATION		PROVED DOPTED
JOB 0	CODE AND TITLE	GRADE	FTE POS.	SALARIES	FTE POS.	SALARIES
0618	Legal Systems Analyst	22			1.0	\$87,222
0555	Court Clerk V	18			1.0	\$116,703
0585	Traffic Violations Supervisor II	18			0.8	\$59,401
0508	Court Coordinator II	17			1.0	\$56,701
0048	Administrative Assistant III	16			1.0	\$52,024
0553	Court Clerk III	16			1.0	\$54,729
0608	Court Clerk/Trainer	15			2.0	\$107,640
0047	Administrative Assistant II	14			2.0	\$89,063
0174	Bookkeeper IV	14			1.0	\$48,596
0552	Court Clerk II	14			5.0	\$348,968
0142	Accountant II	13			3.0	\$135,051
4200	Computer Operator I Senior (Courts)	13			1.0	\$34,632
0551	Court Clerk I	13			29.9	\$1,376,836
0046	Administrative Assistant I	12			11.0	\$474,949
0228	Cashier III	12				\$40,906
1101	Computer Operator I	12			2.0	\$81,188
0907	Clerk V	11			7.0	\$263,563
0955	Data Entry Operator III	11			1.0	\$38,352
0227	Cashier II	10			6.0	\$208,671
4210	Data Entry Operator II, Senior (Courts)	10			1.0	\$33,890
4220	Clerk IV, Senior (Courts)	10			13.0	\$541,953
0226	Cashier I	09			2.0	\$61,589
0906	Clerk IV	09			2.6	\$86,397
0954	Data Entry Operator II	09			1.5	\$59,853
					97.8	\$4,550,088
TOTA	L BUDGETED SALARIES AND POSITIONS		190.6	\$8,892,384	1,744.2	\$78,683,200
TURN	OVER ADJUSTMENT					(\$3,012,300)
OPER	ATING FUNDS TOTAL		190.6	\$8,892,384	1,744.2	\$75,670,900

PERSONAL SERVICES - SUMMARY OF POSITIONS BY GRADE

		2007 Opriation	APPROVEI N & ADOPTE		
GRADE	FTE POS.	SALARIES	FTE POS.	SALARIES	
S	1.0	\$105,000	1.0	\$105,000	
24	3.0	\$311,293	9.0	\$1,171,490	
23	8.0	\$659,740	25.0	\$2,185,595	
22	10.0	\$809,817	18.5	\$1,671,183	
21	3.0	\$222,759	6.0	\$478,275	
20	6.0	\$364,301	21.1	\$1,551,890	
19	2.0	\$131,080	3.0	\$206,565	
18	9.0	\$497,663	40.0	\$2,739,025	
17	8.0	\$430,146	29.0	\$1,627,738	
16	16.0	\$771,112	61.0	\$3,243,541	
15	9.0	\$416,218	30.0	\$1,654,749	
14	25.1	\$1,049,711	156.0	\$7,824,703	
13	10.6	\$423,130	496.6	\$22,606,586	
12	28.6	\$1,084,110	212.0	\$8,886,426	
11	26.1	\$893,226	139.7	\$5,419,253	
10	9.1	\$298,716	311.3	\$11,508,054	
09	16.1	\$424,362	185.0	\$5,803,086	
TOTAL BUDGETED SALARIES AND POSITIONS	190.6	\$8,892,384	1,744.2	\$78,683,200	
TURNOVER ADJUSTMENT				(3,012,300)	
OPERATING FUNDS TOTAL	190.6	\$8,892,384	1,744.2	\$75,670,900	

Grant Summary

GRAI	NT NUMBER AND TITLE	PERIOD	FTE POSITIONS	SALARIES	RECOMMENDED
CLE	RK OF THE CIRCUIT COURT - OFFICE OF THE CLERK				
779	CLERK OF THE CIRCUIT COURT CHILD SUPPORT ENFORCEMENT	7/07-6/08	133.0	5,974,918	8,227,100
832	CLERK OF THE CIRCUIT COURT DECLARATION OF INTENTION	7/05-12/07	2.0	70,990	127,900
CLER	K OF THE CIRCUIT COURT - OFFICE OF THE CLERK TOTAL		135.0	\$6,045,908	\$8,355,000

CLERK OF THE CIRCUIT COURT - OFFICE OF THE CLERK GRANT FUNDS

779 CLERK OF THE CIRCUIT COURT CHILD SUPPORT ENFORCEMENT

FUNDING PERIOD: 7/07-6/08

PERSONAL SERVICES - SUMMARY BY GRADE

	RECOMME	ENDED
GRADE	FTE POSITIONS	SALARIES
23	1.0	95,628
22	5.0	423,355
20	1.0	73,362
19	5.0	316,648
18	1.0	59,401
17	2.0	117,942
16	18.0	924,998
15	6.0	302,034
14	16.0	737,377
13	14.0	602,860
12	25.0	951,423
11	28.0	1,016,804
10	9.0	300,536
09	2.0	52,550
	133.0	\$5,974,918
TURNOVER ADJUSTMENT		-1,227,000
OPERATING FUNDS TOTAL	133.0	\$7,201,918

PERSONAL SERVICES - SUMMARY OF POSITIONS

RECOMMENDED

JOB C	JOB CODE AND TITLE		FTE POSITIONS	SALARIES
0537	Chief Deputy Clerk (Administrative Clerk)	23	1.0	95,628
0294	Administrative Analyst IV	22	1.0	86,275
0618	Legal Systems Analyst	22	2.0	162,813
1108	Programmer IV	22	2.0	174,267
0051	Administrative Assistant V	20	1.0	73,362
0145	Accountant V	19	5.0	316,648
0050	Administrative Assistant IV	18	1.0	59,401
0144	Accountant IV	17	2.0	117,942
0639	Investigator II	16	2.0	115,038
0048	Administrative Assistant III	16	15.0	757,061
0507	Court Coordinator I	16	1.0	52,899
0608	Court Clerk/Trainer	15	2.0	106,080
0143	Accountant III	15	4.0	195,954
0174	Bookkeeper IV	14	3.0	137,307
0638	Investigator I	14	10.0	460,038
0552	Court Clerk II	14	1.0	48,596
0047	Administrative Assistant II	14	2.0	91,436
0142	Accountant II	13	10.0	430,188
0551	Court Clerk I	13	4.0	172,672
0637	Investigator Aide	12	2.0	74,043
0228	Cashier III	12	1.0	32,336
0046	Administrative Assistant I	12	22.0	845,044
0935	Stenographer IV	11	1.0	30,194
0907	Clerk V	11	27.0	986,610
4210	Data Entry Operator II, Senior (Courts)	10	1.0	28,145
4220	Clerk IV, Senior (Courts)	10	8.0	272,391

^{*} Pending Renewal

779 CLERK OF THE CIRCUIT COURT CHILD SUPPORT ENFORCEMENT

FUNDING PERIOD: 7/07-6/08

PERSONAL SERVICES - SUMMARY OF POSITIONS

		RECOMMI	ENDED
JOB CODE AND TITLE	GRADE	FTE POSITIONS	SALARIES
0906 Clerk IV	09	2.0	52,550
		133.0	\$5,974,918
TURNOVER ADJUSTMENT			-1,227,000
OPERATING FUNDS TOTAL		133.0	\$7,201,918

DISTRIBUTION BY APPROPRIATION CLASSIFICATION

ACCOUNT NU	ACCOUNT NUMBER AND TITLE	
109 / 501030	Turnover Adjustment	(1,227,000)
110 / 501010	Sal & Wgs Of Reg Employees	5,975,000
120 / 501210	Overtime Compensation	5,000
170 / 501510	Mandatory Medicare Cost	68,600
172 / 501540	Worker's Compensation	77,100
174 / 501570	Pension	436,600
175 / 501590	Group Life Insurance	21,900
176 / 501610	Group Health Insurance	1,288,800
177 / 501640	Group Dental Insurance	41,500
178 / 501660	Unemployment Compensation	77,100
179 / 501690	Vision Care	14,600
185 / 501810	Prof & Tech Membership Fees	600
186 / 501860	Training Programs for Staff Persnl	600
190 / 501970	Transpt & Other Travel ExpEmpls	500
220 / 520150	Communication Services	25,000
225 / 520260	Postage	1,000
240 / 520490	Printing And Publishing	500
260 / 520830	Professional & Mgrl Services	9,700
350 / 530600	Office Supplies	5,000
353 / 530640	Bks, Periodcls, Publcts & Data Svcs	100
388 / 531650	Computer Operation Supplies	500
410 / 540050	Utilities-Electricity	30,000
440 / 540130	Maint & Repair of Office Equip	5,000
530 / 560510	Office Furnishings and Equip	800
570 / 560440	Telecommunications Equip	800
630 / 550010	Office Equipment Rental	2,000
660 / 550130	Facilities Rental	745,800
883 / 580260	Cook County Administration	620,000
OPERATING I	FUNDS	\$8,227,100

CLERK OF THE CIRCUIT COURT - OFFICE OF THE CLERK GRANT FUNDS

832 CLERK OF THE CIRCUIT COURT DECLARATION OF INTENTION

FUNDING PERIOD: 7/05-12/07

PERSONAL SERVICES - SUMMARY BY GRADE

RECOMMENDED

GRADE	FTE POSITIONS	SALARIES
14	2.0	70,990
	2.0	\$70,990
TURNOVER ADJUSTMENT		
OPERATING FUNDS TOTAL	2.0	\$70,990

PERSONAL SERVICES - SUMMARY OF POSITIONS

RECOMMENDED

JOB CC	DDE AND TITLE	GRADE	FTE POSITIONS	SALARIES
0047	Administrative Assistant II	14	2.0	70,990
			2.0	\$70,990
TURNO	VER ADJUSTMENT			
OPERA	TING FUNDS TOTAL		2.0	\$70,990

DISTRIBUTION BY APPROPRIATION CLASSIFICATION

ACCOUNT NU	JMBER AND TITLE	RECOMMENDED
110 / 501010	Sal & Wgs Of Reg Employees	71,000
170 / 501510	Mandatory Medicare Cost	1,100
172 / 501540	Worker's Compensation	1,100
174 / 501570	Pension	6,100
175 / 501590	Group Life Insurance	300
176 / 501610	Group Health Insurance	17,900
177 / 501640	Group Dental Insurance	700
178 / 501660	Unemployment Compensation	1,100
179 / 501690	Vision Care	300
260 / 520830	Professional & Mgrl Services	4,900
388 / 531650	Computer Operation Supplies	5,800
449 / 540310	Op., Maint. and Repair of Inst. Equip.	4,900
883 / 580260	Cook County Administration	12,700
OPERATING I	OPERATING FUNDS	

^{*} Pending Renewal



DISTRIBUTION BY APPROPRIATION CLASSIFICATION

Department 343 Clerk of the Circuit Court/County-Wide Operations Bureau

ACCOUNT NUMBER AND TITLE	2007 EXPENDITURES	07 ADJUSTED APPROPRIATION	APPROVED & ADOPTED	DIFFERENCE
PERSONAL SERVICES				
110 / 501010 Salaries and Wages of Regular Employees	10,060,334.04	10,060,334		(10,060,334)
120 / 501210 Overtime Compensation	16,349.08	88,472		(88,472)
190 / 501970 Transportation and Other Travel Expenses for Employees	177.55	490		(490)
PERSONAL SERVICES TOTAL	\$10,076,860.67	\$10,149,296		(10,149,296)
CONTRACTUAL SERVICES				
240 / 520490 Printing and Publishing	11,468.14	16,660		(16,660)
245 / 520610 Advertising For Specific Purposes	74,561.00	85,960		(85,960)
CONTRACTUAL SERVICES TOTAL	\$86,029.14	\$102,620	_	(102,620)
SUPPLIES AND MATERIALS				
350 / 530600 Office Supplies	59,674.38	78,400		(78,400)
SUPPLIES AND MATERIALS TOTAL	\$59,674.38	\$78,400		(78,400)
OPERATION AND MAINTENANCE				
440 / 540130 Maintenance and Repair of Office Equipment	345.00	392		(392)
OPERATION AND MAINTENANCE TOTAL	\$345.00	\$392		(392)
OPERATING FUNDS TOTAL	\$10,222,909.19	\$10,330,708		(10,330,708)
New/Replacement Capital Equipment Request - 71700343*				
530 / 560510 Office Furnishings and Equipment	133,813.83	155,851		(155,851)
570 / 560440 Telecommunications Equipment	9,240.00	51,300		(51,300)
579 / 560450 Computer Equipment	58,468.20	283,910		(283,910)
NEW/REPLACEMENT CAPITAL EQUIPMENT REQUEST TOTAL	\$201,522.03	\$491,061		(491,061)

^{*} FY2007 Adjusted Appropriation and Expenditures for all capital equipment accounts represent the year-end balance and accummulated charges, respectively from current and previous fiscal years.

Department 343 Clerk of the Circuit Court/County-Wide Operations Bureau

			2007 APPROPRIATION			PROVED DOPTED
JOB C	ODE AND TITLE	GRADE	FTE POS.	SALARIES	FTE POS.	SALARIES
01 CC	OUNTY WIDE OPERATIONS BUREAU					
01	COUNTY-WIDE OPERATIONS BUREAU ADMINISTRATION - 3430735					
0010	Associate Clerk of The Circuit Court	24	1.0	\$99,393		
1108	Programmer IV	22	1.0	\$74,865		
1104	Computer Operator IV	18	1.0	\$58,641		
0608	Court Clerk/Trainer	15	3.0	\$148,873		
			6.0	\$381,772		
02 CF	IANCERY DIVISION					
01	CHANCERY ADMINISTRATION - 3430736					
0529	Chief Deputy Clerk of The Circuit Court	23	1.0	\$87,982		
0047	Administrative Assistant II	14	1.0	\$42,698		
0906	Clerk IV	09	1.0	\$26,002		
0954	Data Entry Operator II	09	1.0	\$26,002		
			4.0	\$182,684		
	COURT SUPPORT SERVICES - 3430737			403		
0047	Administrative Assistant II	14	1.0	\$37,379		
0142	Accountant II	13	1.0	\$42,636		
0551	Court Clerk I	13	1.0	\$39,844		
0046	Administrative Assistant I	12	1.0	\$40,902		
0228	Cashier III	12	1.0	\$36,839		
1101 0955	Computer Operator I	12 11	1.0	\$39,695 \$36,706		
0933	Data Entry Operator III Cashier II	10	1.0 2.0	\$61,910		
4220	Clerk IV, Senior (Courts)	10	5.0	\$158,561		
0906	Clerk IV	09	2.0	\$49,093		
0700	GUNTY	07	16.0	\$543,565		
03	COURTROOM OPERATIONS - 3430738		10.0	\$ 043,000		
0048	Administrative Assistant III	16		\$1,558		
0553	Court Clerk III	16	1.0	\$52,095		
0552	Court Clerk II	14	3.0	\$141,525		
0551	Court Clerk I	13	16.0	\$678,980		
0046	Administrative Assistant I	12	2.3	\$90,396		
0955	Data Entry Operator III	11	2.0	\$70,237		
4215	Warehouse Records Clerk I, Senior	10	1.0	\$33,050		
4220	Clerk IV, Senior (Courts)	10	4.0	\$127,974		
0226	Cashier I	09	1.0	\$29,028		
			30.3	\$1,224,843	, .	
03 PR	OBATE DIVISION					
01	PROBATE ADMINISTRATION - 3430743					
0529	Chief Deputy Clerk of The Circuit Court	23	1.0	\$82,120		
0618	Legal Systems Analyst	22	1.0	\$72,562		
0047	Administrative Assistant II	14	2.0	\$73,666		
0906	Clerk IV	09	4.0	\$102,371		
			8.0	\$330,719		
	COURT SUPPORT SERVICES - 3430744			<u> </u>		
0142	Accountant II	13	1.0	\$41,831		
0551	Court Clerk I	13	1.0	\$42,231		
0046	Administrative Assistant I	12	4.0	\$152,040		
0228	Cashier III	12	1.0	\$38,547		
1101	Computer Operator I	12	3.0	\$109,908		

Department 343 Clerk of the Circuit Court/County-Wide Operations Bureau

			2007 APPROPRIATION		APPROVED & ADOPTED	
JOB (CODE AND TITLE	GRADE	FTE POS.	SALARIES		SALARIES
0907	Clerk V	11	2.0	\$67,361		
0227	Cashier II	10	1.0	\$31,937		
4210	Data Entry Operator II, Senior (Courts)	10	1.0	\$33,430		
4220	Clerk IV, Senior (Courts)	10	7.0	\$218,396		
0906	Clerk IV	09	2.0	\$50,256		
02	COURTROOM OPERATIONS 2420745		23.0	\$785,937		
0048	COURTROOM OPERATIONS - 3430745 Administrative Assistant III	16	1.0	\$47,890		
0553	Court Clark III	16	1.0	\$52,095		
0552	Court Clark I	14	2.0	\$92,517		
0551	Court Clerk I	13	10.0	\$408,474		
0046	Administrative Assistant I	12	2.0	\$78,810		
4220	Clerk IV, Senior (Courts)	10	1.0 17.0	\$33,430 \$713,216		
04 C0	DUNTY DIVISION		17.0	\$713,210		
01	COUNTY ADMINISTRATION - 3430739					
0529	Chief Deputy Clerk of The Circuit Court	23	1.0	\$86,205		
0906	Clerk IV	09	3.0	\$75,091		
			4.0	\$161,296		
	COURT SUPPORT SERVICES - 3430740					
0048	Administrative Assistant III	16	1.0	\$45,895		
0046	Administrative Assistant I	12	3.0	\$117,912		
0228	Cashier III	12	1.0	\$37,322		
1101	Computer Operator I	12	1.0	\$36,839		
0907	Clerk V	11	1.0	\$28,978		
4220	Clerk IV, Senior (Courts)	10	2.0	\$66,860		
03	MENTAL HEALTH - 3430741		9.0	\$333,806		
0555	Court Clerk V	18	1.0	\$53,884		
0552	Court Clerk II	14	1.0	\$43,065		
4220	Clerk IV, Senior (Courts)	10	0.1	\$6,559		
			2.1	\$103,508		
04	COURTROOM OPERATIONS - 3430742					
0553	Court Clerk III	16	1.0	\$45,722		
0552	Court Clerk II	14	1.8	\$76,789		
0551	Court Clerk I	13	10.0	\$411,941		
			12.8	\$534,452		
	AW DIVISION					
	LAW ADMINISTRATION - 3430697	60	4.0	#00.750		
0529	Chief Deputy Clerk of The Circuit Court	23	1.0	\$83,658		
0618	Legal Systems Analyst	22	1.0	\$68,161		
0047	Administrative Assistant II	14	1.0	\$42,698		
0906	Clerk IV	09	4.0	\$106,895		
02	COURT SUPPORT SERVICES - 3430698		7.0	\$301,412		
0051	Administrative Assistant V	20	1.0	\$63,508		
0555	Court Clerk V	18	1.0	\$56,542		
0048	Administrative Assistant III	16	1.0	\$50,082		
0174	Bookkeeper IV	14	0.8	\$29,648		

Department 343 Clerk of the Circuit Court/County-Wide Operations Bureau

				2007 OPRIATION		ROVED OOPTED
JOB (CODE AND TITLE	GRADE	FTE POS.	SALARIES	FTE POS.	SALARIES
0142	Accountant II	13	1.0	\$42,636		
0936	Stenographer V	13	1.0	\$43,926		
0551	Court Clerk I	13	2.0	\$82,810		
0046	Administrative Assistant I	12	5.0	\$195,612		
0228	Cashier III	12	1.0	\$36,839		
0907	Clerk V	11	7.0	\$246,145		
0955	Data Entry Operator III	11	1.0	\$35,987		
0227	Cashier II	10	3.0	\$95,140		
4220	Clerk IV, Senior (Courts)	10	13.0	\$415,386		
0906	Clerk IV	09	8.0	\$205,751		
			45.8	\$1,600,012		
03	COURTROOM OPERATIONS - 3430699					
0051	Administrative Assistant V	20	1.0	\$57,762		
0554	Court Clerk IV	17	1.0	\$53,971		
0552	Court Clerk II	14	7.0	\$329,874		
0551	Court Clerk I	13	53.1	\$2,233,743		
0046	Administrative Assistant I	12	4.0	\$158,780		
0907	Clerk V	11	2.0	\$69,283		
4220	Clerk IV, Senior (Courts)	10	1.0	\$35,446		
0906	Clerk IV	09	1.0	\$29,763		
			70.1	\$2,968,622		
TOTA	L BUDGETED SALARIES AND POSITIONS		255.1	\$10,165,844		
TURN	OVER ADJUSTMENT					
OPER	ATING FUNDS TOTAL		255.1	\$10,165,844		

PERSONAL SERVICES - SUMMARY OF POSITIONS BY GRADE

Department 343 Clerk of the Circuit Court/County-Wide Operations Bureau

		2007 Appropriation		
GRADE	FTE POS.	SALARIES	FTE POS.	OOPTED SALARIES
24	1.0	\$99,393		
23	4.0	\$339,965		
22	3.0	\$215,588		
20	2.0	\$121,270		
18	3.0	\$169,067		
17	1.0	\$53,971		
16	6.0	\$295,337		
15	3.0	\$148,873		
14	20.6	\$909,859		
13	97.1	\$4,069,052		
12	30.3	\$1,170,441		
11	16.0	\$554,697		
10	41.1	\$1,318,079		
09	27.0	\$700,252		
TOTAL BUDGETED SALARIES AND POSITIONS	255.1	\$10,165,844		
TURNOVER ADJUSTMENT				
OPERATING FUNDS TOTAL	255.1	\$10,165,844		_



ACCOUNT NUMBER AND TITLE	2007 EXPENDITURES	07 ADJUSTED APPROPRIATION	APPROVED & ADOPTED	DIFFERENCE
PERSONAL SERVICES				
110 / 501010 Salaries and Wages of Regular Employees	7,619,842.49	7,619,842		(7,619,842)
120 / 501210 Overtime Compensation	10,820.71	29,650		(29,650)
190 / 501970 Transportation and Other Travel Expenses for Employees	1,625.27	1,980		(1,980)
PERSONAL SERVICES TOTAL	\$7,632,288.47	\$7,651,472	_	(7,651,472)
CONTRACTUAL SERVICES				
240 / 520490 Printing and Publishing	7,092.00	7,350		(7,350)
245 / 520610 Advertising For Specific Purposes	347,823.45	367,500		(367,500)
268 / 521030 Court Reporting, Stenographic, Transcribing, or Interpreter Services	40,000.10	66,460		(66,460)
CONTRACTUAL SERVICES TOTAL	\$394,915.55	\$441,310		(441,310)
SUPPLIES AND MATERIALS				
350 / 530600 Office Supplies	6,868.73	14,700		(14,700)
SUPPLIES AND MATERIALS TOTAL	\$6,868.73	\$14,700	_	(14,700)
OPERATION AND MAINTENANCE				
440 / 540130 Maintenance and Repair of Office Equipment	1,403.25	1,470		(1,470)
OPERATION AND MAINTENANCE TOTAL	\$1,403.25	\$1,470	_	(1,470)
OPERATING FUNDS TOTAL	\$8,035,476.00	\$8,108,952		(8,108,952)
New/Replacement Capital Equipment Request - 71700344*				
530 / 560510 Office Furnishings and Equipment	110,402.12	194,217		(194,217)
579 / 560450 Computer Equipment	19,055.41	57,355		(57,355)
590 / 567020 Equipment or Improvements Not Otherwise Classified	483.00	483		(483)
NEW/REPLACEMENT CAPITAL EQUIPMENT REQUEST TOTAL	\$129,940.53	\$252,055		(252,055)

^{*} FY2007 Adjusted Appropriation and Expenditures for all capital equipment accounts represent the year-end balance and accummulated charges, respectively from current and previous fiscal years.

			2007 APPROPRIATION		APPROVED & ADOPTED	
JOB (CODE AND TITLE	GRADE	FTE POS.	SALARIES	FTE POS.	SALARIES
01 FA	MILY LAW BUREAU					
01	FAMILY LAW ADMINISTRATION - 3440720					
0010	Associate Clerk of The Circuit Court	24	1.0	\$100,027		
0529	Chief Deputy Clerk of The Circuit Court	23	1.0	\$91,024		
1108	Programmer IV	22	0.6	\$42,601		
1113	Systems Analyst IV	21	1.0	\$76,729		
0051	Administrative Assistant V	20	1.0	\$55,415		
0050	Administrative Assistant IV	18	0.1	\$11,203		
0048	Administrative Assistant III	16	2.0	\$97,124		
0608	Court Clerk/Trainer	15	2.0	\$99,964		
0047	Administrative Assistant II	14	1.0	\$40,570		
			9.7	\$614,657		
02 DC	DMESTIC RELATIONS DIVISION					
01	DOMESTIC RELATIONS ADMINISTRATION - 3440723					
0529	Chief Deputy Clerk of The Circuit Court	23	1.0	\$87,480		
0618	Legal Systems Analyst	22	1.0	\$76,175		
0517	Legal Secretary	15	1.0	\$48,708		
4210	Data Entry Operator II, Senior (Courts)	10	1.0	\$30,470		
4220	Clerk IV, Senior (Courts)	10	1.0	\$29,570		
0906	Clerk IV	09	1.0	\$26,002		
0954	Data Entry Operator II	09	3.1	\$81,138		
			9.1	\$379,543		
	COURT SUPPORT SERVICES - 3440724	17	1.0	#F0.007		
0554	Court Clerk IV	17	1.0	\$53,986		
0048	Administrative Assistant III	16	2.0	\$93,090		
0047	Administrative Assistant II	14	1.0	\$44,010		
0142	Accountant II	13	2.0	\$86,157		
4200	Computer Operator I Senior (Courts)	13	1.0	\$42,231		
0551	Court Clerk I	13	1.0	\$42,332		
0046	Administrative Assistant I	12	2.0	\$78,608		
0907 0955	Clerk V	11 11	4.0 1.0	\$147,013 \$35,987		
0933	Data Entry Operator III Cashier II	10	2.1	\$65,456		
4210	Data Entry Operator II, Senior (Courts)	10	2.0	\$57,795		
4220	Clerk IV, Senior (Courts)	10	3.1	\$99,143		
		-	22.2	\$845,808		
03	COURTROOM OPERATIONS - 3440725		22.2	\$0.10,000		
0050	Administrative Assistant IV	18	1.0	\$52,310		
0608	Court Clerk/Trainer	15	2.0	\$94,885		
0552	Court Clerk II	14	3.0	\$141,525		
0551	Court Clerk I	13	34.0	\$1,426,258		
1101	Computer Operator I	12	1.0	\$37,195		
			41.0	\$1,752,173		
04	TEAM REVIEW AND DATA ENTRY - 3440726					
1118	Data Processing Coordinator	16	1.0	\$50,958		
4200	Computer Operator I Senior (Courts)	13	1.0	\$42,636		
0551	Court Clerk I	13	1.0	\$35,987		
1101	Computer Operator I	12	1.0	\$39,257		
4210	Data Entry Operator II, Senior (Courts)	10	1.0	\$30,776		
4220	Clerk IV, Senior (Courts)	10	3.1	\$105,026		

			2007 APPROPRIATION		APPROVED & ADOPTED	
JOB (CODE AND TITLE	GRADE	FTE POS.	SALARIES	FTE POS.	SALARIES
0906	Clerk IV	09	3.0	\$81,482		
0954	Data Entry Operator II	09	2.0	\$55,432		
			13.1	\$441,554		
04 CH	HILD PROTECTION DIVISION			ψ,σσ.		
	CHILD PROTECTION ADMINISTRATION - 3440728					
0529	Chief Deputy Clerk of The Circuit Court	23	1.0	\$82,120		
0047	Administrative Assistant II	14	1.0	\$43,577		
0906	Clerk IV	09	2.0	\$55,915		
			4.0	\$181,612		
02	COURT SUPPORT SERVICES - 3440729			¥.0.70.12		
0554	Court Clerk IV	17	1.0	\$56,132		
0048	Administrative Assistant III	16	1.0	\$52,095		
0046	Administrative Assistant I	12	3.0	\$117,912		
4220	Clerk IV, Senior (Courts)	10	5.0	\$159,659		
0906	Clerk IV	09	1.0	\$24,895		
0954	Data Entry Operator II	09	1.0	\$26,002		
			12.0	\$436,695		
U3	COURTROOM OPERATIONS - 3440730		12.0	\$430,07 3		
0047	Administrative Assistant II	14	1.0	\$37,080		
0552	Court Clerk II	14	7.0	\$323,128		
0551	Court Clerk I	13	11.0	\$451,873		
0046	Administrative Assistant I	12	1.0	\$32,764		
0040	Administrative Assistant I	12				
0.4	TEAM DEVIEW AND DATA ENTRY 0440705		20.0	\$844,845		
	TEAM REVIEW AND DATA ENTRY - 3440735	47	1.0	AEO 074		
0554	Court Clerk IV	17	1.0	\$53,971		
0907	Clerk V	11	3.0	\$108,504		
0955 0906	Data Entry Operator III Clerk IV	11 09	2.0 1.0	\$68,500		
0900	CIERTY	09		\$27,615		
			7.0	\$258,590		
	IVENILE JUSTICE DIVISION					
	JUVENILE JUSTICE ADMINISTRATION - 3440731	22	1.0	#00.050		
0529	Chief Deputy Clerk of The Circuit Court	23	1.0	\$88,352		
0051	Administrative Assistant V	20	1.0	\$69,159		
0553	Court Clerk III	16	1.0	\$51,202		
0047	Administrative Assistant II	14 09	1.0	\$44,010 \$24,207		
0954	Data Entry Operator II	09	1.0	\$26,387		
			5.0	\$279,110		
	COURT SUPPORT SERVICES - 3440732					
0553	Court Clerk III	16	1.0	\$40,763		
0046	Administrative Assistant I	12	1.0	\$39,695		
0907	Clerk V	11	3.0	\$108,680		
0955	Data Entry Operator III	11	1.0	\$36,706		
4210	Data Entry Operator II, Senior (Courts)	10	2.0	\$60,567		
4220	Clerk IV, Senior (Courts)	10	3.0	\$91,297		
0906	Clerk IV	09		\$27,514		
			12.0	\$405,222		
	COURTROOM OPERATIONS - 3440733			<u> </u>		
0555	Court Clerk V	18	1.0	\$47,108		
0552	Court Clerk II	14	7.0	\$315,988		

			2007 PRIATION	APPROVED & ADOPTED	
JOB CODE AND TITLE	GRADE	FTE POS.	SALARIES	FTE POS.	SALARIES
0551 Court Clerk I	13	8.0	\$334,125		
		16.0	\$697,221	·	
04 TEAM REVIEW AND DATA ENTRY - 3440736					
0553 Court Clerk III	16	1.0	\$45,895		
0046 Administrative Assistant I	12	1.0	\$40,867		
0906 Clerk IV	09	1.0	\$25,123		
0954 Data Entry Operator II	09	2.0	\$51,784		
		5.0	\$163,669		
06 CHILD SUPPORT PROGRAM					
01 CHILD SUPPORT COURT SERVICES - 3440734					
0551 Court Clerk I	13	4.1	\$179,630		
4220 Clerk IV, Senior (Courts)	10	3.3	\$114,708		
0906 Clerk IV	09	3.7	\$107,073		
		11.1	\$401,411		
TOTAL BUDGETED SALARIES AND POSITIONS		187.2	\$7,702,110		
TURNOVER ADJUSTMENT					
OPERATING FUNDS TOTAL		187.2	\$7,702,110	- <u></u> -	

PERSONAL SERVICES - SUMMARY OF POSITIONS BY GRADE

	APPRO	APPROVED & ADOPTED		
GRADE	FTE POS.	SALARIES	FTE POS.	SALARIES
24	1.0	\$100,027		
23	4.0	\$348,976		
22	1.6	\$118,776		
21	1.0	\$76,729		
20	2.0	\$124,574		
18	2.1	\$110,621		
17	3.0	\$164,089		
16	9.0	\$431,127		
15	5.0	\$243,557		
14	22.0	\$989,888		
13	63.1	\$2,641,229		
12	10.0	\$386,298		
11	14.0	\$505,390		
10	26.6	\$844,467		
09	22.8	\$616,362		
TOTAL BUDGETED SALARIES AND POSITIONS	187.2	\$7,702,110		
TURNOVER ADJUSTMENT				
OPERATING FUNDS TOTAL	187.2	\$7,702,110		



ACCOUNT NUMBER AND TITLE	2007 EXPENDITURES	07 ADJUSTED APPROPRIATION	APPROVED & ADOPTED	DIFFERENCE
PERSONAL SERVICES				
110 / 501010 Salaries and Wages of Regular Employees	12,162,275.77	12,162,276		(12,162,276)
120 / 501210 Overtime Compensation	369,764.98	369,765		(369,765)
190 / 501970 Transportation and Other Travel Expenses for Employees	1,024.98	2,960		(2,960)
PERSONAL SERVICES TOTAL	\$12,533,065.73	\$12,535,001		(12,535,001)
CONTRACTUAL SERVICES				
240 / 520490 Printing and Publishing	178,279.00	181,300		(181,300)
245 / 520610 Advertising For Specific Purposes	29,814.00	39,700		(39,700)
CONTRACTUAL SERVICES TOTAL	\$208,093.00	\$221,000		(221,000)
SUPPLIES AND MATERIALS				
350 / 530600 Office Supplies	51,279.29	56,840		(56,840)
SUPPLIES AND MATERIALS TOTAL	\$51,279.29	\$56,840		(56,840)
OPERATION AND MAINTENANCE				
440 / 540130 Maintenance and Repair of Office Equipment	1,255.00	2,980		(2,980)
OPERATION AND MAINTENANCE TOTAL	\$1,255.00	\$2,980		(2,980)
OPERATING FUNDS TOTAL	\$12,793,693.02	\$12,815,821	_	(12,815,821)
New/Replacement Capital Equipment Request - 71700348*				
530 / 560510 Office Furnishings and Equipment	78,144.48	91,475		(91,475)
570 / 560440 Telecommunications Equipment	25,629.00	56,250		(56,250)
579 / 560450 Computer Equipment	2,015.00	2,015		(2,015)
590 / 567020 Equipment or Improvements Not Otherwise Classified	966.00	966		(966)
NEW/REPLACEMENT CAPITAL EQUIPMENT REQUEST TOTAL	\$106,754.48	\$150,706		(150,706)

^{*} FY2007 Adjusted Appropriation and Expenditures for all capital equipment accounts represent the year-end balance and accummulated charges, respectively from current and previous fiscal years.

			2007 APPROPRIATION		APPROVED & ADOPTED	
JOB C	ODE AND TITLE	GRADE	FTE POS.	SALARIES	FTE POS.	SALARIES
01 AD	MINISTRATION					
01	CRIMINAL BUREAU ADMINISTRATION - 3480703					
0010	Associate Clerk of The Circuit Court	24	1.0	\$100,027		
0579	Criminal Records & Filing Supervisor III	22	1.0	\$84,154		
0618	Legal Systems Analyst	22	1.0	\$81,274		
1108	Programmer IV	22	0.7	\$47,177		
0048	Administrative Assistant III	16	2.0	\$100,648		
0553	Court Clerk III	16	1.0	\$46,897		
0608	Court Clerk/Trainer	15	5.0	\$247,852		
0047	Administrative Assistant II	14	1.0	\$44,010		
			12.7	\$752,039		
02 CR	RIMINAL DIVISION					
01	CRIMINAL DIVISION ADMINISTRATION - 3480705					
0529	Chief Deputy Clerk of The Circuit Court	23	1.0	\$81,425		
0548	Deputy Clerk of The Circuit Court	20	1.0	\$62,094		
1102	Computer Operator II	14	1.0	\$43,577		
0551	Court Clerk I	13	1.0	\$41,926		
4220	Clerk IV, Senior (Courts)	10	1.0	\$30,382		
0954	Data Entry Operator II	09	2.6	\$69,533		
			7.6	\$328,937		
	COURT SUPPORT SERVICES - 3480706					
0555	Court Clerk V	18	1.0	\$60,049		
0048	Administrative Assistant III	16	1.0	\$50,566		
0047	Administrative Assistant II	14	1.0	\$45,339		
0142	Accountant II	13	1.0	\$42,231		
0046	Administrative Assistant I	12	9.0	\$356,545		
0907	Clerk V	11	2.9	\$107,295		
0227	Cashier II	10	3.0	\$98,797		
4210	Data Entry Operator II, Senior (Courts)	10	1.0	\$26,639		
4220	Clerk IV, Senior (Courts) Cashier I	10 09	12.2	\$410,458 \$29,028		
0226 0906	Clerk IV	09	1.0 4.5	\$29,026 \$126,556		
0954	Data Entry Operator II	09	2.0	\$53,156		
0734	Data Entry Operator ii	U7				
03	FELONY CASE SERVICES - 3480707		39.6	\$1,406,659		
0050	Administrative Assistant IV	18	1.0	\$57,703		
0555	Court Clerk V	18	2.0	\$108,631		
0554	Court Clerk IV	17	1.0	\$54,186		
0552	Court Clerk II	14	4.1	\$195,068		
4200	Computer Operator I Senior (Courts)	13	1.0	\$42,636		
0551	Court Clerk I	13	58.0	\$2,393,880		
0046	Administrative Assistant I	12	3.0	\$112,590		
0955	Data Entry Operator III	11	1.0	\$36,331		
4220	Clerk IV, Senior (Courts)	10	3.1	\$94,844		
0906	Clerk IV	09	2.0	\$50,462		
			76.2	\$3,146,331		
04	NIGHT NARCOTICS COURT SERVICES - 3480711					
0577	Criminal Records & Filing Supervisor II	20	1.0	\$69,707		
0311						
0553	Court Clerk III	16	1.0	\$50,566		

			2007 APPROPRIATION		APPROVED & ADOPTED	
JOB (CODE AND TITLE	GRADE		SALARIES		SALARIES
0551	Court Clerk I	13	3.7	\$142,249		
4220	Clerk IV, Senior (Courts)	10	1.0	\$33,430		
0954	Data Entry Operator II	09	1.0	\$25,123		
			9.7	\$415,425		
03 CI	RIMINAL DEPARTMENT		7.7	ψ110,120		
	CRIMINAL DEPARTMENT ADMINISTRATION - 3480713					
0529	Chief Deputy Clerk of The Circuit Court	23	1.0	\$87,913		
0293	Administrative Analyst III	21	1.0	\$68,217		
0047	Administrative Assistant II	14	1.0	\$42,698		
0954	Data Entry Operator II	09	2.5	\$65,601		
			5.5	\$264,429		
02	COURT SUPPORT SERVICES - 3480714			¥== 1,1=1		
0142	Accountant II	13	1.0	\$42,636		
0551	Court Clerk I	13	1.0	\$42,231		
0046	Administrative Assistant I	12	5.0	\$197,720		
0228	Cashier III	12	1.0	\$38,547		
1101	Computer Operator I	12	1.0	\$33,889		
0907	Clerk V	11	1.0	\$28,978		
0955	Data Entry Operator III	11	1.0	\$32,727		
4220	Clerk IV, Senior (Courts)	10	7.2	\$249,219		
0906	Clerk IV	09	1.1	\$30,869		
			19.3	\$696,816		
03	FINANCIAL CONTROL/WARRANTS - 3480715			4070/010		
0577	Criminal Records & Filing Supervisor II	20	1.0	\$62,572		
0553	Court Clerk III	16	1.0	\$50,343		
0551	Court Clerk I	13	0.1	\$8,364		
1101	Computer Operator I	12	2.0	\$79,694		
0907	Clerk V	11	1.0	\$36,706		
0955	Data Entry Operator III	11	1.0	\$35,987		
4220	Clerk IV, Senior (Courts)	10	2.0	\$67,859		
0906	Clerk IV	09	3.0	\$78,167		
0954	Data Entry Operator II	09	1.0	\$25,210		
			12.1	\$444,902		
04	CHICAGO BRANCH COURTS - 3480716					
0051	Administrative Assistant V	20	1.0	\$57,869		
0554	Court Clerk IV	17	4.0	\$224,528		
0048	Administrative Assistant III	16	1.0	\$52,095		
0553	Court Clerk III	16	3.0	\$146,601		
0047	Administrative Assistant II	14	1.0	\$44,139		
0552	Court Clerk II	14	6.7	\$305,438		
4200	Computer Operator I Senior (Courts)	13	1.0	\$42,636		
0551	Court Clerk I	13	41.3	\$1,708,212		
0046	Administrative Assistant I	12	3.0	\$109,692		
1101	Computer Operator I	12	1.0	\$39,695		
0907	Clerk V	11	1.0	\$36,706		
4210	Data Entry Operator II, Senior (Courts)	10	1.0	\$34,065		
4220	Clerk IV, Senior (Courts)	10	5.0	\$157,221		
0906	Clerk IV	09	1.0	\$25,210		

			2007 Opriation		ROVED OOPTED
JOB CODE AND TITLE	GRADE	FTE POS.	SALARIES	FTE POS.	SALARIES
05 DOMESTIC VIOLENCE COURT - 3480719					
0576 Criminal Records & Filing Supervisor I	17	1.0	\$54,485		
0047 Administrative Assistant II	14	1.0	\$36,156		
0552 Court Clerk II	14	2.0	\$94,350		
0551 Court Clerk I	13	10.1	\$425,206		
0046 Administrative Assistant I	12	1.0	\$41,767		
4220 Clerk IV, Senior (Courts)	10	1.0	\$32,306		
		16.1	\$684,270		
06 CENTRAL BOND COURT - 3480720					
0047 Administrative Assistant II	14	1.0	\$43,577		
0551 Court Clerk I	13	3.1	\$137,744		
		4.1	\$181,321		
04 WARRANT PROCESS AND REVIEW					
01 ADMINISTRATION-WARRANT PROCESS AND REVIEW - 3480401					
0010 Associate Clerk of The Circuit Court	24	1.0	\$99,383		
0050 Administrative Assistant IV	18	1.0	\$60,049		
0936 Stenographer V	13	1.0	\$43,926		
0046 Administrative Assistant I	12	18.0	\$699,369		
		21.0	\$902,727		
TOTAL BUDGETED SALARIES AND POSITIONS		294.9	\$12,207,963		
TURNOVER ADJUSTMENT					
OPERATING FUNDS TOTAL		294.9	\$12,207,963		

PERSONAL SERVICES - SUMMARY OF POSITIONS BY GRADE

		2007 APPROPRIATION		
GRADE	FTE POS.	SALARIES	FTE POS.	OOPTED SALARIES
24	2.0	\$199,410		
23	2.0	\$169,338		
22	2.7	\$212,605		
21	1.0	\$68,217		
20	4.0	\$252,242		
18	5.0	\$286,432		
17	6.0	\$333,199		
16	10.0	\$497,716		
15	5.0	\$247,852		
14	21.8	\$988,702		
13	123.3	\$5,113,877		
12	44.0	\$1,709,508		
11	8.9	\$314,730		
10	37.5	\$1,235,220		
09	21.7	\$578,915		
TOTAL BUDGETED SALARIES AND POSITIONS	294.9	\$12,207,963		
TURNOVER ADJUSTMENT				
OPERATING FUNDS TOTAL	294.9	\$12,207,963		•



ACCOUNT NUMBER AND TITLE	2007 EXPENDITURES	07 ADJUSTED APPROPRIATION	APPROVED & ADOPTED	DIFFERENCE
PERSONAL SERVICES				
110 / 501010 Salaries and Wages of Regular Employees	16,036,010.25	16,036,010		(16,036,010)
120 / 501210 Overtime Compensation	50,971.38	130,493		(130,493)
190 / 501970 Transportation and Other Travel Expenses for Employees	1,539.65	1,735		(1,735)
PERSONAL SERVICES TOTAL	\$16,088,521.28	\$16,168,238		(16,168,238)
CONTRACTUAL SERVICES				
240 / 520490 Printing and Publishing	287,638.35	294,000		(294,000)
CONTRACTUAL SERVICES TOTAL	\$287,638.35	\$294,000	_	(294,000)
SUPPLIES AND MATERIALS				
350 / 530600 Office Supplies	91,747.54	93,100		(93,100)
SUPPLIES AND MATERIALS TOTAL	\$91,747.54	\$93,100	_	(93,100)
OPERATION AND MAINTENANCE				
440 / 540130 Maintenance and Repair of Office Equipment	813.25	2,882		(2,882)
OPERATION AND MAINTENANCE TOTAL	\$813.25	\$2,882		(2,882)
OPERATING FUNDS TOTAL	\$16,468,720.42	\$16,558,220		(16,558,220)
New/Replacement Capital Equipment Request - 71700360*				
530 / 560510 Office Furnishings and Equipment	157,480.83	214,350		(214,350)
570 / 560440 Telecommunications Equipment		3,000		(3,000)
579 / 560450 Computer Equipment	15,595.20	15,596		(15,596)
590 / 567020 Equipment or Improvements Not Otherwise Classified	1,932.00	1,932		(1,932)
NEW/REPLACEMENT CAPITAL EQUIPMENT REQUEST TOTAL	\$175,008.03	\$234,878		(234,878)

^{*} FY2007 Adjusted Appropriation and Expenditures for all capital equipment accounts represent the year-end balance and accumulated charges, respectively from current and previous fiscal years.

			2007 APPROPRIATION			PROVED DOPTED
JOB CO	DDE AND TITLE	GRADE	FTE POS.	SALARIES	FTE POS.	SALARIES
01 1ST	MUNICIPAL BUREAU					
01 1	ST MUNICIPAL BUREAU ADMINISTRATION - 3600688					
0010	Associate Clerk of The Circuit Court	24	1.0	\$100,027		
1108	Programmer IV	22	1.0	\$83,324		
0050	Administrative Assistant IV	18	1.0	\$60,049		
0608	Court Clerk/Trainer	15	6.0	\$296,922		
			9.0	\$540,322		
02 CIV	IL DIVISION					
01 (CIVIL DIVISION ADMINISTRATION - 3600689					
0529	Chief Deputy Clerk of The Circuit Court	23	1.0	\$74,925		
0618	Legal Systems Analyst	22	1.0	\$78,347		
0047	Administrative Assistant II	14	1.0	\$35,407		
0046	Administrative Assistant I	12	1.0	\$32,960		
4220	Clerk IV, Senior (Courts)	10	2.0	\$61,650		
0906	Clerk IV	09	5.1	\$133,908		
			11.1	\$417,197		
02 (COURT SUPPORT SERVICES - 3600690					
0050	Administrative Assistant IV	18	0.1	\$11,403		
0553	Court Clerk III	16	1.0	\$49,073		
0047	Administrative Assistant II	14	3.0	\$129,406		
0142	Accountant II	13	1.0	\$42,636		
0551	Court Clerk I	13	3.0	\$127,924		
0046	Administrative Assistant I	12	6.0	\$236,644		
0907	Clerk V	11	7.0	\$247,970		
0227	Cashier II	10	1.0	\$26,523		
4220	Clerk IV, Senior (Courts)	10	22.7	\$724,119		
0906	Clerk IV	09	6.2	\$162,054		
			51.0	\$1,757,752		
03 F	PROCESSING AND FEE COLLECTION - 3602030					
0050	Administrative Assistant IV	18	1.0	\$57,703		
0142	Accountant II	13	2.0	\$84,041		
0046	Administrative Assistant I	12	1.0	\$39,695		
0907	Clerk V	11	5.0	\$182,309		
0227	Cashier II	10	7.0	\$226,100		
4220	Clerk IV, Senior (Courts)	10	4.9	\$157,314		
0906	Clerk IV	09	3.0	\$83,907		
			23.9	\$831,069		
04 F	ORCIBLE/JOINT ACTION - 3602031					
0551	Court Clerk I	13	10.0	\$416,795		
0907	Clerk V	11	2.1	\$79,643		
4220	Clerk IV, Senior (Courts)	10	1.0	\$30,328		
			13.1	\$526,766		
05 H	HOUSING - 3602032					
0555	Court Clerk V	18	1.0	\$53,884		
0554	Court Clerk IV	17	1.0	\$45,963		
0552	Court Clerk II	14	1.0	\$45,794		
0142	Accountant II	13	1.0	\$42,636		
0551	Court Clerk I	13	7.0	\$298,910		
0046	Administrative Assistant I	12	1.0	\$39,695		
1101	Computer Operator I	12	1.0	\$39,695		

			2007 APPROPRIATION		APPROVED & ADOPTED	
JOB (CODE AND TITLE	GRADE		SALARIES		SALARIES
0907	Clerk V	11	1.0	\$36,706		
4210	Data Entry Operator II, Senior (Courts)	10	1.0	\$34,065		
4220	Clerk IV, Senior (Courts)	10	2.0	\$56,411		
0906	Clerk IV	09	1.0	\$27,514		
			18.0	\$721,273		
06	COURTROOM OPERATIONS - 3602033		10.0	Ψ/21,270		
0555	Court Clerk V	18	1.0	\$51,931		
0554	Court Clerk IV	17	1.0	\$56,132		
0552	Court Clerk II	14	4.0	\$184,336		
4200	Computer Operator I Senior (Courts)	13	1.0	\$42,231		
0551	Court Clerk I	13	32.0	\$1,353,948		
0046	Administrative Assistant I	12	1.0	\$40,902		
1101	Computer Operator I	12	1.0	\$39,304		
0907	Clerk V	11	3.1	\$116,427		
4220	Clerk IV, Senior (Courts)	10	6.0	\$181,779		
0906	Clerk IV	09	1.1	\$30,484		
			51.2	\$2,097,474		
07	SUPPLEMENTAL PROCEEDINGS - 3602035					
0554	Court Clerk IV	17	1.0	\$54,495		
0551	Court Clerk I	13	3.0	\$129,198		
0046	Administrative Assistant I	12	4.0	\$156,977		
0907	Clerk V	11	1.0	\$35,987		
4220	Clerk IV, Senior (Courts)	10	2.0	\$62,396		
0226	Cashier I	09	1.0	\$30,821		
0906	Clerk IV	09	1.1	\$30,380		
			13.1	\$500,254		
08	TEAM REVIEW AND DATA ENTRY - 3602036					
0050	Administrative Assistant IV	18	1.0	\$58,250		
0553	Court Clerk III	16	1.0	\$50,091		
0552	Court Clerk II	14	1.0	\$47,175		
4200	Computer Operator I Senior (Courts)	13	2.0	\$85,272		
0551	Court Clerk I	13	1.0	\$42,636		
0046	Administrative Assistant I	12	5.0	\$199,291		
1101	Computer Operator I	12	1.0	\$37,048		
0907	Clerk V	11	2.0	\$73,412		
0955	Data Entry Operator III	11	3.0	\$101,146		
			17.0	\$694,321		
03 SI	JPERVISORY AND CLERICAL					
01	TRAFFIC DIVISION ADMINISTRATION - 3600675					
0581	Director of Traffic Violations Bureau II	23	1.0	\$91,024		
0618	Legal Systems Analyst	22	2.0	\$169,490		
1108	Programmer IV	22	0.5	\$37,492		
0585	Traffic Violations Supervisor II	18	2.0	\$115,758		
0508	Court Coordinator II	17	1.0	\$53,077		
0553	Court Clerk III	16	1.0	\$49,615		
0608	Court Clerk/Trainer	15	4.0	\$201,136		
0046	Administrative Assistant I	12	1.0	\$32,960		
4220	Clerk IV, Senior (Courts)	10	1.0	\$31,937		
0906	** * * * *					
0700	Clerk IV	09	4.0	\$103,858		

			2007 APPROPRIATION		APPROVED & ADOPTED	
JOB C	CODE AND TITLE	GRADE	FTE POS.	SALARIES	FTE POS.	SALARIES
02	COURT SUPPORT SERVICES - 3600677					
0048	Administrative Assistant III	16	1.0	\$47,456		
0047	Administrative Assistant II	14	2.0	\$89,796		
0046	Administrative Assistant I	12	4.0	\$148,199		
0907	Clerk V	11	1.1	\$41,672		
0227	Cashier II	10	1.0	\$33,430		
4220	Clerk IV, Senior (Courts)	10	9.1	\$290,880		
0906	Clerk IV	09	3.0	\$77,175		
			21.2	\$728,608		
03	COURT DIVERSION - 3600678					
0048	Administrative Assistant III	16	1.0	\$41,877		
0047	Administrative Assistant II	14	1.0	\$44,010		
0551	Court Clerk I	13	1.0	\$42,231		
0907	Clerk V	11	3.0	\$101,271		
4220	Clerk IV, Senior (Courts)	10	5.0	\$158,327		
0906	Clerk IV	09	5.1	\$131,393		
			16.1	\$519,109		
04	CASE INITIATION - 3600679					
0553	Court Clerk III	16	1.0	\$50,654		
4200	Computer Operator I Senior (Courts)	13	1.0	\$43,926		
0046	Administrative Assistant I	12	1.0	\$39,695		
1101	Computer Operator I	12	1.0	\$39,695		
4220	Clerk IV, Senior (Courts)	10	6.0	\$195,315		
0226	Cashier I	09	1.0	\$25,210		
0906	Clerk IV	09	5.0	\$134,977		
			16.0	\$529,472		
05	INACTIVE FILES - 3600680					
0907	Clerk V	11	3.0	\$110,118		
4220	Clerk IV, Senior (Courts)	10	3.0	\$98,797		
0906	Clerk IV	09	1.4	\$34,946		
			7.4	\$243,861		
06	WARRANTS - 3600681					
0584	Traffic Violations Supervisor I	16	1.0	\$50,566		
0046	Administrative Assistant I	12	2.0	\$78,676		
0907	Clerk V	11	2.0	\$69,224		
4220	Clerk IV, Senior (Courts)	10	4.0	\$132,531		
			9.0	\$330,997		
	CASHIERING - 3600682					
0145	Accountant V	19	1.0	\$64,723		
0584	Traffic Violations Supervisor I	16	2.0	\$92,045		
0142	Accountant II	13	4.9	\$201,556		
0046	Administrative Assistant I	12	1.0	\$39,695		
0228	Cashier III	12	1.0	\$39,695		
0907	Clerk V	11	4.0	\$146,183		
0227	Cashier II	10	6.0	\$188,655		
0906	Clerk IV	09	2.0	\$52,551		
			21.9	\$825,103		
	COURTROOM OPERATIONS - 3600683					
0585	Traffic Violations Supervisor II	18	1.0	\$57,703		
0554	Court Clerk IV	17	1.0	\$54,485		

			2007 Opriation		ROVED DOPTED
JOB CODE AND TITLE	GRADE	FTE POS.	SALARIES	FTE POS.	SALARIES
0584 Traffic Violations Supervisor I	16	1.0	\$41,104		
0552 Court Clerk II	14	7.0	\$328,844		
0551 Court Clerk I	13	34.2	\$1,439,121		
0046 Administrative Assistant I	12	10.0	\$395,357		
0228 Cashier III	12	1.0	\$37,719		
1101 Computer Operator I	12	1.0	\$39,695		
0907 Clerk V	11	9.0	\$324,580		
4220 Clerk IV, Senior (Courts)	10	19.4	\$646,905		
0906 Clerk IV	09	17.0	\$451,144		
		101.6	\$3,816,657		
TOTAL BUDGETED SALARIES AND POSITIONS		418.1	\$15,966,582		
TURNOVER ADJUSTMENT					
OPERATING FUNDS TOTAL		418.1	\$15,966,582		

PERSONAL SERVICES - SUMMARY OF POSITIONS BY GRADE

	2007 Appropriation			APPROVED & ADOPTED		
GRADE	FTE POS.	SALARIES	FTE POS.	SALARIES		
24	1.0	\$100,027				
23	2.0	\$165,949				
22	4.5	\$368,653				
19	1.0	\$64,723				
18	8.1	\$466,681				
17	5.0	\$264,152				
16	10.0	\$472,481				
15	10.0	\$498,058				
14	20.0	\$904,768				
13	104.1	\$4,393,061				
12	45.0	\$1,753,597				
11	46.3	\$1,666,648				
10	104.1	\$3,337,462				
09	57.0	\$1,510,322				
TOTAL BUDGETED SALARIES AND POSITIONS	418.1	\$15,966,582				
TURNOVER ADJUSTMENT						
OPERATING FUNDS TOTAL	418.1	\$15,966,582				

ACCOUNT NUMBER AND TITLE	2007 EXPENDITURES	07 ADJUSTED APPROPRIATION	APPROVED & ADOPTED	DIFFERENCE
PERSONAL SERVICES				
110 / 501010 Salaries and Wages of Regular Employees	16,091,072.71	16,091,073		(16,091,073)
120 / 501210 Overtime Compensation	144,977.52	144,978		(144,978)
190 / 501970 Transportation and Other Travel Expenses for Employees	1,746.24	2,940		(2,940)
PERSONAL SERVICES TOTAL	\$16,237,796.47	\$16,238,990	_	(16,238,990)
CONTRACTUAL SERVICES				
240 / 520490 Printing and Publishing	1,445.00	1,470		(1,470)
CONTRACTUAL SERVICES TOTAL	\$1,445.00	\$1,470		(1,470)
SUPPLIES AND MATERIALS				
350 / 530600 Office Supplies	21,698.28	29,400		(29,400)
SUPPLIES AND MATERIALS TOTAL	\$21,698.28	\$29,400		(29,400)
OPERATION AND MAINTENANCE				
440 / 540130 Maintenance and Repair of Office Equipment	1,473.90	5,980		(5,980)
OPERATION AND MAINTENANCE TOTAL	\$1,473.90	\$5,980		(5,980)
OPERATING FUNDS TOTAL	\$16,262,413.65	\$16,275,840	_	(16,275,840)
New/Replacement Capital Equipment Request - 71700372*				
530 / 560510 Office Furnishings and Equipment	512,186.96	605,129		(605,129)
549 / 560610 Vehicle Purchase	30,964.00	30,964		(30,964)
570 / 560440 Telecommunications Equipment	7,689.00	13,678		(13,678)
579 / 560450 Computer Equipment	4,030.00	4,030		(4,030)
590 / 567020 Equipment or Improvements Not Otherwise Classified	483.00	483		(483)
NEW/REPLACEMENT CAPITAL EQUIPMENT REQUEST TOTAL	\$555,352.96	\$654,284		(654,284)

^{*} FY2007 Adjusted Appropriation and Expenditures for all capital equipment accounts represent the year-end balance and accummulated charges, respectively from current and previous fiscal years.

				2007 APPROPRIATION		PROVED DOPTED
JOB (CODE AND TITLE	GRADE	FTE POS.	SALARIES	FTE POS.	SALARIES
01 SL	JBURBAN OPERATIONS BUREAU					
01	SUBURBAN OPERATIONS BUREAU ADMINISTRATION - 3720101					
0010	Associate Clerk of The Circuit Court	24	1.0	\$100,027		
0051	Administrative Assistant V	20	1.1	\$78,277		
			2.1	\$178,304		
02 DI	STRICT 2 - SKOKIE					
01	DISTRICT 2 ADMINISTRATION - 3720669					
0529	Chief Deputy Clerk of The Circuit Court	23	1.0	\$87,480		
0047	Administrative Assistant II	14	1.0	\$34,258		
4210	Data Entry Operator II, Senior (Courts)	10	0.6	\$15,914		
4220	Clerk IV, Senior (Courts)	10	1.0	\$26,829		
0954	Data Entry Operator II	09	0.5	\$18,065		
			4.1	\$182,546		
02	COURT SUPPORT SERVICES - 3720670					
0508	Court Coordinator II	17	1.0	\$53,862		
0551	Court Clerk I	13	1.8	\$69,828		
0046	Administrative Assistant I	12	2.0	\$77,130		
0907	Clerk V	11	1.0	\$28,978		
4210	Data Entry Operator II, Senior (Courts)	10	1.0	\$30,607		
4220	Clerk IV, Senior (Courts)	10	4.0	\$129,765		
0906	Clerk IV	09	2.0	\$54,101		
			12.8	\$444,271		
03	COURTROOM OPERATIONS - 3720671					
0555	Court Clerk V	18	1.0	\$58,106		
0585	Traffic Violations Supervisor II	18	1.0	\$58,250		
0553	Court Clerk III	16	1.0	\$47,976		
0552	Court Clerk II	14	5.8	\$260,415		
0142	Accountant II	13	3.0	\$128,069		
0551	Court Clerk I	13	14.0	\$549,843		
0046	Administrative Assistant I	12	8.0	\$309,859		
1101	Computer Operator I	12	2.0	\$78,999		
0907	Clerk V	11	8.0	\$280,168		
0955 0227	Data Entry Operator III Cashier II	11 10	2.0 4.0	\$66,510 \$126,436		
4220	Clerk IV, Senior (Courts)	10	7.8	\$120,430		
0226	Cashier I	09	1.0	\$241,300		
0906	Clerk IV	09	4.1	\$109,131		
0954	Data Entry Operator II	09	1.0	\$26,050		
0,01	Julia Zinij Operatorii	· ·				
וט טו	STRICT 3 - ROLLING MEADOWS		63.7	\$2,366,651		
	DISTRICT 3 - ROLLING MEADOWS DISTRICT 3 ADMINISTRATION - 3720301					
0529	Chief Deputy Clerk of The Circuit Court	23	1.0	\$80,370		
0047	Administrative Assistant II	14	1.7	\$68,603		
4210	Data Entry Operator II, Senior (Courts)	10	0.6	\$15,914		
0906	Clerk IV	09	2.0	\$53,004		
			5.3	\$217,891		
იշ	COURT SUPPORT SERVICES - 3720302		ე.ა	φ Δ I I , 07 I		
0552	Court Clerk II	14	0.1	\$8,808		
0046	Administrative Assistant I	12	4.0	\$146,564		
4210	Data Entry Operator II, Senior (Courts)	10	1.0	\$34,065		
1210	Sala E.m., Sportion II, Solitor (Source)	10	1.0	Ψ37,000		

			2007 Appropriation		APPROVED & ADOPTED	
JOB (CODE AND TITLE	GRADE	FTE POS.	SALARIES	FTE POS.	SALARIES
4220	Clerk IV, Senior (Courts)	10	2.0	\$65,700		
0906	Clerk IV	09	2.0	\$54,440		
			9.1	\$309,577		
03	COURTROOM OPERATIONS - 3720303					
0555	Court Clerk V	18	1.0	\$57,703		
0585	Traffic Violations Supervisor II	18	1.0	\$56,886		
0553	Court Clerk III	16	1.0	\$49,073		
0552	Court Clerk II	14	9.0	\$410,213		
0142	Accountant II	13	4.0	\$164,601		
4200	Computer Operator I Senior (Courts)	13	1.0	\$40,222		
0551	Court Clerk I	13	14.1	\$592,978		
0046	Administrative Assistant I	12	4.0	\$156,624		
0228	Cashier III	12	1.0	\$37,523		
1101	Computer Operator I	12	2.0	\$76,283		
0907	Clerk V	11	4.7	\$163,390		
0227	Cashier II	10	4.0	\$123,489		
4210	Data Entry Operator II, Senior (Courts)	10	1.0	\$34,394		
4220	Clerk IV, Senior (Courts)	10	11.2	\$373,636		
0226	Cashier I	09	1.0	\$25,339		
0906	Clerk IV	09	5.1	\$137,981		
			65.1	\$2,500,335		
04 DI	STRICT 4 - MAYWOOD					
01	DISTRICT 4 ADMINISTRATION - 3720401					
0529	Chief Deputy Clerk of The Circuit Court	23	1.0	\$75,758		
0047	Administrative Assistant II	14	2.0	\$81,516		
4220	Clerk IV, Senior (Courts)	10	1.0	\$31,001		
0906	Clerk IV	09		\$1		
0954	Data Entry Operator II	09	1.6	\$40,857		
			5.6	\$229,133		
02	COURT SUPPORT SERVICES - 3720402					
0508	Court Coordinator II	17	1.0	\$55,435		
0142	Accountant II	13	1.0	\$42,636		
4200	Computer Operator I Senior (Courts)	13	1.0	\$43,350		
0046	Administrative Assistant I	12	2.0	\$77,094		
0228	Cashier III	12	2.0	\$75,873		
0227	Cashier II	10	2.0	\$62,488		
4220	Clerk IV, Senior (Courts)	10	4.0	\$129,609		
0226	Cashier I	09	1.0	\$25,210		
			14.0	\$511,695		
03	COURTROOM OPERATIONS - 3720403			,		
0050	Administrative Assistant IV	18	1.0	\$53,884		
0585	Traffic Violations Supervisor II	18	1.0	\$57,070		
0554	Court Clerk IV	17	1.0	\$42,972		
0552	Court Clerk II	14	12.0	\$536,808		
4200	Computer Operator I Senior (Courts)	13	1.0	\$42,332		
0551	Court Clerk I	13	9.0	\$360,784		
0046	Administrative Assistant I	12	9.0	\$353,268		
0907	Clerk V	11	2.0	\$69,866		
0955	Data Entry Operator III	11	1.0	\$36,706		
4210	Data Entry Operator II, Senior (Courts)	10	2.0	\$66,860		
0	- 1.1. 1.1.1 Sporator in country	10	2.0	Ψ00,000		

			2007 Appropriation		APPROVED & ADOPTED	
JOB (CODE AND TITLE	GRADE		SALARIES		SALARIES
4220	Clerk IV, Senior (Courts)	10	9.0	\$298,081		
0226	Cashier I	09	1.0	\$25,090		
0906	Clerk IV	09	6.1	\$161,842		
0954	Data Entry Operator II	09	3.0	\$79,732		
			58.1	\$2,185,295		
	STRICT 5 - BRIDGEVIEW					
	DISTRICT 5 ADMINISTRATION - 3720501					
0529	Chief Deputy Clerk of The Circuit Court	23	1.0	\$87,480		
0047	Administrative Assistant II	14	0.7	\$25,337		
4220	Clerk IV, Senior (Courts)	10	1.0	\$34,065		
0906	Clerk IV	09	1.0	\$29,968		
	AGUIDT GUIDDODT OFFILIANTO ATTANTO		3.7	\$176,850		
	COURT SUPPORT SERVICES - 3720502			447.475		
0552	Court Clerk II	14	1.0	\$47,175		
0142	Accountant II	13	1.0	\$40,222		
0046	Administrative Assistant I	12	2.0	\$69,358		
0907	Clerk V	11	1.0	\$32,013		
0227	Cashier II	10	1.0	\$27,161		
4220 0906	Clerk IV, Senior (Courts) Clerk IV	10 09	1.0 0.6	\$33,430 \$14.055		
0900	CIEIKTV	09		\$14,855		
03	COURTROOM OPERATIONS - 3720503		7.6	\$264,214		
0050	Administrative Assistant IV	18	1.0	\$58,041		
0555	Court Clerk V	18	1.0	\$54,354		
0585	Traffic Violations Supervisor II	18	0.8	\$41,176		
0553	Court Clerk III	16	1.0	\$41,105		
0552	Court Clerk II	14	9.0	\$413,601		
4200	Computer Operator I Senior (Courts)	13	1.0	\$38,764		
0551	Court Clerk I	13	23.0	\$936,638		
0046	Administrative Assistant I	12	6.0	\$233,861		
0228	Cashier III	12	1.0	\$36,839		
0907	Clerk V	11	5.0	\$181,973		
0227	Cashier II	10	3.0	\$94,429		
4210	Data Entry Operator II, Senior (Courts)	10	4.0	\$121,805		
4220	Clerk IV, Senior (Courts)	10	11.0	\$314,746		
0906	Clerk IV	09	1.0	\$25,339		
0954	Data Entry Operator II	09		\$1		
			67.8	\$2,592,672		
	STRICT 6 - MARKHAM					
	DISTRICT 6 ADMINISTRATION - 3720601					
0529	Chief Deputy Clerk of The Circuit Court	23	1.0	\$76,731		
0047	Administrative Assistant II	14	1.0	\$43,810		
0046	Administrative Assistant I	12	1.0	\$38,850		
4220	Clerk IV, Senior (Courts)	10	3.0	\$94,433		
0906	Clerk IV	09	2.0	\$51,298		
00	COLIDT SUDDODT SEDVICES 2720/02		8.0	\$305,122		
0508	COURT SUPPORT SERVICES - 3720602 Court Coordinator II	17	1.0	¢E2 071		
0174		17 14	1.0 1.0	\$53,971 \$45,367		
0552	Bookkeeper IV Court Clerk II			\$45,367 \$92,353		
UUUZ	OURL OIGH II	14	2.0	\$72,333		

			2007 Opriation		PROVED DOPTED
JOB CODE AND TITLE	GRADE	FTE POS.	SALARIES	FTE POS.	SALARIES
0142 Accountant II	13	1.0	\$42,636		
0551 Court Clerk I	13	1.0	\$40,627		
0046 Administrative Assistant I	12	2.0	\$69,568		
0907 Clerk V	11	1.0	\$34,588		
4220 Clerk IV, Senior (Courts)	10	1.0	\$34,065		
0954 Data Entry Operator II	09	1.0	\$26,002		
		11.0	\$439,177		
03 COURTROOM OPERATIONS - 3720603					
0555 Court Clerk V	18	1.0	\$58,250		
0585 Traffic Violations Supervisor II	18	1.0	\$56,542		
0553 Court Clerk III	16	2.0	\$101,427		
0552 Court Clerk II	14	4.0	\$190,048		
0142 Accountant II	13	2.0	\$82,299		
4200 Computer Operator I Senior (Courts)	13	1.0	\$40,589		
0551 Court Clerk I	13	27.9	\$1,164,881		
0046 Administrative Assistant I	12	4.0	\$158,448		
0228 Cashier III	12	0.1	\$6,769		
1101 Computer Operator I	12	2.0	\$75,689		
0907 Clerk V	11	5.0	\$181,551		
0955 Data Entry Operator III	11	2.0	\$71,318		
0227 Cashier II	10	6.0	\$193,989		
4220 Clerk IV, Senior (Courts)	10	10.2	\$325,362		
0226 Cashier I	09	2.0	\$54,639		
0906 Clerk IV	09	7.6	\$199,172		
		77.8	\$2,960,973		
TOTAL BUDGETED SALARIES AND POSITIONS		415.8	\$15,864,706		
TURNOVER ADJUSTMENT					
OPERATING FUNDS TOTAL		415.8	\$15,864,706		

PERSONAL SERVICES - SUMMARY OF POSITIONS BY GRADE

		2007 PRIATION	APPROVED & ADOPTED		
GRADE	FTE POS.	SALARIES	FTE POS.	SALARIES	
24	1.0	\$100,027			
23	5.0	\$407,819			
20	1.1	\$78,277			
18	10.8	\$610,262			
17	4.0	\$206,240			
16	5.0	\$239,581			
14	50.3	\$2,258,312			
13	107.8	\$4,421,299			
12	54.1	\$2,078,599			
11	32.7	\$1,147,061			
10	97.4	\$3,079,773			
09	46.6	\$1,237,456			
TOTAL BUDGETED SALARIES AND POSITIONS	415.8	\$15,864,706			
TURNOVER ADJUSTMENT					
OPERATING FUNDS TOTAL	415.8	\$15,864,706			

ACCOUNT N	UMBER AND TITLE	2007 EXPENDITURES	07 ADJUSTED APPROPRIATION	APPROVED & ADOPTED	DIFFERENCE
PERSONAL S	SERVICES				
110 / 501010	Salaries and Wages of Regular Employees	5,061,713.68	4,954,007	5,510,800	556,793
115 / 501170	Appropriation Adjustment for Personal Services			71,000	71,000
120 / 501210	Overtime Compensation	40,305.37	162,000	200,000	38,000
129 / 501300	Salaries and Wages of Seasonal Work Employees			152,100	152,100
170 / 501510	Mandatory Medicare Costs	54,350.13	50,754	61,200	10,446
175 / 501590	Life Insurance Program	15,057.45	17,758	20,600	2,842
176 / 501610	Health Insurance	868,157.27	801,282	821,000	19,718
177 / 501640	Dental Insurance Plan	29,966.44	29,976	33,100	3,124
178 / 501660	Unemployment Compensation	7,807.00	7,807		(7,807)
179 / 501690	Vision Care Insurance	8,191.20	10,716	9,200	(1,516)
183 / 501770	Seminars for Professional Employees			10,000	10,000
186 / 501860	Training Programs for Staff Personnel	16,074.00	35,000	50,000	15,000
190 / 501970	Transportation and Other Travel Expenses for Employees	4,263.55	7,000	25,000	18,000
PERSONAL S	SERVICES TOTAL	\$6,105,886.09	\$6,076,300	\$6,964,000	887,700
CONTRACTU	AL SERVICES				
260 / 520830	Professional and Managerial Services	102,599.85	500,000	2,000,000	1,500,000
261 / 520890	Legal Fees Regarding Labor Matters			12,000	12,000
CONTRACTU	IAL SERVICES TOTAL	\$102,599.85	\$500,000	\$2,012,000	1,512,000
SUPPLIES AN	ND MATERIALS				
350 / 530600	Office Supplies	31,439.00	37,500	50,000	12,500
353 / 530640	Books, Periodicals, Publications, Archives and Data Services	873.89	5,000	5,000	
388 / 531650	Computer Operation Supplies	291,476.50	350,000	400,000	50,000
SUPPLIES AN	ND MATERIALS TOTAL	\$323,789.39	\$392,500	\$455,000	62,500
OPERATION	AND MAINTENANCE				
440 / 540130	Maintenance and Repair of Office Equipment	8,629.40	25,000	35,000	10,000
441 / 540170	Maintenance and Repair of Data Processing Equipment and Software	759,901.53	859,917	400,000	(459,917)
441 / 540172	County Wide Contract for Maintenance of Data Processing Equipment			591,400	591,400
445 / 540290	Operation of Automotive Equipment	15.00	5,000	10,000	5,000
449 / 540310	Op., Maint. and Repair of Institutional Equipment		28,000	40,000	12,000
OPERATION	AND MAINTENANCE TOTAL	\$768,545.93	\$917,917	\$1,076,400	158,483
CAPITAL OU	TLAY				
530 / 560510	Office Furnishings and Equipment	7,509.00	600,000		(600,000)
549 / 560610	Vehicle Purchase			28,000	28,000
579 / 560450	Computer Equipment	479,978.43	1,241,545	1,100,000	(141,545)
596 / 567070	Capital Equipment Obligation for FY 2002	100,000.00	100,000		(100,000)
597 / 567080		47,985.00	47,987		(47,987)
CAPITAL OU	TLAY TOTAL	\$635,472.43	\$1,989,532	\$1,128,000	(861,532)
RENTAL AND		4000/172110	\$1,707,00 <u>2</u>	4.7.207000	(001,002)
	Rental of Office Equipment	131,424.00	393,000	475,000	82,000
	D LEASING TOTAL	\$131,424.00	\$393,000	\$475,000	82,000
CONTINGEN		ψ131,424.00	\$373,000	Ψ473,000	02,000
	Cook County Administration	1,155,436.00	1,155,436	1,372,900	217,464
CONTINGEN	·	\$1,155,436.00	\$1,155,436	\$1,372,900	217,464
					•
	FUNDS TOTAL placement Capital Equipment Request - 71700528*	\$9,223,153.69	\$11,424,685	\$13,483,300	2,058,615
_			2.000		(2.000)
510 / 560410	Fixed Plant Equipment	(0 E07 00	2,988		(2,988)
530 / 560510	Office Furnishings and Equipment	68,587.00	662,337	20.000	(662,337)
549 / 560610	Vehicle Purchase	37,426.00	57,800	28,000	(29,800)
570 / 560440	Telecommunications Equipment	29,393.00	29,393	1 100 000	(29,393)
579 / 560450	Computer Equipment	5,249,875.83	6,522,587	1,100,000	(5,422,587)
596 / 567070	Capital Equipment Obligation for FY 2002	100,000.00	100,000		(100,000)

ACCOUNT NUMBER AND TITLE	2007 EXPENDITURES	07 ADJUSTED APPROPRIATION	APPROVED & ADOPTED	DIFFERENCE
597 / 567080 Capital Equipment Obligation for FY 2003	47,985.00	47,987		(47,987)
NEW/REPLACEMENT CAPITAL EQUIPMENT REQUEST TOTAL	\$5,533,266.83	\$7,423,092	\$1,128,000	(6,295,092)

^{*} FY2007 Adjusted Appropriation and Expenditures for all capital equipment accounts represent the year-end balance and accummulated charges, respectively from current and previous fiscal years.

			2007 APPROPRIATION			APPROVED & ADOPTED	
JOB C	CODE AND TITLE	GRADE		SALARIES	FTE POS.	SALARIES	
01 MA	ANAGEMENT INFORMATION SYSTEMS						
	INFORMATION TECHNOLOGY ADMINISTRATION - 5281450						
0117	Director of Technical Services	23	1.0	\$87,479			
1128	Electronic Information Director	24	1.0	\$146,832	1.0	\$154,260	
0566	Assistant Director of Court Records And Files	22	1.0	\$79,014			
0595	Director of Program Services	22	1.0	\$76,313			
0618	Legal Systems Analyst	22	1.0	\$67,830	1.0	\$71,752	
0050	Administrative Assistant IV	18	1.0	\$60,048	1.0	\$63,087	
1104	Computer Operator IV	18			1.0	\$56,610	
0048	Administrative Assistant III	16	1.0	\$52,094	1.0	\$54,729	
0936	Stenographer V	13			1.0	\$38,920	
			7.0	¢E/0/10			
02	APPLICATIONS - 5280622		7.0	\$569,610	6.0	\$439,358	
1114	Systems Analyst V	23			1.0	\$82,397	
11137		23			1.0	\$90,566	
	Manager-Systems Development Assistant Director of Court Records And Files	23			1.0	\$86,497	
0566							
0415	Recording Division Supervisor	22			1.0	\$75,504	
0595	Director of Program Services	22	4.0	¢222.021	1.0	\$83,914	
0618	Legal Systems Analyst	22	4.0	\$333,031	7.0	\$620,419	
1108	Programmer IV	22	3.0	\$248,408	4.6	\$405,181	
1113	Systems Analyst IV	21	1.0	\$74,864	1.0	A75 570	
0051	Administrative Assistant V	20	1.0	\$71,933	1.0	\$75,573	
1107	Programmer III	20	2.0	\$136,917	2.0	\$147,182	
1112	Systems Analyst III	20	1.0	\$61,075	2.0	\$143,845	
0145	Accountant V	19	4.0	* 50.000	1.0	\$68,855	
1104	Computer Operator IV	18	1.0	\$53,883	1.0	\$46,998	
0144	Accountant IV	17			1.0	\$57,240	
0047	Administrative Assistant II	14			1.0	\$41,671	
1102	Computer Operator II	14	1.0	\$45,794			
0936	Stenographer V	13	1.0	\$35,415			
			15.0	\$1,061,320	25.6	\$2,025,842	
03	NETWORK SERVICES - 5281443						
1114	Systems Analyst V	23	1.0	\$68,160			
1136	Manager-Applications Programming	23	1.0	\$87,479			
1137	Manager-Systems Development	23	1.0	\$85,125			
0618	Legal Systems Analyst	22	3.0	\$244,235	1.0	\$74,542	
0051	Administrative Assistant V	20	2.0	\$118,867	1.0	\$70,260	
1112	Systems Analyst III	20	2.0	\$129,931	1.0	\$71,913	
1104	Computer Operator IV	18	2.0	\$96,245	1.0	\$53,276	
0048	Administrative Assistant III	16			1.0	\$45,233	
1103	Computer Operator III	16	1.0	\$52,094			
1110	Systems Analyst I	16	1.0	\$47,281			
1118	Data Processing Coordinator	16	7.0	\$340,842	6.0	\$302,793	
0047	Administrative Assistant II	14	5.0	\$208,961	6.0	\$267,569	
1102	Computer Operator II	14		\$1,348	1.0	\$44,858	
4200	Computer Operator I Senior (Courts)	13	1.0	\$42,231	2.0	\$91,832	
0046	Administrative Assistant I	12			1.0	\$38,921	
1101	Computer Operator I	12	1.0	\$38,547	1.0	\$30,766	
0955	Data Entry Operator III	11	1.0	\$35,987			
			29.0	\$1,597,333	22.0	\$1,091,963	

			2007 APPROPRIATION			APPROVED & ADOPTED	
JOB (CODE AND TITLE	GRADE	FTE POS.	SALARIES	FTE POS.	SALARIES	
04	DATA CENTER OPERATIONS - 5280576						
0117	Director of Technical Services	23			1.0	\$92,066	
1114	Systems Analyst V	23	1.0	\$87,479	1.0	\$91,905	
1136	Manager-Applications Programming	23			1.0	\$78,652	
0618	Legal Systems Analyst	22	1.0	\$83,323	3.0	\$261,575	
1108	Programmer IV	22	1.0	\$74,864	1.0	\$82,310	
1107	Programmer III	20	1.0	\$71,933	1.0	\$75,573	
1112	Systems Analyst III	20	1.0	\$56,067			
0050	Administrative Assistant IV	18	1.0	\$44,735			
0251	Business Manager I	18	1.0	\$46,547			
1104	Computer Operator IV	18	1.0	\$60,048	2.0	\$126,174	
1111	Systems Analyst II	18	1.0	\$51,510			
0508	Court Coordinator II	17			1.0	\$58,971	
1103	Computer Operator III	16	3.0	\$147,897	3.0	\$164,187	
0143	Accountant III	15			1.0	\$40,167	
4205	Computer Operator II Senior (Courts)	15	3.0	\$152,151	3.0	\$161,460	
0047	Administrative Assistant II	14	1.0	\$41,027	2.0	\$92,617	
1102	Computer Operator II	14			1.0	\$48,596	
4200	Computer Operator I Senior (Courts)	13	1.0	\$42,231	1.0	\$44,814	
0046	Administrative Assistant I	12	1.0	\$39,695	1.0	\$42,123	
1101	Computer Operator I	12	1.0	\$34,320	1.0	\$38,249	
0967	Tabulating Machine Operator II	10	2.0	\$58,460	1.0	\$34,107	
4220	Clerk IV, Senior (Courts)	10			1.0	\$36,151	
0906	Clerk IV	09			2.0	\$59,594	
			21.0	\$1,092,287	28.0	\$1,629,291	
05	SPECIAL PROJECTS - 5281452						
1136	Manager-Applications Programming	23	1.0	\$82,842	1.0	\$91,905	
0618	Legal Systems Analyst	22	3.0	\$257,501			
1108	Programmer IV	22			0.7	\$68,984	
1112	Systems Analyst III	20	2.0	\$125,816	1.0	\$60,969	
0145	Accountant V	19	1.0	\$65,539			
0050	Administrative Assistant IV	18			1.0	\$63,087	
1104	Computer Operator IV	18	1.0	\$44,735			
1103	Computer Operator III	16			1.0	\$51,943	
1110	Systems Analyst I	16			1.0	\$51,741	
0047	Administrative Assistant II	14			1.0	\$47,632	
4200	Computer Operator I Senior (Courts)	13	1.0	\$43,894			
4220	Clerk IV, Senior (Courts)	10	2.0	\$62,568			
0906	Clerk IV	09	5.0	\$133,165	0.1	\$26,109	
			16.0	\$816,060	6.8	\$462,370	
тота	L BUDGETED SALARIES AND POSITIONS		88.0	\$5,136,610	88.4	\$5,648,900	
TURN	OVER ADJUSTMENT					(\$138,100)	
OPER	ATING FUNDS TOTAL		88.0	\$5,136,610	88.4	\$5,510,800	

PERSONAL SERVICES - SUMMARY OF POSITIONS BY GRADE

		2007 APPROPRIATION		
GRADE	FTE POS.	SALARIES	FTE POS.	OOPTED SALARIES
24	1.0	\$146,832	1.0	\$154,260
23	6.0	\$498,564	6.0	\$527,491
22	18.0	\$1,464,519	21.3	\$1,830,678
21	1.0	\$74,864		
20	12.0	\$772,539	9.0	\$645,315
19	1.0	\$65,539	1.0	\$68,855
18	9.0	\$457,751	7.0	\$409,232
17			2.0	\$116,211
16	13.0	\$640,208	13.0	\$670,626
15	3.0	\$152,151	4.0	\$201,627
14	7.0	\$297,130	12.0	\$542,943
13	4.0	\$163,771	4.0	\$175,566
12	3.0	\$112,562	4.0	\$150,059
11	1.0	\$35,987		
10	4.0	\$121,028	2.0	\$70,258
09	5.0	\$133,165	2.1	\$85,703
TOTAL BUDGETED SALARIES AND POSITIONS	88.0	\$5,136,610	88.4	\$5,648,900
TURNOVER ADJUSTMENT				(138,100)
OPERATING FUNDS TOTAL	88.0	\$5,136,610	88.4	\$5,510,800

ACCOUNT NUMBER AND TITLE	2007 EXPENDITURES	07 ADJUSTED APPROPRIATION	APPROVED & ADOPTED	DIFFERENCE
PERSONAL SERVICES				
110 / 501010 Salaries and Wages of Regular Employees	4,429,764.86	4,386,321	4,255,400	(130,921)
115 / 501170 Appropriation Adjustment for Personal Services			69,000	69,000
120 / 501210 Overtime Compensation	378,669.75	485,000	400,000	(85,000)
124 / 501250 Employee Health Insurance Allotment	800.00			
129 / 501300 Salaries and Wages of Seasonal Work Employees			400,700	400,700
170 / 501510 Mandatory Medicare Costs	57,938.97	56,675	57,200	525
175 / 501590 Life Insurance Program	13,401.96	16,168	15,900	(268)
176 / 501610 Health Insurance	1,059,898.56	1,070,759	939,300	(131,459)
177 / 501640 Dental Insurance Plan	30,946.75	32,320	27,300	(5,020)
178 / 501660 Unemployment Compensation	1,308.00	1,308		(1,308)
179 / 501690 Vision Care Insurance	9,052.04	14,805	11,000	(3,805)
183 / 501770 Seminars for Professional Employees	2,991.00	3,000	4,000	1,000
185 / 501810 Professional and Technical Membership Fees	1,940.00	5,000	4,000	(1,000)
186 / 501860 Training Programs for Staff Personnel	6,596.28	5,000	5,000	
190 / 501970 Transportation and Other Travel Expenses for Employees	4,379.50	5,000	5,000	
PERSONAL SERVICES TOTAL	\$5,997,687.67	\$6,081,356	\$6,193,800	112,444
CONTRACTUAL SERVICES				
240 / 520490 Printing and Publishing	836,777.10	845,000	1,050,000	205,000
260 / 520830 Professional and Managerial Services	676,165.75	750,000	1,000,000	250,000
261 / 520890 Legal Fees Regarding Labor Matters			12,000	12,000
CONTRACTUAL SERVICES TOTAL	\$1,512,942.85	\$1,595,000	\$2,062,000	467,000
SUPPLIES AND MATERIALS				
320 / 530100 Wearing Apparel		35,000	35,000	
333 / 530270 Institutional Supplies	18,764.70	25,000	25,000	
350 / 530600 Office Supplies	38,589.28	45,000	45,000	
353 / 530640 Books, Periodicals, Publications, Archives and Data Services	84.00	4,000	3,000	(1,000)
355 / 530700 Photographic and Reproduction Supplies	40,545.76	60,000	30,000	(30,000)
388 / 531650 Computer Operation Supplies	13,875.08	50,000	50,000	
SUPPLIES AND MATERIALS TOTAL	\$111,858.82	\$219,000	\$188,000	(31,000)
OPERATION AND MAINTENANCE				
440 / 540130 Maintenance and Repair of Office Equipment	11,715.81	40,000	15,000	(25,000)
441 / 540170 Maintenance and Repair of Data Processing Equipment and Software	107,917.00	450,000	350,000	(100,000)
444 / 540250 Maintenance and Repair of Automotive Equipment	17,297.34	20,000	20,000	
445 / 540290 Operation of Automotive Equipment	24,883.35	45,000	45,000	
449 / 540310 Op., Maint. and Repair of Institutional Equipment	13,013.00	18,000	18,000	
OPERATION AND MAINTENANCE TOTAL	\$174,826.50	\$573,000	\$448,000	(125,000)
CAPITAL OUTLAY			000 000	000 000
521 / 560420 Institutional Equipment	7/ 200 7/	200 000	800,000	800,000
530 / 560510 Office Furnishings and Equipment	76,302.76	200,000	70.000	(200,000)
549 / 560610 Vehicle Purchase		52,000	70,000	18,000
579 / 560450 Computer Equipment	202 / 22 00	924,444		(924,444)
596 / 567070 Capital Equipment Obligation for FY 2002	302,632.00	302,632		(302,632)
597 / 567080 Capital Equipment Obligation for FY 2003	68,000.00	68,000		(68,000)
CAPITAL OUTLAY TOTAL	\$446,934.76	\$1,547,076	\$870,000	(677,076)
RENTAL AND LEASING				
630 / 550010 Rental of Office Equipment	3,000.00	50,000	50,000	700,000
660 / 550130 Rental of Facilities			700,000	700,000
RENTAL AND LEASING TOTAL	\$3,000.00	\$50,000	\$750,000	700,000
CONTINGENCY 992 / E90040 — Cook County Administration	1 155 440 00	1 155 440	1 221 400	175.051
883 / 580260 Cook County Administration	1,155,449.00	1,155,449	1,331,400	175,951
CONTINGENCY TOTAL	\$1,155,449.00	\$1,155,449	\$1,331,400	175,951
OPERATING FUNDS TOTAL	\$9,402,699.60	\$11,220,881	\$11,843,200	622,319

ACCOUNT NU	JMBER AND TITLE	2007 EXPENDITURES	07 ADJUSTED APPROPRIATION	APPROVED & ADOPTED	DIFFERENCE
New/Rep	placement Capital Equipment Request - 71700529*				
521 / 560420	Institutional Equipment	61,949.00	68,000		(68,000)
521 / 560420	Institutional Equipment			800,000	800,000
530 / 560510	Office Furnishings and Equipment	76,302.76	200,000		(200,000)
530 / 560510	Office Furnishings and Equipment	401,677.49	455,158		(455,158)
549 / 560610	Vehicle Purchase	70,344.00	90,000		(90,000)
549 / 560610	Vehicle Purchase		52,000	70,000	18,000
579 / 560450	Computer Equipment		924,444		(924,444)
579 / 560450	Computer Equipment	687,235.14	1,227,000		(1,227,000)
596 / 567070	Capital Equipment Obligation for FY 2002	302,632.00	302,632		(302,632)
597 / 567080	Capital Equipment Obligation for FY 2003	68,000.00	68,000		(68,000)
NEW/REPLAC	CEMENT CAPITAL EQUIPMENT REQUEST TOTAL	\$1,668,140.39	\$3,387,234	\$870,000	(2,517,234)

^{*} FY2007 Adjusted Appropriation and Expenditures for all capital equipment accounts represent the year-end balance and accummulated charges, respectively from current and previous fiscal years.

			2007 Appropriation			APPROVED & ADOPTED	
JOB C	ODE AND TITLE	GRADE	FTE POS.	SALARIES	FTE POS.	SALARIES	
01 RE	CORDS MANAGEMENT						
01	RECORD CENTER ADMINISTRATION - 5290567						
0134	Financial Control Officer	24	1.0	\$99,393	1.0	\$104,421	
0529	Chief Deputy Clerk of The Circuit Court	23	1.0	\$79,014			
0618	Legal Systems Analyst	22	1.0	\$66,688			
0051	Administrative Assistant V	20			1.0	\$56,610	
0548	Deputy Clerk of The Circuit Court	20	1.0	\$65,546			
0577	Criminal Records & Filing Supervisor II	20			1.0	\$56,610	
0050	Administrative Assistant IV	18	3.0	\$177,798			
0555	Court Clerk V	18	1.0	\$53,352			
1104	Computer Operator IV	18			1.0	\$56,610	
0508	Court Coordinator II	17	2.0	\$104,410			
0554	Court Clerk IV	17	3.0	\$150,632			
0048	Administrative Assistant III	16	4.0	\$197,959	1.0	\$49,269	
0584	Traffic Violations Supervisor I	16	1.0	\$52,094			
0553	Court Clerk III	16	1.0	\$51,628			
4092	Court Clerk II Senior (Courts)	15	1.0	\$41,638			
0047	Administrative Assistant II	14	5.0	\$214,414			
1101	Computer Operator I	12			1.0	\$40,082	
4215	Warehouse Records Clerk I, Senior	10			1.0	\$28,160	
1021	Warehouse Records Clerk I	09			1.0	\$32,251	
			25.0	\$1,354,566	8.0	\$424,013	
	RECORD CENTER - DATA ADMINISTRATION - 5290568						
0618	Legal Systems Analyst	22			1.0	\$91,061	
1112	Systems Analyst III	20	1.0	\$56,067			
0048	Administrative Assistant III	16	3.0	\$126,417			
0143	Accountant III	15			1.0	\$49,723	
1023	Warehouse Records Clerk III	12	1.0	\$39,304			
0907	Clerk V	11	1.0	\$36,706			
1022	Warehouse Records Clerk II	11	2.0	\$71,974			
4215	Warehouse Records Clerk I, Senior	10	2.0	\$66,079			
03	RECORD CENTER OPERATIONS - 5290569		10.0	\$396,547	2.0	\$140,784	
0529	Chief Deputy Clerk of The Circuit Court	23			1.0	\$86,275	
0051	Administrative Assistant V	20	1.0	\$53,883	1.0	\$00/L70	
0548	Deputy Clerk of The Circuit Court	20		400,000	1.0	\$71,793	
0577	Criminal Records & Filing Supervisor II	20	2.0	\$109,950	1.0	\$33,890	
1112	Systems Analyst III	20	1.0	\$53,883	1.0	\$007070	
0050	Administrative Assistant IV	18	1.0	\$56,885			
1104	Computer Operator IV	18	1.0	\$44,735			
0508	Court Coordinator II	17		*******	1.0	\$53,051	
0048	Administrative Assistant III	16	1.0	\$50,081	3.0	\$157,293	
0143	Accountant III	15	2.0	\$75,446	1.0	\$31,585	
0047	Administrative Assistant II	14	1.0	\$46,686	2.0	\$93,869	
4225	Warehouse Records Clerk IV	13	7.0	\$300,945	7.0	\$319,451	
0046	Administrative Assistant I	12		1-301,10	1.0	\$41,707	
1023	Warehouse Records Clerk III	12	4.0	\$157,373	4.0	\$166,828	
0907	Clerk V	11	1.0	\$137,373	5.0	\$100,020	
		11					
	Warehouse Records Clerk II		5.0	3 61 .309	60	5231 029	
1022 0967	Warehouse Records Clerk II Tabulating Machine Operator II	10	5.0	\$181,369	6.0 1.0	\$231,029 \$34,168	

			2007 APPROPRIATION			PROVED DOPTED
JOB 0	CODE AND TITLE	GRADE	FTE POS.	SALARIES	FTE POS.	SALARIES
4220	Clerk IV, Senior (Courts)	10			2.0	\$72,025
0906	Clerk IV	09	2.0	\$54,927	8.0	\$251,555
0993	Photo Machine Operator III	09	1.0	\$29,763	1.0	\$31,964
1021	Warehouse Records Clerk I	09	6.0	\$171,727	3.0	\$95,769
			39.0	\$1,524,269	51.0	\$2,072,241
03 MI	CROGRAPHIC DIVISION					
01	ARCHIVES - 5290578					
1112	Systems Analyst III	20	1.0	\$69,277	1.0	\$73,362
0050	Administrative Assistant IV	18			1.0	\$56,610
0048	Administrative Assistant III	16	1.0	\$50,081	1.0	\$52,860
0553	Court Clerk III	16			1.0	\$40,887
0047	Administrative Assistant II	14	1.0	\$42,697		
4220	Clerk IV, Senior (Courts)	10	1.0	\$32,649	1.0	\$35,475
0906	Clerk IV	09			4.0	\$122,410
			4.0	\$194,704	9.0	\$381,604
02	MICROGRAPHIC DIVISION - 5290571					
0415	Recording Division Supervisor	22	2.0	\$133,587	1.0	\$86,303
0051	Administrative Assistant V	20	2.0	\$111,375	1.0	\$60,861
0048	Administrative Assistant III	16	2.0	\$84,121		
0047	Administrative Assistant II	14	2.0	\$89,347	4.0	\$171,616
0046	Administrative Assistant I	12	5.0	\$198,781	5.0	\$200,412
1101	Computer Operator I	12	1.0	\$29,285		
0141	Accountant I	11			1.0	\$38,189
0907	Clerk V	11	11.0	\$396,215	11.0	\$423,277
4220	Clerk IV, Senior (Courts)	10	2.0	\$62,769	3.0	\$98,809
0906	Clerk IV	09	12.0	\$327,947	8.0	\$239,272
			39.0	\$1,433,427	34.0	\$1,318,739
TOTA	L BUDGETED SALARIES AND POSITIONS		117.0	\$4,903,513	104.0	\$4,337,400
TURN	OVER ADJUSTMENT					(\$82,000)
OPER	ATING FUNDS TOTAL		117.0	\$4,903,513	104.0	\$4,255,400

Department 529 Clerk of the Circuit Court Document Storage Fund

	2007 Appropriation			PROVED DOPTED
GRADE	FTE POS.	SALARIES	FTE POS.	SALARIES
24	1.0	\$99,393	1.0	\$104,421
23	1.0	\$79,014	1.0	\$86,275
22	3.0	\$200,275	2.0	\$177,364
20	9.0	\$519,981	6.0	\$353,126
18	6.0	\$332,770	2.0	\$113,220
17	5.0	\$255,042	1.0	\$53,051
16	13.0	\$612,381	6.0	\$300,309
15	3.0	\$117,084	2.0	\$81,308
14	9.0	\$393,144	6.0	\$265,485
13	7.0	\$300,945	7.0	\$319,451
12	11.0	\$424,743	11.0	\$449,029
11	20.0	\$723,636	23.0	\$885,837
10	8.0	\$260,741	11.0	\$375,284
09	21.0	\$584,364	25.0	\$773,221
TOTAL BUDGETED SALARIES AND POSITIONS	117.0	\$4,903,513	104.0	\$4,337,400
TURNOVER ADJUSTMENT				(82,000)
OPERATING FUNDS TOTAL	117.0	\$4,903,513	104.0	\$4,255,400

Department 567 Clerk of the Circuit Court Administrative Fund

ACCOUNT NUMBER AND TITLE	2007 EXPENDITURES	07 ADJUSTED APPROPRIATION	APPROVED & ADOPTED	DIFFERENCE
PERSONAL SERVICES				_
110 / 501010 Salaries and Wages of Regular Employees			392,000	392,000
170 / 501510 Mandatory Medicare Costs			5,700	5,700
172 / 501540 Workers' Compensation			2,200	2,200
174 / 501570 Pension			33,400	33,400
175 / 501590 Life Insurance Program			1,500	1,500
176 / 501610 Health Insurance			28,200	28,200
177 / 501640 Dental Insurance Plan			1,000	1,000
179 / 501690 Vision Care Insurance			400	400
PERSONAL SERVICES TOTAL			\$464,400	464,400
CONTINGENCY				
883 / 580260 Cook County Administration			46,400	46,400
CONTINGENCY TOTAL			\$46,400	46,400
OPERATING FUNDS TOTAL			\$510,800	510,800

Department 567 Clerk of the Circuit Court Administrative Fund

			2007 Priation	APPROVED & ADOPTED	
JOB CODE AND TITLE	GRADE	FTE POS.	SALARIES	FTE POS.	SALARIES
01 CLERK OF THE CIRCUIT COURT ADMINISTRATIVE FUND					
01 ADMINISTRATION - 5670101					
0145 Accountant V	19			2.0	\$118,802
0143 Accountant III	15			3.0	\$131,628
0228 Cashier III	12			4.0	\$141,508
				9.0	\$391,938
TOTAL BUDGETED SALARIES AND POSITIONS				9.0	\$392,000
TURNOVER ADJUSTMENT					
OPERATING FUNDS TOTAL				9.0	\$392,000

Department 567 Clerk of the Circuit Court Administrative Fund

GRADE	2007 APPROPRIATION	APPROVED & ADOPTED		
	FTE POS. SALARIES	FTE POS.	SALARIES	
19		2.0	\$118,802	
15		3.0	\$131,628	
12		4.0	\$141,508	
TOTAL BUDGETED SALARIES AND POSITIONS		9.0	\$392,000	
TURNOVER ADJUSTMENT				
OPERATING FUNDS TOTAL		9.0	\$392,000	

SECTION CONTENTS

Department Narrative Department Budget

- -- Distribution by Appropriation Classification
 -- Personal Services, Summary of Positions
 -- Summary of Positions by Grade

Grant Summary Grant Budget(s)

110 - County Clerk	Q-1
524 - County Clerk - Election Division Fund	Q-9
533 - County Clerk - Automation Fund	Q-14

110 COUNTY CLERK

http://www.co.cook.il.us

OVERVIEW

DEPARTMENT MISSION

The Cook County Clerk's Office is committed to providing quality service to the public in a timely and efficient manner.

GOALS AND OBJECTIVES

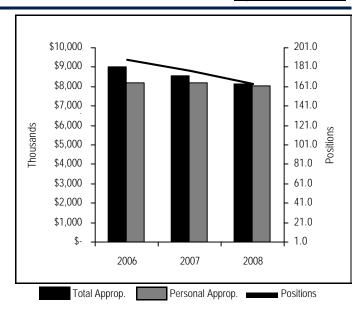
- To provide mission-critical programs in the most cost effective and customer friendly manner possible.
- To seek new ways to generate revenue through internet sales.
- To relocate Vital Records to a more efficient, environmentally appropriate and customer friendly location.
- Expanding web access to County Clerk Services
- · Continuing to automate office activities

SUMMARY OF OPERATIONS

The County Clerk's Office is the official custodian of Cook County records and books. The office is responsible for receiving, recording, maintaining and copying vital documents such as: Birth, Marriage and Certificates. Notarv Public Commissions. Death Business Registrations, Ethics Statements, Campaign Finance Records, Lobbyist Registrations, Village and Township Financial Statements, Real Property Tax Books, Tax Redemption Records and Official County Maps. In addition, the office has the charge of issuing tax extension rates, permanent real estate numbers and new tax codes. As the Clerk of the County Board of Commissioners, the office prepares the agendas for and tracks the proceedings of the Board. It also receives, catalogs and processes all matters presented to the Board, facilitates the public opening of bids for goods and services for County government, and maintains the Cook County Code of Ordinances.

	Appropriations (\$thousands)					
Fund Category	2006 Adopted	2007 Adopted	2008 Approved & Adopted			
General	9,026.5	8,537.6	8,135.0			
Total	9,026.5	8,537.6	8,135.0			
	Adopted	Adopted	Adopted			
FTE Positions	189.0	177.7	164.0			

 $^{^{\}star}$ Grants prior to FY2008 can be found in Tab Z of the corresponding fiscal year.



MAJOR ACCOMPLISHMENTS

- Saved \$200,000 annually in Vital Records through document ordering via an offsite call center and internet sales.
- Completed backfile conversion of 23 million Vital Records producing a searchable database for online processing. By 2009, this process will save \$675,000 in annual staffing, operating and storage costs.
- Expanded access to County Board records using a searchable database.
- Implemented new cashiering and accounting systems in Tax Services and Vital Records which created \$350,000 in annual savings by eliminating manual tasks. The system was implemented in conjunction with the relocation of Tax Services to a more operationally efficient and customer friendly space.

KEY BUDGET INITIATIVES

- Consolidating information technology services
- Implementating these applications moves the Clerk's Office closer to a paperless office.
- GIS: Provide online sales of customized maps
- Vital Records: Allow the public to purchase genealogy records through the Clerk's website
- Ethics: provide the public up-to-date searchable information on filing of Statements of Economic Interest through the County Clerk's website

110 COUNTY CLERK

http://www.co.cook.il.us

- Clerk of the Board: fully automate the Board Agenda and enhance Internet Google minisearch.
- Tax Extensions: provde 7,000 Cook County taxing agencies up-to-date, searchable information on property taxes through the Clerk's website
- Expanding web services in the following Divisions reducing operational costs, maximizing use of available resources, generating revenue, and reducing paper storage.

STATISTICS

CRITERIA	2006	2007	2008 E
Vital Records Issued from In-Person Requests	536,207	523,106	533,825
Vital Records Issued from Mail Requests	219,368	218,500	219,126
Marriage Licenses Issued	35,277	35,255	35,070
Business Registrations	6,080	6,173	5,925
Notary Commissions	25,896	25,200	25,380
Statements of Economic Interest Filed	24,296	25,500	25,500
Campaign Disclosure Reports Filed	1,832	1,500	1,600
Lobbyist Registration/Reports Filed	731	700	725
Map Revisions	440,980	432,000	455,385
Early Voting Ballots		50,000	80,000
Voter Registrations		61,000	130,000
Absentee Ballots		20,000	100,000
Ballot Formats		860	2,600

ACCOUNT NUMBER AND TITLE	2007 EXPENDITURES	07 ADJUSTED APPROPRIATION	APPROVED & ADOPTED	DIFFERENCE
PERSONAL SERVICES				
110 / 501010 Salaries and Wages of Regular Employees	7,850,433.58	8,285,319	7,716,100	(569,219)
120 / 501210 Overtime Compensation	92,598.71	153,263	28,500	(124,763)
124 / 501250 Employee Health Insurance Allotment		5,337		(5,337)
178 / 501660 Unemployment Compensation			5,000	5,000
185 / 501810 Professional and Technical Membership Fees	274.00	671	700	29
190 / 501970 Transportation and Other Travel Expenses for Employees	1,536.24	1,882	500	(1,382)
PERSONAL SERVICES TOTAL	\$7,944,842.53	\$8,446,472	\$7,750,800	(695,672)
CONTRACTUAL SERVICES				
214 / 520030 Armored Car Service	31,840.00	31,840	50,000	18,160
225 / 520260 Postage	211,545.25	211,215	179,100	(32,115)
228 / 520280 Delivery Services	944.80	714	600	(114)
240 / 520490 Printing and Publishing	86,549.25	92,978	54,500	(38,478)
245 / 520610 Advertising For Specific Purposes	400.95	294	300	6
250 / 520730 Premiums on Fidelity, Surety Bonds and Public Liability	700.00	1,900	1,900	
CONTRACTUAL SERVICES TOTAL	\$331,980.25	\$338,941	\$286,400	(52,541)
SUPPLIES AND MATERIALS				
350 / 530600 Office Supplies	72,064.40	69,776	53,400	(16,376)
353 / 530640 Books, Periodicals, Publications, Archives and Data Services	46,472.51	37,771	41,800	4,029
SUPPLIES AND MATERIALS TOTAL	\$118,536.91	\$107,547	\$95,200	(12,347)
OPERATION AND MAINTENANCE				
440 / 540130 Maintenance and Repair of Office Equipment	3,733.19	3,430	2,600	(830)
OPERATION AND MAINTENANCE TOTAL	\$3,733.19	\$3,430	\$2,600	(830)
OPERATING FUNDS TOTAL	\$8,399,092.88	\$8,896,390	\$8,135,000	(761,390)
New/Replacement Capital Equipment Request - 71700110*				
530 / 560510 Office Furnishings and Equipment	176,657.35	181,966		(181,966)
570 / 560440 Telecommunications Equipment	8,698.54	8,699		(8,699)
579 / 560450 Computer Equipment	2,406,425.93	2,408,313		(2,408,313)
NEW/REPLACEMENT CAPITAL EQUIPMENT REQUEST TOTAL	\$2,591,781.82	\$2,598,978		(2,598,978)
Major Capital Equipment Request				
71520510 - COUNTY CLERK BACKFILE CONVERSION PROJECT				
579 / 560450 Computer Equipment	1,900,000.00			
MAJOR CAPITAL EQUIPMENT REQUEST TOTAL	\$1,900,000.00	-		

^{*} FY2007 Adjusted Appropriation and Expenditures for all capital equipment accounts represent the year-end balance and accummulated charges, respectively from current and previous fiscal years.

			2007 Appropriation		APPROVEI N & ADOPTE	
JOB (CODE AND TITLE	GRADE	FTE POS.	SALARIES	FTE POS.	SALARIES
01 AE	OMINISTRATION					
01	ADMINISTRATIVE DIVISION - 1101195					
0005	County Clerk	S	1.0	\$105,000	1.0	\$105,000
0037	Deputy County Clerk	24			1.0	\$126,268
0655	Election Division Supervisor III	24	1.0	\$120,189		
0051	Administrative Assistant V	20	1.0	\$74,458	1.0	\$75,573
0050	Administrative Assistant IV	18	1.0	\$60,038	1.0	\$49,396
0048	Administrative Assistant III	16			1.0	\$51,780
0047	Administrative Assistant II	15			1.0	\$40,712
1102	Computer Operator II	14	1.0	\$45,342		
02	HIIMAN DECOMPOSE AND LL 1101107		5.0	\$405,027	6.0	\$448,729
	HUMAN RESOURCES/PAYROLL - 1101196	24	1.0	¢07,220		
0043	Administrative Assistant To County Clerk	24	1.0	\$96,228	1.0	\$70.05
0051	Administrative Assistant V	20	1.0	\$67,322	1.0	\$72,354
0048	Administrative Assistant III	16	1.0	\$41,262		¢72.25
03	FINANCE AND OPERATIONS - 1101197		3.0	\$204,812	1.0	\$72,354
0076	Administrative Assistant To County Clerk II	22			1.0	\$86,884
1135	Project Leader- Data Systems	22	1.0	\$80,219		
0050	Administrative Assistant IV	18	1.0	\$60,048		
0048	Administrative Assistant III	16	1.0	\$46,896	1.0	\$49,669
3144	Election Support Clerk V	15	1.0	\$49,234	1.0	\$52,260
0907	Clerk V	11			1.0	\$36,346
			4.0	\$236,397	4.0	\$225,159
	LX REDEMPTION DIVISION SUPERVISORY - 1101198					
0043	Administrative Assistant To County Clerk	24	1.0	\$103,191	1.0	\$108,412
0076	Administrative Assistant To County Clerk II	22	1.0	\$82,119	1.0	\$86,275
0371	Tax Redemption Supervisor	22	1.0	\$76,452	1.0	\$82,310
0034	Assistant To The Clerk of The Board of Commissioners	20	1.0	\$62,683	1.0	ψ02/010
0050	Administrative Assistant IV	18	1.0	\$57,702		
0162	Supervisor-Tax Redemption Unit	17	1.0	\$45,049		
0048	Administrative Assistant III	16	1.0	\$50,419	1.0	\$53,124
0047	Administrative Assistant II	20			1.0	\$65,194
			7.0	\$477,615	5.0	\$395,315
02	PUBLIC SERVICE - 1101199					
0051	Administrative Assistant V	20	1.0	\$64,984	1.0	\$69,494
0369	Tax Examiner IV	13	3.0	\$128,769	2.0	\$125,122
0936	Stenographer V	13	1.0	\$39,433	1.0	\$42,852
0364	Tax Examiner III	11	4.0	\$131,897	4.0	\$143,271
0907	Clerk V	11	2.0	\$69,823	2.0	\$76,600
nο	TAX SEARCHES - 1101402		11.0	\$434,906	10.0	\$457,339
0050	Administrative Assistant IV	18	1.0	\$47,107	1.0	\$51,807
0030	Administrative Assistant II	14	1.0	ψ41,101	1.0	\$37,007
0369	Tax Examiner IV	13	2.0	\$84,718	2.0	\$37,197
0369	Stenographer V	13	2.0	\$84,718 \$80,790	1.0	\$90,102 \$44,795
0364	Tax Examiner III	11	0.7	\$80,790	1.0	\$44,795
0907	Clerk V	11	2.0	\$21,340 \$57,607	3.0	\$96,293
3701	OIGH F	11				
			7.7	\$291,562	9.0	\$347,663

15 15 15 17 18 18 18 18 18 18 18				2007 APPROPRIATION		APPROVED & ADOPTED	
1980 Asimbardine Assistant of 1981 10 10 10 10 10 10 10	JOB (CODE AND TITLE	GRADE	FTE POS.	SALARIES	FTE POS.	SALARIES
100	04	POSTING AND PAYOUTS - 1101201					
1985 Sengraphi Y 13 30 131 100 100 131 100 100 131 1	0050	Administrative Assistant IV	18	1.0	\$58,249	1.0	\$61,196
March Facinity 10 10 10 10 10 10 10 1	0370	Tax Examiner V	15	2.0	\$97,018	2.0	\$102,969
Page Cont Page Cont Page Cont Page	0936	Stenographer V	13	3.0	\$121,026	3.0	\$126,912
1	0364	Tax Examiner III	11	2.0	\$70,956	2.0	\$76,186
Main Harman Main Main Main Main Main Main Main Ma	0907	Clerk V	11	4.0	\$134,152	3.0	\$110,861
Page Administrative Assistant V 18 10 55,327 10 55,616 136 137 137 137 138 138 139 137,517 139 131,68 131,68 131,6	0.5	TAY CALES 440000		12.0	\$481,401	11.0	\$478,124
Section Process Process Section Process Proc			10	1.0	¢52 257	1.0	\$56,610
10							
13 TAX EXTENSION DIVISION 10 TAX EXTENSION DECITION -1101203 1007 Executive Assistant 1 To the Director 23 1.0 \$91,002 1.0 \$95,62 \$10,000 \$15,600 \$10,000 \$1							
13 TEXENTISION DIVISION 11 TEXENTISION SECTION - 1101203 1076 Excurian- Assistant To Piceletor 23 10 \$91,023 10 \$95,62 108 Administrative Assistant III 16 17 \$95,62 109 Excurian- Assistant II 10 \$95,62 \$10,25 109 Excurian- Assistant II 10 \$95,62 \$10,25 100 Excurian- Assistant II 10 \$95,63 \$10 \$95,63 100 Excurian- Assistant II 10 \$95,63 \$10 \$10,25 100 Excurian- Assistant II 10 \$95,63 \$10 \$10,25 100 Excurian- Assistant II 10 \$95,64 10 \$10,25 100 Excurian- Assistant II 10 \$10,25 \$10,25 100 Excurian- Assistant II \$10 \$10,25 \$10,25 100 Excurian- Assistant II \$10 \$	0707	GIGIK V	''				
100 10	03 TA	AX EXTENSION DIVISION		0.0	\$250 ,700	0.0	Ψ200,070
0048 Administrative Assistant IIII 16 10 345.87 0370 Tax Examiner V 15 2 590.55 2 910.25 0370 Tax Examiner V 16 2 590.55 2 910.25 0370 Tax Examiner V 10 324.07 324.07 324.07 324.07 324.07 04 CLEK OF THE BOARD 3 4 1 389.467 1 939.99 010 CLEK OF THE BOARD - 1101201 3 1 389.467 1 939.99 0067 Executive Assistant To The Director 23 1 386.04 1 939.05 0068 Administrative Assistant III 16 2 971.75 2 956.13 0070 Early 13 4 2 987.75 2 956.13 0070 Early 13 4 3 36.07 3 336.07 0710 Early 14 2 3 36.07 336.07 336.07 336.07 336.07 0710 Early 15 1 3 4 36.07 36.07 3 374.07 072 Early 2 1 3 4 4 4 4 4 4 4 4 4 4 4 4 <	01	TAX EXTENSION SECTION - 1101203					
0370 Tax Examiner V 15 2.0 \$96,355 2.0 \$102,25 038 Permanental Principal Pr	0067	Executive Assistant To The Director	23	1.0	\$91,023	1.0	\$95,628
10	0048	Administrative Assistant III	16			1.0	\$45,871
1	0370	Tax Examiner V	15	2.0	\$96,355	2.0	\$102,251
USE CLERK OF THE BOARD 11 CLERK OF THE BOARD - 1101204 15	0936	Stenographer V	13	1.0	\$39,433		
Differ of Administrative Services 24				4.0	\$226,811	4.0	\$243,750
1	04 CL	LERK OF THE BOARD					
0067 Executive Assistant To The Director 23 1.0 \$86,204 1.0 \$90,50 0050 Administrative Assistant IV 18 2.0 \$120,066 2.0 \$126,79 0048 Administrative Assistant III 16 2.0 \$91,759 3.0 \$143,38 0975 Clerk V 13 4.0 \$162,399 3.0 \$136,67 907 Clerk V 11 1.0 \$36,706 1.0 \$39,19 908 ETHICS AND FINANCIAL DISCLOSURE 11 1.0 \$36,674 1.0 \$91,06 907 Clerk V 13 1.0 \$86,674 1.0 \$91,06 908 Stenographer V 13 1.0 \$86,674 1.0 \$91,06 909 Clerk V 11 1.0 \$35,987 1.0 \$38,67 907 Clerk V 13 1.0 \$41,005 1.0 \$38,67 909 Map Division Supervisor III 2 1.0 \$86,674 1.0	01	CLERK OF THE BOARD - 1101204					
0000	0549	Chief of Administrative Services	24	1.0	\$89,467	1.0	\$93,994
0048 Administralive Assistant III 16 2.0 \$91,759 3.0 \$143,38 0047 Administralive Assistant II 14 2.0 \$87,756 2.0 \$96,13 0907 Esterographer V 13 4.0 \$162,359 3.0 \$136,67 0907 Clek V 10 \$37,00 10 \$37,00 Other V 10 \$36,00 10 \$39,19 Other V 10 \$36,00 10 \$39,19 Other V 10 \$36,00 10 \$39,19 Other V \$3 \$0 \$66,674 1.0 \$91,06 907 Clek V 13 \$1 \$41,05 1.0 \$43,66 909 Clek V 13 \$1 \$41,05 1.0 \$43,66 907 Map Division Supervisor III 22 1.0 \$86,674 1.0 \$91,66 905 Administralive Assistant V 21 1.0 \$86,674 1.0 \$91,66 906 Map Division Supervisor III 22 1.0							\$90,566
0047 Administrative Assistant II 14 2.0 \$87,756 2.0 \$96,13 0936 Stenographer V 13 4.0 \$162,359 3.0 \$136,67 0907 Clerk V 10 10 \$36,705 1.0 \$3919 15 ETHICS AND FINANCIAL DISCLOSURE 15 ETHICS AND FINANCIAL DISCLOSURE - 1101205 076 Administrative Assistant To County Clerk II 22 1.0 \$86,674 1.0 \$91,06 0970 Clerk V 13 1.0 \$41,405 1.0 \$91,06 0970 Total VIVISION 10 \$35,987 1.0 \$38,674 0970 Map Division Supervisor III 22 1.0 \$86,674 1.0 \$91,06 0970 Map Invision Supervisor III 22 1.0 \$86,674 1.0 \$91,06 0970 Map Division Supervisor III 22 1.0 \$86,674 1.0 \$91,06 0970 Map Division Supervisor III 22 1.0 \$86,674 1.0 \$91,06 0970 Map Division Supervisor III 16 2.0 \$98,042 1.0 \$91,06 0970 Map Division Supervisor III 16 2.0 \$98,042 1.0 \$95,06 0970 Map Division Supervisor III 16 2.0 \$98,042 1.0							
1998 Stenographer V 13							
1							
13.0 \$674,337 13.0 \$726,75							
ETHICS AND FINANCIAL DISCLOSURE 01 ETHICS AND FINANCIAL DISCLOSURE - 1101205 07 Administrative Assistant To County Clerk II 22 1.0 \$86,674 1.0 \$91,06 0936 Stenographer V 13 1.0 \$41,405 1.0 \$44,76 0907 Clerk V 1 1.0 355,987 1.0 \$88,67 06 MAP DIVISION 07 MAP SECTION - 1101206 2269 Map Division Supervisor III 22 1.0 \$86,674 1.0 \$91,06 0051 Administrative Assistant V 20 1.0 \$86,674 1.0 \$91,06 0051 Administrative Assistant III 18 1.0 \$56,067 1.0 \$60,01 0404 Administrative Assistant III 14 2.0 \$89,854 1.0 \$48,67 047 Administrative Assistant III 14 2.0 \$89,854 1.0 \$40,00 047 Administrative Assistant III 14 2.0 \$89,854 1.0 \$40,00 0404 Administrative Assistant II 1	0707	CIGIA V	11				
THICS AND FINANCIAL DISCLOSURE - 1101205 0076 Administrative Assistant To County Clerk II 22 1.0 \$86,674 1.0 \$91,06 0936 Stenographer V 13 1.0 \$41,405 1.0 \$44,76 0907 Clerk V 11 1.0 \$35,987 1.0 \$38,67 06 MAP DIVISION 8 86,674 1.0 \$91,06 226 Map Division Supervisor III 22 1.0 \$86,674 1.0 \$91,06 051 Administrative Assistant V 20 1.0 \$68,674 1.0 \$91,06 052 Administrative Assistant III 16 2.0 \$98,042 1.0 \$52,20 037 Tax Examiner V 15 1.0 \$46,826 1.0 \$48,67 047 Administrative Assistant III 14 2.0 \$98,042 1.0 \$48,67 047 Administrative Assistant III 14 2.0 \$89,854 1.0 \$44,39 047 Administrative Assistant III 14 2.0 \$89,854 1.0 \$44,39 047 Accounting Exprise V 13 1.0 \$40,373 1.0 \$44,39	05 ET	THICS AND FINANCIAL DISCLOSURE		13.0	\$6/4,33/	13.0	\$/20,/53
Marinistrative Assistant To County Clerk II 22 1.0 \$86.674 1.0 \$91.06 Stenographer V 13 1.0 \$41.405 1.0 \$44.76 907 Clerk V 11 1.0 \$35.987 1.0 \$38.674 908 Mary Division V 11 1.0 \$35.987 1.0 \$38.674 908 Mary Division Supervisor III 22 1.0 \$86.674 1.0 \$91.06 909 Mary Division Supervisor III 22 1.0 \$86.674 1.0 \$91.06 909 Mary Division Supervisor III 22 1.0 \$86.674 1.0 \$91.06 909 Administrative Assistant V 20 1.0 \$68.160 1.0 \$71.67 909 Administrative Assistant III 16 2.0 \$98.042 1.0 \$85.20 909 Administrative Assistant III 14 2.0 \$89.854 1.0 \$80.00 909 Administrative Assistant II 14 2.0 \$89.854 1.0 \$80.00 909 Administrative Assistant II 16 \$1.0 \$40.373 1.0 \$44.38 909 Administrative Assistant II 16 \$1.0 \$39.083 1.0 \$44.38 909 Administrative Assistant II \$1.0 \$39.083 1.0 \$44.39 909 Administrative Assistant II \$1.0 \$39.083 1.0 \$44.70 909 Accounting Division \$1.0 \$1.0 \$1.0 909 Accounting Section - 1101207 \$1.0 \$1.0 \$1.0 909 Administrative Assistant IV \$1.0 \$1.0 \$1.0 909 Administrative Assistant II \$1.0 \$1.0 \$1.0 909 Accounting Section - 1101207 \$1.0 \$1.0 \$1.0 909 Administrative Assistant IV \$1.0 \$1.0 \$1.0 909 Administrative Assistant IV \$1.0 \$1.0 909 Administrative Assistant IV \$1.0 \$1.0 909 Accounting Section - 1101207 \$1.0 \$1.0 909 Administrative Assistant IV \$1.0 \$1.0 900 Administrative Assistant IV \$1.0 \$1.0 9							
100			22	1.0	\$86,674	1.0	\$91,061
0907 Clerk V 1 1.0 \$35,987 1.0 \$38,67 06 MAP DIVISION 01 MAP SECTION - 1101206 30 \$164,066 3.0 \$174,49 2269 Map Division Supervisor III 22 1.0 \$86,674 1.0 \$91,06 0051 Administrative Assistant IV 20 1.0 \$68,160 1.0 \$71,67 0052 Administrative Assistant III 16 2.0 \$98,042 1.0 \$52,20 0370 Tax Examiner V 15 1.0 \$46,826 1.0 \$48,67 0936 Stenographer V 13 1.0 \$40,373 1.0 \$44,39 226 Draftsman II 1 2 39,983 1.0 \$41,70 0936 Stenographer V 13 1.0 \$39,083 1.0 \$41,70 07 ACCUNTING DIVISION 1 2 2 1.0 \$52,507 8.0 \$45,97 050 Administrative Assistant IV 18 1.0 \$58,249 1.0 \$41,70 1 ACCUNTING SECTION - 1101207 1.0		· ·					\$44,762
Name	0907	* '	11	1.0		1.0	\$38,673
MAP SECTION - 1101206 2269 Map Division Supervisor III 22 1.0 \$86,674 1.0 \$91,06 0051 Administrative Assistant V 20 1.0 \$68,160 1.0 \$71,67 0050 Administrative Assistant IV 18 1.0 \$56,067 1.0 \$60,01 0048 Administrative Assistant III 16 2.0 \$98,042 1.0 \$52,20 0370 Tax Examiner V 15 1.0 \$46,826 1.0 \$48,67 0047 Administrative Assistant II 14 2.0 \$89,854 1.0 \$50,06 0936 Stenographer V 13 1.0 \$40,373 1.0 \$44,39 2263 Draftsman II 12 1.0 \$39,083 1.0 \$41,70 O7 ACCOUNTING DIVISION 01 ACCOUNTING SECTION - 1101207 0050 Administrative Assistant IV 18 1.0 \$58,249 1.0 \$61,19				3.0	\$164,066	3.0	\$174,496
2269 Map Division Supervisor III 22 1.0 \$86,674 1.0 \$91,06 0051 Administrative Assistant V 20 1.0 \$68,160 1.0 \$71,67 0050 Administrative Assistant IV 18 1.0 \$56,067 1.0 \$60,01 0048 Administrative Assistant III 16 2.0 \$98,042 1.0 \$52,20 0370 Tax Examiner V 15 1.0 \$46,826 1.0 \$48,67 0047 Administrative Assistant II 14 2.0 \$89,854 1.0 \$50,06 0936 Stenographer V 13 1.0 \$40,373 1.0 \$44,39 2263 Draftsman II 12 1.0 \$39,083 1.0 \$41,70 O7 ACCOUNTING DIVISION O1 ACCOUNTING SECTION - 1101207 0050 Administrative Assistant IV 18 1.0 \$58,249 1.0 \$61,19	06 M	AP DIVISION					
0051 Administrative Assistant V 20 1.0 \$68,160 1.0 \$71,67 0050 Administrative Assistant IV 18 1.0 \$56,067 1.0 \$60,01 0048 Administrative Assistant III 16 2.0 \$98,042 1.0 \$52,20 0370 Tax Examiner V 15 1.0 \$46,826 1.0 \$48,67 0047 Administrative Assistant II 14 2.0 \$89,854 1.0 \$50,06 0936 Stenographer V 13 1.0 \$40,373 1.0 \$44,39 2263 Draftsman II 12 1.0 \$39,083 1.0 \$41,70 O7 ACCOUNTING DIVISION 01 ACCOUNTING SECTION - 1101207 18 1.0 \$58,249 1.0 \$61,19	01	MAP SECTION - 1101206					
0050 Administrative Assistant IV 18 1.0 \$56,067 1.0 \$60,01 0048 Administrative Assistant III 16 2.0 \$98,042 1.0 \$52,20 0370 Tax Examiner V 15 1.0 \$46,826 1.0 \$48,67 0047 Administrative Assistant II 14 2.0 \$89,854 1.0 \$50,06 0936 Stenographer V 13 1.0 \$40,373 1.0 \$44,39 2263 Draftsman II 12 1.0 \$39,083 1.0 \$41,70 O7 ACCOUNTING DIVISION 01 ACCOUNTING SECTION - 1101207 0050 Administrative Assistant IV 18 1.0 \$58,249 1.0 \$61,19	2269	Map Division Supervisor III	22	1.0	\$86,674	1.0	\$91,061
0048 Administrative Assistant III 16 2.0 \$98,042 1.0 \$52,20 0370 Tax Examiner V 15 1.0 \$46,826 1.0 \$48,67 0047 Administrative Assistant II 14 2.0 \$89,854 1.0 \$50,06 0936 Stenographer V 13 1.0 \$40,373 1.0 \$44,39 2263 Draftsman II 12 1.0 \$39,083 1.0 \$41,70 O7 ACCOUNTING DIVISION 01 ACCOUNTING SECTION - 1101207 18 1.0 \$58,249 1.0 \$61,19							\$71,673
0370 Tax Examiner V 15 1.0 \$46,826 1.0 \$48,67 0047 Administrative Assistant II 14 2.0 \$89,854 1.0 \$50,06 0936 Stenographer V 13 1.0 \$40,373 1.0 \$44,39 2263 Draftsman II 12 1.0 \$39,083 1.0 \$41,70 OT ACCOUNTING DIVISION 01 ACCOUNTING SECTION - 1101207 0050 Administrative Assistant IV 18 1.0 \$58,249 1.0 \$61,19							\$60,011
0047 Administrative Assistant II 14 2.0 \$89,854 1.0 \$50,06 0936 Stenographer V 13 1.0 \$40,373 1.0 \$44,39 2263 Draftsman II 12 1.0 \$39,083 1.0 \$41,70 07 ACCOUNTING DIVISION 01 ACCOUNTING SECTION - 1101207 0050 Administrative Assistant IV 18 1.0 \$58,249 1.0 \$61,19							
0936 Stenographer V 13 1.0 \$40,373 1.0 \$44,39 2263 Draftsman II 12 1.0 \$39,083 1.0 \$41,70 10.0 \$525,079 8.0 \$459,78 OF ACCOUNTING DIVISION 01 ACCOUNTING SECTION - 1101207 0050 Administrative Assistant IV 18 1.0 \$58,249 1.0 \$61,19							
2263 Draftsman II 12 1.0 \$39,083 1.0 \$41,70 10.0 \$525,079 8.0 \$459,78 07 ACCOUNTING DIVISION 01 ACCOUNTING SECTION - 1101207 0050 Administrative Assistant IV 18 1.0 \$58,249 1.0 \$61,19							
10.0 \$525,079 8.0 \$459,78 07 ACCOUNTING DIVISION 01 ACCOUNTING SECTION - 1101207 0050 Administrative Assistant IV 18 1.0 \$58,249 1.0 \$61,19		• •					
07 ACCOUNTING DIVISION 01 ACCOUNTING SECTION - 1101207 0050 Administrative Assistant IV 18 1.0 \$58,249 1.0 \$61,19	2203	viaisiiaii il	12				
01 ACCOUNTING SECTION - 1101207 0050 Administrative Assistant IV 18 1.0 \$58,249 1.0 \$61,19	07 AC	CCOUNTING DIVISION		10.0	\$525,079	8.0	\$459,/8 <i>/</i>
0048 Administrative Assistant III 16 1.0 \$52,26	0050	Administrative Assistant IV	18	1.0	\$58,249	1.0	\$61,196
	0048	Administrative Assistant III	16			1.0	\$52,260

PERSONAL SERVICES - SUMMARY OF POSITIONS BY BUSINESS UNIT AND JOB CODE Department 110 County Clerk

			2007 APPROPRIATION		APPROVED & ADOPTED	
JOB C	CODE AND TITLE	GRADE	FTE POS.	SALARIES	FTE POS.	SALARIES
0370	Tax Examiner V	15	3.0	\$139,900	3.0	\$149,482
0047	Administrative Assistant II	14			1.0	\$47,276
0936	Stenographer V	13			1.0	\$37,374
0907	Clerk V	11	2.0	\$61,431	1.0	\$33,089
			6.0	\$259,580	8.0	\$380,677
02	TAX REDEMPTION CASHIER - 1101208			1221,222		,,,,,,,,,,,,,,,,,,,,,,,,,,,,,,,,,,,,,,,
0142	Accountant II	13	1.0	\$39,391	1.0	\$41,844
0364	Tax Examiner III	11	1.0	\$34,479	1.0	\$38,294
			2.0	\$73,870	2.0	\$80,138
03	TAX ORDER REDEMPTION CASHIER - 1101209					
0142	Accountant II	13	5.0	\$203,428	5.0	\$221,508
			5.0	\$203,428	5.0	\$221,508
05	DATA PROCESSING - 1101403					
0142	Accountant II	13	1.0	\$43,926	1.0	\$46,613
			1.0	\$43,926	1.0	\$46,613
08 BL	JREAU OF VITAL RECORDS					
	SUPERVISORY - 1101211					
0043	Administrative Assistant To County Clerk	24	1.0	\$77,070	1.0	\$80,969
0076	Administrative Assistant To County Clerk II	22	1.0	\$67,195	1.0	\$73,892
0050	Administrative Assistant IV	18	2.0	\$119,550	3.0	\$187,073
0162	Supervisor-Tax Redemption Unit	17			1.0	\$49,502
0274	Vital Statistics Section Coordinator	17	1.0	A 40 705	1.0	\$52,993
0048	Administrative Assistant III	16	1.0	\$48,795	1.0	\$55,297
0047	Administrative Assistant II	14	1.0	\$43,373	1.0	¢47.712
0936 0907	Stenographer V Clerk V	13 11	2.0 2.0	\$87,177 \$72,097	1.0 1.0	\$46,613 \$38,907
0707	CICIA V	11				
02	DOCUMENT PROCESSING - 1101212		10.0	\$515,257	10.0	\$585,246
0274	Vital Statistics Section Coordinator	17	1.0	\$56,131	1.0	\$58,971
0907	Clerk V	11	5.0	\$162,269	2.0	\$75,299
			6.0	\$218,400	3.0	\$134,270
03	CORRESPONDENCE - 1101213			1-12/112		*****
0274	Vital Statistics Section Coordinator	17	1.0	\$48,961		
3145	Vital Records Support Clerk V	15	2.0	\$79,601	1.0	\$48,431
0047	Administrative Assistant II	14	1.0	\$34,326		
0936	Stenographer V	13	2.0	\$84,498	2.0	\$90,299
0907	Clerk V	11	6.0	\$208,566	5.0	\$244,808
			12.0	\$455,952	8.0	\$383,538
04	PUBLIC SERVICE - 1101214					
0274	Vital Statistics Section Coordinator	17	2.0	\$112,262	2.0	\$117,942
0047	Administrative Assistant II	14	1.0	\$42,414	1.0	\$47,142
0936	Stenographer V	13	4.0	\$155,495	6.0	\$264,420
0907	Clerk V	11	12.0	\$395,161	10.0	\$353,022
			19.0	\$705,332	19.0	\$782,526
	NOTARY PUBLIC - 1101404					
0274	Vital Statistics Section Coordinator	17	1.0	\$54,484	1.0	\$58,971
0907	Clerk V	11	1.0	\$34,211	1.0	\$36,346
			2.0	\$88,695	2.0	\$95,317

		2007 APPROPRIATION		APPROVED & ADOPTED	
JOB CODE AND TITLE	GRADE	FTE POS.	SALARIES	FTE POS.	SALARIES
06 ASSUMED NAMES - 1101216					
0907 Clerk V	11	2.0	\$67,975	2.0	\$71,278
		2.0	\$67,975	2.0	\$71,278
07 MARRIAGE LICENSES - 1101217					
3145 Vital Records Support Clerk V	15	1.0	\$49,247	1.0	\$53,820
0936 Stenographer V	13	1.0	\$41,926	1.0	\$44,814
0907 Clerk V	11	3.0	\$99,545	3.0	\$110,459
		5.0	\$190,718	5.0	\$209,093
08 VITAL STATISTICS CASHIERS - 1101218					
3145 Vital Records Support Clerk V	15	1.0	\$43,456	1.0	\$46,114
0174 Bookkeeper IV	14	1.0	\$46,930	1.0	\$50,062
0907 Clerk V	11	3.0	\$104,681	2.0	\$77,142
		5.0	\$195,067	4.0	\$173,318
09 MAYWOOD OFFICE					
01 MAYWOOD OPERATIONS - 1101219					
0907 Clerk V	11	3.0	\$100,963	3.0	\$110,215
		3.0	\$100,963	3.0	\$110,215
10 MARKHAM OFFICE					
01 MARKHAM OPERATIONS - 1101405					
0274 Vital Statistics Section Coordinator	17	1.0	\$48,676	1.0	\$52,993
0907 Clerk V	11	3.0	\$108,001	3.0	\$115,357
		4.0	\$156,677	4.0	\$168,350
11 SKOKIE OFFICE					
01 SKOKIE OPERATIONS - 1101221					
0274 Vital Statistics Section Coordinator	17	1.0	\$54,484	1.0	\$47,290
0221 Election Field Coordinator II	12			1.0	\$39,094
0907 Clerk V	11	1.0	\$30,277	1.0	\$33,089
		2.0	\$84,761	3.0	\$119,473
12 ROLLING MEADOWS OFFICE					
01 ROLLING MEADOWS OPERATIONS - 1101222					
0274 Vital Statistics Section Coordinator	17	1.0	\$45,049	1.0	\$49,502
0907 Clerk V	11	4.0	\$138,780	3.0	\$97,485
		5.0	\$183,829	4.0	\$146,987
13 BRIDGEVIEW OFFICE					
01 BRIDGEVIEW OPERATIONS - 1101223					
0274 Vital Statistics Section Coordinator	17	1.0	\$56,131	1.0	\$58,971
0907 Clerk V	11	2.0	\$56,272		
		3.0	\$112,403	1.0	\$58,971
TOTAL BUDGETED SALARIES AND POSITIONS		177.7	\$8,012,801	164.0	\$8,047,900
TURNOVER ADJUSTMENT					(\$331,800)
OPERATING FUNDS TOTAL		177.7	\$8,012,801	164.0	\$7,716,100

		2007 Appropriation		ROVED OOPTED
GRADE	FTE POS.	SALARIES	FTE POS.	SALARIES
S	1.0	\$105,000	1.0	\$105,000
24	5.0	\$486,145	4.0	\$409,643
23	2.0	\$177,227	2.0	\$186,194
22	6.0	\$479,333	6.0	\$511,483
20	5.0	\$337,607	5.0	\$354,288
18	12.0	\$690,353	11.0	\$654,087
17	10.0	\$521,227	10.0	\$547,135
16	8.0	\$377,173	10.0	\$503,591
15	13.0	\$601,637	13.0	\$644,718
14	9.0	\$389,995	7.0	\$327,878
13	36.0	\$1,470,659	34.0	\$1,530,755
12	1.0	\$39,083	2.0	\$80,801
11	69.7	\$2,337,362	59.0	\$2,192,307
TOTAL BUDGETED SALARIES AND POSITIONS	177.7	\$8,012,801	164.0	\$8,047,900
TURNOVER ADJUSTMENT				(331,800)
OPERATING FUNDS TOTAL	177.7	\$8,012,801	164.0	\$7,716,100

ACCOUNT N	UMBER AND TITLE	2007 EXPENDITURES	07 ADJUSTED APPROPRIATION	APPROVED & ADOPTED	DIFFERENCE
PERSONAL S	SERVICES				
110 / 501010	Salaries and Wages of Regular Employees	5,110,909.88	5,692,887	6,172,200	479,313
115 / 501170	Appropriation Adjustment for Personal Services			65,000	65,000
120 / 501210	Overtime Compensation	470,107.43	499,743	804,700	304,957
129 / 501300	Salaries and Wages of Seasonal Work Employees	965,706.84	1,049,998	684,100	(365,898)
130 / 501320	Salaries and Wages of Extra Employees	18,468.70			
133 / 501360	Per Diem Personnel	474,603.25	503,976	1,486,400	982,424
170 / 501510	Mandatory Medicare Costs	88,590.23	68,782	82,200	13,418
172 / 501540	Workers' Compensation	200.00	200	200	
175 / 501590	Life Insurance Program	12,383.64	19,537	23,400	3,863
176 / 501610	Health Insurance	786,190.77	989,796	1,018,100	28,304
177 / 501640	Dental Insurance Plan	18,849.46	28,415	29,100	685
178 / 501660	Unemployment Compensation	108,717.00		55,000	55,000
179 / 501690	Vision Care Insurance	7,308.21	14,523	11,300	(3,223)
183 / 501770	Seminars for Professional Employees	2,157.90	11,121	13,200	2,079
185 / 501810	Professional and Technical Membership Fees	4,228.00	4,005	5,800	1,795
186 / 501860	Training Programs for Staff Personnel	21,992.90	15,000	15,000	
190 / 501970	Transportation and Other Travel Expenses for Employees	78,853.82	90,000	102,000	12,000
PERSONAL S	SERVICES TOTAL	\$8,169,268.03	\$8,987,983	\$10,567,700	1,579,717
	IAL SERVICES	7-7,7	72,133,133	****	1,211,111
220 / 520150	Communication Services	40,000.00	40,000	113,700	73,700
220 / 520165	For IP Addresses for Transmittal of Election Results	,	,	66,600	66,600
225 / 520260	Postage	694,660.00	694,674	1,848,300	1,153,626
228 / 520280	Delivery Services	4,432.38	10,000	10,000	1,100,000
232 / 520350	Boarding and Lodging of Non-Employees	4,001.94	10,000	10,000	
240 / 520490	Printing and Publishing	1,187,814.31	1,268,199	2,146,000	877,801
245 / 520610	Advertising For Specific Purposes	463,140.00	550,000	1,000,000	450,000
260 / 520830	Professional and Managerial Services	1,506,585.79	1,379,000	1,262,100	(116,900)
267 / 521010	Juror or Election Judge Fees	2,655,538.05	2,654,138	5,980,000	3,325,862
268 / 521030	Court Reporting, Stenographic, Transcribing, or Interpreter Services	_,,,,,,,,,,,,,,,,,,,,,,,,,,,,,,,,,,,,,,	_,,,	35,000	35,000
CONTRACTU	IAL SERVICES TOTAL	\$6,556,172.47	\$6,606,011	\$12,471,700	5,865,689
	ND MATERIALS				,,,,,,,,,,,,,,,,,,,,,,,,,,,,,,,,,,,,,,,
310 / 530010	Food Supplies	7,729.14	7,800	16,000	8,200
330 / 530160	Household, Laundry, Cleaning and Personal Care Supplies	5,009.54	15,000	15,000	0,200
350 / 530600	Office Supplies	251,618.26	248,898	380,000	131,102
353 / 530640	Books, Periodicals, Publications, Archives and Data Services	6,086.14	12,776	12,900	124
355 / 530700	Photographic and Reproduction Supplies	39,808.73	50,000	50,000	124
376 / 531630	Maint. Supplies for Election Equipment	147,878.73	150,000	119,800	(30,200)
388 / 531650	Computer Operation Supplies	224,204.20	223,000	66,600	(156,400)
	ND MATERIALS TOTAL	\$682,334.74	\$707,474	\$660,300	(47,174)
	AND MAINTENANCE	\$002,334.74	\$707,474	\$000,500	(47,174)
430 / 540110	Moving Expenses & Minor Remodeling of County Facilities	1,159,129.98	1,184,000	2,074,000	890,000
440 / 540130	Maintenance and Repair of Office Equipment	39,106.25	44,490	38,000	(6,490)
441 / 540170	Maintenance and Repair of Data Processing Equipment and Software	62,072.00	62,072	749,000	686,928
441 / 540170	County Wide Contract for Maintenance of Data Processing Equipment	02,072.00	02,072	48,400	48,400
444 / 540250	Maintenance and Repair of Automotive Equipment	1,646.30	23,980	25,200	1,220
445 / 540290	Operation of Automotive Equipment	750.00	23,700	23,200	1,220
			#1 014 F40	\$2.024./00	1 / 20 050
	AND MAINTENANCE TOTAL	\$1,262,704.53	\$1,314,542	\$2,934,600	1,620,058
CAPITAL OU		00.400.74	50.000		(50.000)
530 / 560510	Office Furnishings and Equipment	20,628.71	50,000	470.000	(50,000)
579 / 560450	Computer Equipment	1,043,459.89	1,022,500	179,000	(843,500)
CAPITAL OU		\$1,064,088.60	\$1,072,500	\$179,000	(893,500)
RENTAL AND		00.040	07.07/	04 (00	<i>t</i> = <i>s</i> = ··
630 / 550010	Rental of Office Equipment	30,318.00	27,076	21,600	(5,476)

ACCOUNT NUMBER AND TITLE	2007 EXPENDITURES	07 ADJUSTED APPROPRIATION	APPROVED & ADOPTED	DIFFERENCE
630 / 550018 County Wide Canon Photocopier Lease			20,100	20,100
634 / 550060 Rental of Automotive Equipment	58,739.58	75,616	25,700	(49,916)
660 / 550130 Rental of Facilities	303,713.36	245,625	469,500	223,875
690 / 550162 Rental and Leasing Not Otherwise Classified	(300.00)			
RENTAL AND LEASING TOTAL	\$392,470.94	\$348,317	\$536,900	188,583
CONTINGENCY				
883 / 580260 Cook County Administration	167,567.00	167,567	213,500	45,933
CONTINGENCY TOTAL	\$167,567.00	\$167,567	\$213,500	45,933
OPERATING FUNDS TOTAL	\$18,294,606.31	\$19,204,394	\$27,563,700	8,359,306
New/Replacement Capital Equipment Request - 5240583*				
530 / 560510 Office Furnishings and Equipment	20,628.71	50,000	179,000	129,000
579 / 560450 Computer Equipment	1,043,459.89	1,022,500		(1,022,500)
NEW/REPLACEMENT CAPITAL EQUIPMENT REQUEST TOTAL	\$1,064,088.60	\$1,072,500	\$179,000	(893,500)
Major Capital Equipment Request				
71520310 - COUNTY CLERK VOTING EQUIPMEN				
579 / 560450 Computer Equipment	16,584,903.50			
MAJOR CAPITAL EQUIPMENT REQUEST TOTAL	\$16,584,903.50			

^{*} FY2007 Adjusted Appropriation and Expenditures for all capital equipment accounts represent the year-end balance and accummulated charges, respectively from current and previous fiscal years.

1966 Februa Discon Supervior III 24 10 3 4 2 5 5 5 5 5 5 5 5 5					2007 Opriation		PROVED DOPTED
Page	JOB (CODE AND TITLE	GRADE	FTE POS.	SALARIES	FTE POS.	SALARIES
Section Dission Supervisor II	01 AE	DMINISTRATION					
1966 Februa Discon Supervior III 24 10 3 4 2 5 5 5 5 5 5 5 5 5	01	SUPERVISORY AND SUPPORT - 5240583					
	0037	Deputy County Clerk	24	1.0	\$114,271		
Age Control	0654	Election Division Supervisor II	24			1.0	\$79,664
Administrative Assistant To County Clerk	0655	Election Division Supervisor III	24			1.0	\$120,051
Control Procession Proces	2463	GIS Coordinator-Clerk's Office	24	1.0	\$75,829		
Mathematical Properties Mathematical Pro	0043	Administrative Assistant To County Clerk	24	4.0	\$404,494	6.0	\$626,053
1000 Programmer IV 22	0067	Executive Assistant To The Director	23	5.0	\$425,236	5.0	\$453,464
Mariestantive Assistant TO County Clerk 21 10 \$60,555 10 \$60,755	0076	Administrative Assistant To County Clerk II	22	4.0	\$303,659	5.0	\$393,129
	1108	Programmer IV	22	1.0	\$66,688		
Design D	0075	Administrative Assistant To County Clerk I	21	1.0	\$60,535	1.0	\$60,754
Mathiestrative Assistant IV 18	0051	Administrative Assistant V	20	1.8	\$127,516	2.0	\$146,724
Mathicistrative Assistant IV 18	0658	Election Judges Supervisor	20	1.0	\$54,996	1.0	\$53,883
0274 Vial Staintisics Section Coordinator 17 1.0 \$41,763 2 \$20,00 \$20,000	0050	Administrative Assistant IV	18	3.0	\$161,372	4.0	\$220,641
063 S Election Division Supervisor I 17 2.0 \$81,522 2.0 \$92,408 064 Administrative Assistant II 16 1.8 \$80,866 2.0 \$90,997 074 Administrative Assistant II 13 1.0 \$39,433 1.0 \$41,742 074 Administrative Assistant II 13 1.0 \$39,433 2.0 \$78,048 075 Electron Division Supervisor II 11 1.0 \$39,433 2.0 \$78,048 076 Electron Division Supervisor II 11 1.0 \$39,433 2.0 \$78,048 076 Electron Electron Civilia Division Supervisor II 11 1.0 \$39,433 2.0 \$51,659 077 Electro Division Supervisor II 23 1.0 \$47,592 2.0 \$61,659 178 Manager Computer Operations 23 1.0 \$91,903 \$92,802 178 Manager Computer Operations 23 1.0 \$64,904 1.0 \$64,904 178 Manager Computer Operations 23 1.0 \$64,904 1.0 \$64,904 180 Manage	3050	Administrative Assistant IV	18			1.0	\$49,269
0048 Administrative Assistant IIII 16 1.8 \$80,866 2.0 \$90,697 0047 Administrative Assistant II 14 10 \$47,424 124 Zecoulant II 13 1.0 \$393,433 2.0 \$479,020 096 Stengorpher V 13 1.0 \$394,33 2.0 \$783,085 084 Texaminer III 11 1.0 \$30,277 1.0 \$33,885 096 Stengorpher V 10 \$2,755,482 2.0 \$61,057 097 VITING DEVICE MAINTENANCE/MAREHOUSE - \$240584 \$1 \$93,027 1.0 \$92,282 1087 Recultive Assistant To The Director 23 1.0 \$97,027 \$92,282 1138 Programmer V 23 1.0 \$93,00 \$92,282 1087 Administrative Assistant II 14 1.8 \$97,30 \$92,282 1087 Administrative Assistant II 14 1.8 \$93,50 \$93,50 1088 Cells IV 10 \$93,50 \$93,50 \$93,50 \$93,50 1089 Cells IV 10 \$93,50 \$93,50	0274	Vital Statistics Section Coordinator	17	1.0	\$41,763		
1001 Administrative Assistant I 1 1 1 1 1 1 1 1 1	0653	Election Division Supervisor I	17	2.0	\$81,522	2.0	\$92,408
1012 Accountant	0048	Administrative Assistant III	16	1.8	\$80,866	2.0	\$90,697
0936 Stenographer V 13 1.0 \$39,433 2.0 \$78,046 0364 Tax Examiner III 11 1.0 \$30,277 1.0 \$33,088 090 Clerk IV 9 2.0 \$47,592 2.0 \$60,000 VOTING DEVICE MAINTENANCE/MAREHOUSE - \$240584 0067 Executive Assistant To The Director 23 1.0 \$91,930 1138 Manager-Computer Operations 23 1.0 \$91,930 1138 Manager-Computer Operations 23 1.0 \$91,930 1138 Manager-Computer Operations 23 1.0 \$91,930 1138 Beaction Division Supervisor I 17 1.0 \$50,448 1.0 \$64,984 1049 Administrative Assistant II 11 8.0 \$73,509 2.0 \$80,157 1.0 \$44,814 1040 Clerk IV 09 1.0 \$151,822 5.0 \$91,878,402 1054 Villa Statistics Section Coordinator I 10 \$86,616 1.0	0047	Administrative Assistant II	14			1.0	\$47,142
0364 Tax Examiner III 1 1 30,000,000,000 10,000,000 10,000,000 10,000,000 10,000,000 10,000,000 10,000,000 10,000,000 10,000,000 10,000,000 10,000,000 10,000,000 10,000,000 10,000,000 10,000,000 10,000,000 10,000,000 10,000,000 10,000,000 10,000,000 <td< td=""><td>0142</td><td>Accountant II</td><td>13</td><td>1.0</td><td>\$39,433</td><td>1.0</td><td>\$41,970</td></td<>	0142	Accountant II	13	1.0	\$39,433	1.0	\$41,970
100 10	0936	Stenographer V	13	1.0	\$39,433	2.0	\$78,045
	0364	Tax Examiner III	11	1.0	\$30,277	1.0	\$33,089
Note Page	0906	Clerk IV	09	2.0	\$47,592	2.0	\$61,057
100 \$92,802				32.6	\$2,155,482	38.0	\$2,648,040
1138 Manager-Computer Operations 23	02	VOTING DEVICE MAINTENANCE/WAREHOUSE - 5240584					
1108 Programmer IV 22 1.0 \$64,984 1.0 \$64,984 1.0 \$64,984 1.0 \$64,984 1.0 \$64,984 1.0 \$64,984 1.0 \$53,452 1.0 \$64,984 1.0 \$53,452 1.0 \$64,984 1.0 \$53,452 1.0 \$64,984 1.0 \$53,452 1.0 \$64,984 1.0 \$53,452 1.0 \$64,984	0067	Executive Assistant To The Director	23			1.0	\$92,820
10653 Election Division Supervisor I 17 1.0 \$50.440 1.0 \$53.452 107 Administrative Assistant II 14 1.8 \$73.509 2.0 \$83.952 108 Stenographer V 13 2.0 \$86.157 1.0 \$44.814 108 Administrative Assistant I 12 4.0 \$151.822 5.0 \$178.346 107 Clerk V 11 8.0 \$253.590 8.0 \$280.815 108 \$772.432 2.3 \$904.277 108 \$772.432 2.3 \$904.277 109 \$18.8 \$772.432 2.3 \$904.277 109 \$18.8 \$772.432 2.3 \$904.277 109 \$18.8 \$772.432 2.3 \$904.277 109 \$18.8 \$772.432 2.3 \$904.277 109 \$18.8 \$772.432 2.3 \$904.277 109 \$18.8 \$772.432 2.3 \$904.277 109 \$18.8 \$772.432 2.3 \$904.277 109 \$18.8 \$772.432 2.3 \$904.277 109 \$18.8 \$772.432 2.3 \$904.277 109 \$18.8 \$772.432 2.3 \$904.277 109 \$18.8 \$772.432 2.3 \$904.277 109 \$18.8 \$772.432 2.3 \$904.277 109 \$18.8 \$772.432 2.3 \$904.277 109 \$18.8 \$772.432 2.3 \$904.277 109 \$18.8 \$772.432 2.3 \$904.277 109 \$18.8 \$772.432 2.3 \$904.277 109 \$18.8 \$772.432 2.3 \$904.277 109 \$18.8 \$772.432 2.3 \$904.277 109 \$19.9986 2.0 \$140.586 2.0 \$148.165 109 \$10.9 \$1.0 \$1.0 \$1.0 \$1.0 \$1.0 109 \$1.0 \$1.0 \$1.0 \$1.0 \$1.0 \$1.0 109 \$1.0 \$1.0 \$1.0 \$1.0 \$1.0 \$1.0 109 \$1.0 \$1.0 \$1.0 \$1.0 \$1.0 \$1.0 \$1.0 109 \$1.0 \$1.0 \$1.0 \$1.0 \$1.0 \$1.0 \$1.0 \$1.0 109 \$1.0 \$1	1138	Manager-Computer Operations	23	1.0	\$91,930		
0047 Administrative Assistant II 14 1.8 \$73,509 2.0 \$83,952 0936 Stenographer V 13 2.0 \$86,157 1.0 \$44,814 0046 Administrative Assistant I 12 4.0 \$151,822 5.0 \$178,340 0907 Clerk V 11 8.0 \$253,590 8.0 \$280,815 0908 Clerk IV 09 18.8 \$772,432 23.0 \$904,277 03 VOTER REGISTRATION - \$240103 86,616 1.0 \$90,996 0274 Vilal Statistics Section Coordinator 17 1.0 \$53,970 0653 Election Division Supervisor I 24 1.0 \$86,616 1.0 \$57,167 0653 Election Division Supervisor I 17 1.0 \$53,970 1.0 \$57,167 0652 Election Division Supervisor I 17 1.0 \$53,970 1.0 \$57,167 052 CONDUCT OF ELECTIONS 1 1 48,985 1.0 \$52,266 0936 Stenographer V 13 2.0 \$145,516	1108	Programmer IV	22	1.0	\$64,984	1.0	\$64,984
0936 Stenographer V 13 2.0 \$86,157 1.0 \$44,814 0046 Administrative Assistant I 12 4.0 \$151,822 5.0 \$178,340 0907 Clerk V 11 8.0 \$253,590 8.0 \$280,815 0906 Clerk IV 09 18.8 \$772,432 23.0 \$904,277 03 VOTER REGISTRATION - 5240103 24 1.0 \$86,616 1.0 \$90,995 0274 Vital Statistics Section Coordinator 17 1.0 \$53,970 1.0 \$57,167 0653 Election Division Supervisor I 17 1.0 \$53,970 1.0 \$57,167 0653 Election Division Supervisor I 17 1.0 \$53,970 1.0 \$57,167 0654 Election Division Supervisor I 17 1.0 \$53,970 1.0 \$57,167 0655 Election Division Supervisor I 17 1.0 \$53,970 1.0 \$57,167 0656 Election Division Supervisor I 17 1.0 \$53,970 1.0 \$52,266 050 Election Machistrative Assistant III 16 1.0 \$48,985 1.0 \$52,266 0	0653	Election Division Supervisor I	17	1.0	\$50,440	1.0	\$53,452
10046 Administrative Assistant 12 4.0 \$151,822 5.0 \$178,340 10090 Clerk V 11 8.0 \$253,590 8.0 \$280,815 10090 Clerk IV 19 18.8 \$772,432 23.0 \$904,277 10090 18.8 \$772,432 23.0 \$904,277 10090 18.8 \$772,432 23.0 \$904,277 10090 18.8 \$772,432 23.0 \$904,277 10090 18.8 \$772,432 23.0 \$904,277 10090 18.8 \$772,432 23.0 \$904,277 10090 18.8 \$6,616 1.0 \$90,998 10090 19090 19090 19090 19090 10090 19090 19090 19090 19090 10090 19090 19090 19090 19090 10090 19090 19090 19090 19090 10090 19090 19090 19090 19090 10090 19090 19090 19090 19090 10090 19090 19090 19090 19090 10090 19090 19090 19090 19090 10090 19090 19090 19090 19090 10090	0047	Administrative Assistant II	14	1.8	\$73,509	2.0	\$83,952
10007 Clerk V 11 8.0 \$253,590 8.0 \$280,818 \$200,81	0936	Stenographer V	13	2.0	\$86,157	1.0	\$44,814
18.8 18.772,432 23.0 18.7 18	0046	Administrative Assistant I	12	4.0	\$151,822	5.0	\$178,340
18.8 \$772,432 23.0 \$904,277	0907	Clerk V	11	8.0	\$253,590	8.0	\$280,815
10 10 10 10 10 10 10 10	0906	Clerk IV	09			4.0	\$105,100
0654 Election Division Supervisor II 24 1.0 \$86,616 1.0 \$90,998 0274 Vital Statistics Section Coordinator 17 1.0 \$53,970 1.0 \$57,167 0653 Election Division Supervisor I 17 1.0 \$57,167 2.0 \$140,586 2.0 \$148,165 02 CONDUCT OF ELECTIONS ELECTION AND REGISTRATION SITES - 5240201 0048 Administrative Assistant III 16 1.0 \$48,985 1.0 \$52,260 0936 Stenographer V 13 2.0 \$81,474 2.0 \$89,183 0221 Election Field Coordinator II 12 4.0 \$154,516 4.0 \$155,566 02 ELECTION JUDGES - 5240202 0047 Administrative Assistant II 14 1.0 \$47,175 1.0 \$50,062 0936 Stenographer V 13 2.0 \$82,027 2.0 \$87,085				18.8	\$772,432	23.0	\$904,277
0274 Vital Statistics Section Coordinator 17 1.0 \$53,970 0653 Election Division Supervisor I 17 1.0 \$57,167 02 CONDUCT OF ELECTIONS 2.0 \$140,586 2.0 \$148,165 02 CONDUCT OF ELECTIONS URLECTION AND REGISTRATION SITES - 5240201 0048 Administrative Assistant III 16 1.0 \$48,985 1.0 \$52,260 0021 Election Field Coordinator II 12 4.0 \$154,516 4.0 \$155,566 02 ELECTION JUDGES - 5240202 7.0 \$284,975 7.0 \$297,009 024 Administrative Assistant II 14 1.0 \$47,175 1.0 \$50,062 0936 Stenographer V 13 2.0 \$82,027 2.0 \$87,089	03	VOTER REGISTRATION - 5240103					
10 \$57,167 10	0654	Election Division Supervisor II	24	1.0	\$86,616	1.0	\$90,998
2.0 \$140,586 2.0 \$148,165	0274	Vital Statistics Section Coordinator	17	1.0	\$53,970		
02 CONDUCT OF ELECTIONS 01 ELECTION AND REGISTRATION SITES - 5240201 0048 Administrative Assistant III 16 1.0 \$48,985 1.0 \$52,260 0936 Stenographer V 13 2.0 \$81,474 2.0 \$89,183 0221 Election Field Coordinator II 12 4.0 \$154,516 4.0 \$155,566 7.0 \$284,975 7.0 \$297,009 02 ELECTION JUDGES - 5240202 0047 Administrative Assistant II 14 1.0 \$47,175 1.0 \$50,062 0936 Stenographer V 13 2.0 \$82,027 2.0 \$87,089	0653	Election Division Supervisor I	17			1.0	\$57,167
01 ELECTION AND REGISTRATION SITES - 5240201 0048 Administrative Assistant III 16 1.0 \$48,985 1.0 \$52,260 0936 Stenographer V 13 2.0 \$81,474 2.0 \$89,183 021 Election Field Coordinator II 12 4.0 \$154,516 4.0 \$155,566 7.0 \$284,975 7.0 \$297,009 02 ELECTION JUDGES - 5240202 0047 Administrative Assistant II 14 1.0 \$47,175 1.0 \$50,062 0936 Stenographer V 13 2.0 \$82,027 2.0 \$87,089				2.0	\$140,586	2.0	\$148,165
0048 Administrative Assistant III 16 1.0 \$48,985 1.0 \$52,260 0936 Stenographer V 13 2.0 \$81,474 2.0 \$89,183 021 Election Field Coordinator II 12 4.0 \$154,516 4.0 \$155,566 7.0 \$284,975 7.0 \$297,009 02 ELECTION JUDGES - 5240202 0047 Administrative Assistant II 14 1.0 \$47,175 1.0 \$50,062 0936 Stenographer V 13 2.0 \$82,027 2.0 \$87,089	02 CC	ONDUCT OF ELECTIONS					
0936 Stenographer V 13 2.0 \$81,474 2.0 \$89,183 0221 Election Field Coordinator II 12 4.0 \$154,516 4.0 \$155,566 7.0 \$284,975 7.0 \$297,009 02 ELECTION JUDGES - 5240202 0047 Administrative Assistant II 14 1.0 \$47,175 1.0 \$50,062 0936 Stenographer V 13 2.0 \$82,027 2.0 \$87,089	01	ELECTION AND REGISTRATION SITES - 5240201					
0221 Election Field Coordinator II 12 4.0 \$154,516 4.0 \$155,566 7.0 \$284,975 7.0 \$297,009 02 ELECTION JUDGES - 5240202 0047 Administrative Assistant II 14 1.0 \$47,175 1.0 \$50,062 0936 Stenographer V 13 2.0 \$82,027 2.0 \$87,089	0048	Administrative Assistant III	16	1.0	\$48,985	1.0	\$52,260
7.0 \$284,975 7.0 \$297,009 02 ELECTION JUDGES - 5240202 0047 Administrative Assistant II 14 1.0 \$47,175 1.0 \$50,062 0936 Stenographer V 13 2.0 \$82,027 2.0 \$87,089	0936	Stenographer V	13	2.0	\$81,474	2.0	\$89,183
BECTION JUDGES - 5240202 0047 Administrative Assistant II 14 1.0 \$47,175 1.0 \$50,062 0936 Stenographer V 13 2.0 \$82,027 2.0 \$87,089	0221	Election Field Coordinator II	12	4.0	\$154,516	4.0	\$155,566
0047 Administrative Assistant II 14 1.0 \$47,175 1.0 \$50,062 0936 Stenographer V 13 2.0 \$82,027 2.0 \$87,089				7.0	\$284,975	7.0	\$297,009
0936 Stenographer V 13 2.0 \$82,027 2.0 \$87,089	02	ELECTION JUDGES - 5240202					
	0047	Administrative Assistant II	14	1.0	\$47,175	1.0	\$50,062
0907 Clerk V 11 5.0 \$167,236 5.0 \$182,013	0936	Stenographer V	13	2.0	\$82,027	2.0	\$87,089
	0907	Clerk V	11	5.0	\$167,236	5.0	\$182,013

			2007 APPROPRIATION		APPROVED & ADOPTED	
JOB (CODE AND TITLE	GRADE	FTE POS.	SALARIES	FTE POS.	SALARIES
			8.0	\$296,438	8.0	\$319,164
03	ABSENTEE VOTING - 5240203					
0653	Election Division Supervisor I	17	1.0	\$56,131	1.0	\$58,971
3144	Election Support Clerk V	15	1.0	\$49,247	1.0	\$52,260
0907	Clerk V	11	2.0	\$73,857	2.0	\$79,472
0906	Clerk IV	09	1.0	\$33,345	1.0	\$28,993
			5.0	\$212,580	5.0	\$219,696
03 RE	GISTRATION OF VOTERS					
01	REGISTRATION OF VOTERS - 5240301					
0048	Administrative Assistant III	16	1.0	\$49,874	1.0	\$54,719
0936	Stenographer V	13	2.0	\$83,058	2.0	\$89,141
0907	Clerk V	11	1.0	\$35,987	1.0	\$38,189
			4.0	\$168,919	4.0	\$182,049
02	CHANGES IN REGISTRATION OF VOTERS - 5240302					
0067	Executive Assistant To The Director	23	1.0	\$82,119	1.0	\$88,667
0047	Administrative Assistant II	14	1.0	\$35,500	1.0	\$35,377
0907	Clerk V	11	2.0	\$72,693	2.0	\$77,142
			4.0	\$190,312	4.0	\$201,186
04 RE	ECORD PROCESSING					,
	BALLOT CONSOLIDATION - 5240401					
0051	Administrative Assistant V	20	1.0	\$66,815	1.0	\$72,194
			1.0	\$66,815	1.0	\$72,194
02	SUPPORT SERVICES - 5240402		1.0	ψ00,013	1.0	Ψ12,174
0043	Administrative Assistant To County Clerk	24	1.0	\$93,764	1.0	\$98,507
0067	Executive Assistant To The Director	23	1.0	\$87,479	1.0	\$91,905
0076	Administrative Assistant To County Clerk II	22	1.0	\$83,323	1.0	\$88,059
0075	Administrative Assistant To County Clerk I	21	1.0	\$75,977	1.0	\$80,611
0050	Administrative Assistant IV	18	1.0	\$56,067	1.0	\$59,401
0653	Election Division Supervisor I	17	2.0	\$95,493	2.0	\$102,928
0048	Administrative Assistant III	16	2.0	\$88,859	2.0	\$95,977
3145	Vital Records Support Clerk V	15	1.0	\$48,775	1.0	\$52,260
0047	Administrative Assistant II	14	1.0	\$34,326	1.0	\$37,883
0936	Stenographer V	13	1.0	\$43,926	1.0	\$46,613
0907	Clerk V	11	1.0	\$30,277	1.0	\$33,089
0906	Clerk IV	09	1.0	\$29,028	1.0	\$31,585
			14.0	\$767,294	14.0	\$818,818
03	DATA ENTRY AND VOTER VERIFICATION - 5240403					
0653	Election Division Supervisor I	17	1.0	\$55,303	1.0	\$58,971
0131	Field Auditor II	15	1.0	\$50,717	1.0	\$40,789
0936	Stenographer V	13	3.0	\$128,128	3.0	\$127,249
0907	Clerk V	11	6.0	\$205,493	10.0	\$355,286
			11.0	\$439,641	15.0	\$582,295
TOTA	L BUDGETED SALARIES AND POSITIONS		107.4	\$5,495,474	121.0	\$6,392,900
TURN	OVER ADJUSTMENT					(\$220,700)
OPER	ATING FUNDS TOTAL		107.4	\$5,495,474	121.0	\$6,172,200
						,

		2007 Priation		PROVED DOPTED
GRADE	FTE POS.	SALARIES	FTE POS.	SALARIES
24	8.0	\$774,974	10.0	\$1,015,273
23	8.0	\$686,764	8.0	\$726,856
22	7.0	\$518,654	7.0	\$546,172
21	2.0	\$136,512	2.0	\$141,365
20	3.8	\$249,327	4.0	\$272,801
18	4.0	\$217,439	6.0	\$329,311
17	9.0	\$434,622	8.0	\$423,897
16	5.8	\$268,584	6.0	\$293,653
15	3.0	\$148,739	3.0	\$145,309
14	4.8	\$190,510	6.0	\$254,416
13	14.0	\$583,636	14.0	\$604,104
12	8.0	\$306,338	9.0	\$333,906
11	26.0	\$869,410	30.0	\$1,079,095
09	4.0	\$109,965	8.0	\$226,735
TOTAL BUDGETED SALARIES AND POSITIONS	107.4	\$5,495,474	121.0	\$6,392,900
TURNOVER ADJUSTMENT				(220,700)
OPERATING FUNDS TOTAL	107.4	\$5,495,474	121.0	\$6,172,200

Department 533 County Clerk - Automation Fund

ACCOUNT NUMBER AND TITLE	2007 EXPENDITURES	07 ADJUSTED APPROPRIATION	APPROVED & ADOPTED	DIFFERENCE
PERSONAL SERVICES				
110 / 501010 Salaries and Wages of Regular Employees	554,449.91	590,346	585,800	(4,546)
115 / 501170 Appropriation Adjustment for Personal Services			6,600	6,600
120 / 501210 Overtime Compensation	1,889.25	6,222	50,000	43,778
124 / 501250 Employee Health Insurance Allotment	800.00	1,600		(1,600)
135 / 501380 Salaries and Wages of ERI Employees	590.00			
170 / 501510 Mandatory Medicare Costs	8,490.68	8,195	8,500	305
175 / 501590 Life Insurance Program	1,506.05	1,891	2,200	309
176 / 501610 Health Insurance	109,153.01	150,251	85,200	(65,051)
177 / 501640 Dental Insurance Plan	2,318.65	4,534	2,600	(1,934)
178 / 501660 Unemployment Compensation	686.00		3,000	3,000
179 / 501690 Vision Care Insurance	725.26	2,115	1,000	(1,115)
186 / 501860 Training Programs for Staff Personnel	3,840.00	4,100	6,900	2,800
PERSONAL SERVICES TOTAL	\$684,448.81	\$769,254	\$751,800	(17,454)
CONTRACTUAL SERVICES				
220 / 520150 Communication Services	2,366.00	2,366		(2,366)
240 / 520490 Printing and Publishing	24,775.00	30,000	40,000	10,000
260 / 520830 Professional and Managerial Services	79,795.00	101,600	391,100	289,500
CONTRACTUAL SERVICES TOTAL	\$106,936.00	\$133,966	\$431,100	297,134
SUPPLIES AND MATERIALS				
350 / 530600 Office Supplies	19,633.96	20,000	45,000	25,000
388 / 531650 Computer Operation Supplies	66,296.70	72,500	58,000	(14,500)
SUPPLIES AND MATERIALS TOTAL	\$85,930.66	\$92,500	\$103,000	10,500
OPERATION AND MAINTENANCE				
441 / 540170 Maintenance and Repair of Data Processing Equipment and Software	38,776.00	83,703	10,000	(73,703)
441 / 540172 County Wide Contract for Maintenance of Data Processing Equipment			20,200	20,200
OPERATION AND MAINTENANCE TOTAL	\$38,776.00	\$83,703	\$30,200	(53,503)
CAPITAL OUTLAY				
579 / 560450 Computer Equipment	49,440.00	115,000	85,000	(30,000)
CAPITAL OUTLAY TOTAL	\$49,440.00	\$115,000	\$85,000	(30,000)
RENTAL AND LEASING				
630 / 550010 Rental of Office Equipment	29,829.00	59,658		(59,658)
630 / 550018 County Wide Canon Photocopier Lease			26,200	26,200
660 / 550130 Rental of Facilities	56,925.00	75,000		(75,000)
RENTAL AND LEASING TOTAL	\$86,754.00	\$134,658	\$26,200	(108,458)
CONTINGENCY				
883 / 580260 Cook County Administration	53,049.00	53,049	48,600	(4,449)
CONTINGENCY TOTAL	\$53,049.00	\$53,049	\$48,600	(4,449)
OPERATING FUNDS TOTAL	\$1,105,334.47	\$1,382,130	\$1,475,900	93,770
New/Replacement Capital Equipment Request - 5331454*				
579 / 560450 Computer Equipment	49,440.00	115,000		(115,000)
NEW/REPLACEMENT CAPITAL EQUIPMENT REQUEST TOTAL	\$49,440.00	\$115,000		(115,000)

^{*} FY2007 Adjusted Appropriation and Expenditures for all capital equipment accounts represent the year-end balance and accummulated charges, respectively from current and previous fiscal years.

Department 533 County Clerk - Automation Fund

			2007 OPRIATION		PROVED DOPTED
JOB CODE AND TITLE	GRADE	FTE POS.	SALARIES	FTE POS.	SALARIES
01 ADMINISTRATION					
01 ADMINISTRATION AND CLERICAL - 5331454					
0067 Executive Assistant To The Director	23			1.0	\$78,652
1135 Project Leader- Data Systems	22		\$1		
0050 Administrative Assistant IV	18	4.0	\$208,837	4.0	\$225,583
0936 Stenographer V	13	1.5	\$60,549	1.0	\$42,131
0364 Tax Examiner III	11	1.0	\$28,453	1.0	\$30,864
0907 Clerk V	11	2.0	\$64,916	2.0	\$71,506
0906 Clerk IV	09	3.5	\$103,256	2.0	\$60,647
		12.0	\$466,012	11.0	\$509,383
02 VITAL STATISTICS					
01 SUBURBAN OFFICES - 5331457					
0907 Clerk V	11	2.0	\$71,931	2.0	\$76,378
0906 Clerk IV	09	1.0	\$26,602		
		3.0	\$98,533	2.0	\$76,378
TOTAL BUDGETED SALARIES AND POSITIONS		15.0	\$564,545	13.0	\$585,800
TURNOVER ADJUSTMENT					
OPERATING FUNDS TOTAL		15.0	\$564,545	13.0	\$585,800

Department 533 County Clerk - Automation Fund

		2007 PRIATION	APPROVED & ADOPTED	
GRADE	FTE POS.	SALARIES	FTE POS.	SALARIES
23			1.0	\$78,652
22		\$1		
18	4.0	\$208,837	4.0	\$225,583
13	1.5	\$60,549	1.0	\$42,131
11	5.0	\$165,300	5.0	\$178,748
09	4.5	\$129,858	2.0	\$60,647
TOTAL BUDGETED SALARIES AND POSITIONS	15.0	\$564,545	13.0	\$585,800
TURNOVER ADJUSTMENT				
OPERATING FUNDS TOTAL	15.0	\$564,545	13.0	\$585,800

SECTION CONTENTS

Department Narrative Department Budget

- -- Distribution by Appropriation Classification
 -- Personal Services, Summary of Positions
 -- Summary of Positions by Grade

Grant Summary Grant Budget(s)

130 - Recorder of Deeds	R -1
527 - County Recorder Document Storage System Fund	R-9

130 RECORDER OF DEEDS

http://www.co.cook.il.us

OVERVIEW

DEPARTMENT MISSION

To record land records information, maintain a historical data base, store archive copies and make data available for public/private viewing by visiting the office or visiting the Recorders website @ ccrd.info

GOALS AND OBJECTIVES

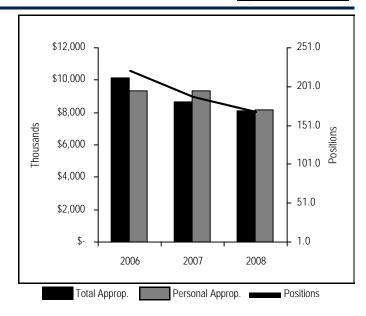
- The Recorder will serve on the Illinois Uniform Real Property Electronic Recording Commission so as to adopt and publish standards that will reflect state wide standards in electronic recording.
- Upon the completion of an on going backdata conversion project, the office will add an additional fifteen (15) years of records to our data base. The intent is to increase the flow of information and increase revenue.

SUMMARY OF OPERATIONS

The Cook County Recorder of Deeds is responsible for accepting records, mainly land records, accessing a fee for recording the information, compiling and maintaining a data base and microfilm library of historical land records

	Appropriations (\$thousands)				
Fund Category	2006 Adopted	2007 Adopted	2008 Approved & Adopted		
General	10,149.2	8,690.2	8,100.3		
Total	10,149.2	8,690.2	8,100.3		
	Adopted	Adopted	Adopted		
FTE Positions	220.9	188.0	169.0		

 $^{^{\}star}$ Grants prior to FY2008 can be found in Tab Z of the corresponding fiscal year.



MAJOR ACCOMPLISHMENTS

- Installed a customized Cashiering, Accounting, Internet, system that operates on a Microsoft SQL server independently of the county's mainframe.
- Provided oversight for two large scale back data conversion projects that converted over thirty years of micro-film into electronic images that created the electronic /internet data base currently under management by the Recorder's Office. The first phase was completed on sight and created 20 temporary jobs, with training that resulted in portable skill set retention.
- Implimented the Task Force recommendations, pursuant to state statue the office developed the "Post Card Notification" initative. Which is designed to help homeowners combat property fraud by mailing a notice whenever a Quit Claim Deed is filed against their property
- Crated the Recorder's Property Fraud Task Force

KEY BUDGET INITIATIVES

- Increase marketing efforts to commercial customers
- Re-engineer the office network
- Explore grant options for restoration and storage of books with landmark status
- Create new revenue streams with the aide of technology

130 RECORDER OF DEEDS

http://www.co.cook.il.us

- Maintain current staffing and production levels
- Maximize staff potential with the aid of technology

STATISTICS

CRITERIA	2006	2007	2008 E
Documents Recorded	1,382,901	1,325,000	1,175,000
Tract Searches	56,343	52,500	52,500
Documents Indexed (Days)	5	5	5
Documents Reviewed	1.382.901	1.325.000	1.175.000

ACCOUNT NUMBER AND TITLE	2007 EXPENDITURES	07 ADJUSTED APPROPRIATION	APPROVED & ADOPTED	DIFFERENCE
PERSONAL SERVICES				_
110 / 501010 Salaries and Wages of Regular Employees	8,116,381.30	8,333,566	7,647,400	(686,166)
120 / 501210 Overtime Compensation	447.86	71,112		(71,112)
185 / 501810 Professional and Technical Membership Fees	1,931.00	1,960	2,000	40
PERSONAL SERVICES TOTAL	\$8,118,760.16	\$8,406,638	\$7,649,400	(757,238)
CONTRACTUAL SERVICES				
214 / 520030 Armored Car Service	31,360.00	31,360	50,000	18,640
225 / 520260 Postage	130,595.95	127,400	160,000	32,600
242 / 520550 Surveys, Operations and Reports	39,200.00	39,200		(39,200)
246 / 520650 Imaging of Records	53,910.94	196,000		(196,000)
250 / 520730 Premiums on Fidelity, Surety Bonds and Public Liability	300.00	3,920	4,000	80
260 / 520830 Professional and Managerial Services	11,660.00	21,560	19,800	(1,760)
261 / 520890 Legal Fees Regarding Labor Matters		980	4,000	3,020
CONTRACTUAL SERVICES TOTAL	\$267,026.89	\$420,420	\$237,800	(182,620)
SUPPLIES AND MATERIALS				
350 / 530600 Office Supplies	17,261.03	20,168	45,000	24,832
353 / 530640 Books, Periodicals, Publications, Archives and Data Services	485.64	897	2,500	1,603
353 / 530675 County Wide Lexis-Nexis Contract			200	200
355 / 530700 Photographic and Reproduction Supplies	1,396.05	4,900	10,000	5,100
388 / 531650 Computer Operation Supplies	29,373.95	39,200	34,000	(5,200)
SUPPLIES AND MATERIALS TOTAL	\$48,516.67	\$65,165	\$91,700	26,535
OPERATION AND MAINTENANCE				
440 / 540130 Maintenance and Repair of Office Equipment	43,808.01	58,800	60,000	1,200
441 / 540170 Maintenance and Repair of Data Processing Equipment and Software	5,657.00	5,544		(5,544)
441 / 540172 County Wide Contract for Maintenance of Data Processing Equipment			6,600	6,600
444 / 540250 Maintenance and Repair of Automotive Equipment	6,065.73	7,450	3,000	(4,450)
445 / 540290 Operation of Automotive Equipment	422.90	2,274	10,000	7,726
OPERATION AND MAINTENANCE TOTAL	\$55,953.64	\$74,068	\$79,600	5,532
RENTAL AND LEASING				
630 / 550010 Rental of Office Equipment	27,119.00	53,329	22,000	(31,329)
630 / 550018 County Wide Canon Photocopier Lease			19,800	19,800
RENTAL AND LEASING TOTAL	\$27,119.00	\$53,329	\$41,800	(11,529)
OPERATING FUNDS TOTAL	\$8,517,376.36	\$9,019,620	\$8,100,300	(919,320)
New/Replacement Capital Equipment Request - 71700130*				, , ,
		00.000		(00,000)
521 / 560420 Institutional Equipment	12/ /01 21	80,000		(80,000)
530 / 560510 Office Furnishings and Equipment 549 / 560610 Vehicle Purchase	126,601.31 39,603.00	195,262		(195,262)
549 / 560610 Vehicle Purchase 579 / 560450 Computer Equipment	561,735.00	46,326 711,886		(46,326) (711,886)
NEW/REPLACEMENT CAPITAL EQUIPMENT REQUEST TOTAL	\$727,939.31	\$1,033,474		(1,033,474)
NEW/REPLACEMENT CAPITAL EQUIPMENT REQUEST TOTAL	\$121,939.31	\$1,055,474		(1,055,474)
Major Capital Equipment Request				
71520280 - 715 RECORDER OF DEEDS IMAGING				
579 / 560450 Computer Equipment	4,342,629.00	4,342,660		(4,342,660)
71520340 - RECORDER OF DEEDS IMAGING IV				
579 / 560450 Computer Equipment	4,656,000.00	1,125,000		(1,125,000)
71520390 - RECORDER TRACT BOOK RESTORAT	4 000 000 00			
590 / 567020 Equipment or Improvements Not Otherwise Classified	4,000,000.00			
71520410 - RECORDER-CASHIERING 579 / 560450 Computer Equipment	3,364,214.37			
579 / 560450 Computer Equipment		фг 4/7 //°		/F 4/3 // 0
MAJOR CAPITAL EQUIPMENT REQUEST TOTAL	\$16,362,843.37	\$5,467,660		(5,467,660)

^{*} FY2007 Adjusted Appropriation and Expenditures for all capital equipment accounts represent the year-end balance and accummulated charges, respectively from current and previous fiscal years.

PERSONAL SERVICES - SUMMARY OF POSITIONS BY BUSINESS UNIT AND JOB CODE Department 130 Recorder of Deeds

			2007 APPROPRIATION		APPROVED & ADOPTED	
JOB C	CODE AND TITLE	GRADE	FTE POS.	SALARIES	FTE POS.	SALARIES
01 AE	DMINISTRATIVE DIVISION					
01	EXECUTIVE - 1301154					
0014	Recorder	S	1.0	\$105,000	1.0	\$105,000
0401	Deputy Recorder	24	1.0	\$108,998	1.0	\$114,513
0406	Chief Deputy Recorder	24	1.0	\$120,000	1.0	\$126,071
0042	Administrative Assistant To County Recorder	23	2.0	\$172,408	2.0	\$181,132
0253	Business Manager III	22	1.0	\$76,174	1.0	\$82,310
0294	Administrative Analyst IV	22	1.0	\$81,424	1.0	\$86,275
0051	Administrative Assistant V	20	1.0	\$71,933	1.0	\$75,573
0292	Administrative Analyst II	19	1.0	\$63,351	1.0	\$66,831
0048	Administrative Assistant III	16	1.0	\$50,565		
			10.0	\$849,853	9.0	\$837,705
	CLERICAL - 1301155					
0047	Administrative Assistant II	14	1.0	\$37,677	1.0	\$41,523
02	ACCOUNTING 12011E/		1.0	\$37,677	1.0	\$41,523
0042	ACCOUNTING - 1301156 Administrative Assistant To County Recorder	23	1.0	\$87,479	1.0	\$92.276
0110	Director of Financial Control I	20	1.0	\$69,158	1.0	\$72,657
0144	Accountant IV	17	2.0	\$104,109	1.0	\$96,869
0141	Accountant I	11	2.0	\$71,295	2.0	\$77,038
0	, accumum,		6.0	\$332,041	5.0	\$338,840
04	PURCHASING - 1301157		0.0	ψ002,011	0.0	ψοσο,ο το
0042	Administrative Assistant To County Recorder	23	1.0	\$88,225	1.0	\$92,820
0047	Administrative Assistant II	14	1.0	\$41,721	1.0	\$44,858
0907	Clerk V	11	1.0	\$33,840	1.0	\$36,346
0906	Clerk IV	09	1.0	\$33,345	1.0	\$35,385
			4.0	\$197,131	4.0	\$209,409
05	PAYROLL - 1301158					
0042	Administrative Assistant To County Recorder	23	1.0	\$87,479	1.0	\$91,905
0051	Administrative Assistant V	20	1.0	\$63,858	1.0	\$68,272
0046	Administrative Assistant I	12	1.0	\$36,174		
			3.0	\$187,511	2.0	\$160,177
	LEGAL - 1301159					
0398	Chief Legal Advisor - Recorder of Deeds	24	1.0	\$100,000	1.0	\$105,059
0047	Administrative Assistant II	14	1.0	\$47,175	1.0	\$50,062
			2.0	\$147,175	2.0	\$155,121
	JSTOMER SERVICE DIVISION					
	SPECIAL SERVICES - 1301160					
0050	Administrative Assistant IV	18	2.0	\$113,977	2.0	\$122,515
0048	Administrative Assistant III	16	1.0	\$49,412	1.0	\$52,782
0238	Cashier III (Recorder)	13	1.0	\$43,926	1.0	\$46,613
0046	Administrative Assistant I	12	1.0	\$31,962	1.0	\$35,513
0907	Clerk V	11	1.0	\$38,183	1.0	\$40,519
0906	Clerk IV	09	6.0	\$183,947	8.0	\$257,961
02	SECURITY - 1301161		12.0	\$461,407	14.0	\$555,903
0800	Safety Inspector II	15	1.0	\$40,459	1.0	\$44,599
0007	Administrative Assistant II	14	1.0	ψ+U,437	1.0	\$44,599 \$42,826
0906	Clerk IV	09	1.0	\$26,050	1.0	\$42,620 \$28,993
5700	CICINITY	07	1.0	ΨΖŪ,ΟΟΟ	1.0	φ 2 0,773

			2007 APPROPRIATION			PROVED DOPTED
JOB (CODE AND TITLE	GRADE	FTE POS.	SALARIES	FTE POS.	SALARIES
2416	Security Officer I	09	2.0	\$57,184	2.0	\$62,028
			4.0	\$123,693	5.0	\$178,446
03 RI	ECORDING OPERATIONS DIVISION					
01	DOCUMENT MAINTENANCE - 1301162					
0401	Deputy Recorder	24	1.0	\$108,998	1.0	\$114,513
0051	Administrative Assistant V	20	1.0	\$69,679	1.0	\$73,362
0048	Administrative Assistant III	16	2.0	\$103,655	2.0	\$110,133
0143	Accountant III	15	1.0	\$48,133	1.0	\$51,732
0047	Administrative Assistant II	14	1.0	\$42,414		
0238	Cashier III (Recorder)	13	1.0	\$42,636	1.0	\$45,245
0906	Clerk IV	09	1.0	\$31,367	1.0	\$34,090
			8.0	\$446,882	7.0	\$429,075
02	DOCUMENT PRICING - 1301163					
0415	Recording Division Supervisor	22	1.0	\$71,868	1.0	\$79,152
0047	Administrative Assistant II	14	1.0	\$40,762		
0238	Cashier III (Recorder)	13	1.0	\$32,638	1.0	\$46,613
0237	Cashier II (Recorder)	12	1.0	\$39,356	1.0	\$32,336
0227	Cashier II	10	1.0	\$33,430	1.0	\$35,475
0906	Clerk IV	09	1.0	\$29,763	2.0	\$63,779
			6.0	\$247,817	6.0	\$257,355
03	CASHIERS - 1301164					
0048	Administrative Assistant III	16	1.0	\$52,094	1.0	\$54,729
0238	Cashier III (Recorder)	13	3.0	\$127,967	3.0	\$135,849
0236	Cashier I (Recorder)	11	2.0	\$71,524	2.0	\$77,606
0907	Clerk V	11	1.0	\$34,879	1.0	\$38,189
0227	Cashier II	10	1.0	\$31,937		\$29,150
0906	Clerk IV	09	1.0	\$31,038	1.0	\$33,089
			9.0	\$349,439	8.0	\$368,612
04	MAIL - 1301165					
0050	Administrative Assistant IV	18	1.0	\$52,404	1.0	\$56,610
0048	Administrative Assistant III	16	3.0	\$141,068	2.0	\$148,230
0238	Cashier III (Recorder)	13	4.0	\$171,825	3.0	\$171,735
0237	Cashier II (Recorder)	12	1.0	\$39,695		\$32,336
0907	Clerk V	11	6.0	\$224,583	6.0	\$238,370
0906	Clerk IV	09	7.0	\$208,571	6.0	\$249,691
			22.0	\$838,146	18.0	\$896,972
	PUBLIC INFORMATION/UCC - 1301166					
0907	Clerk V	11	1.0	\$37,037	1.0	\$39,312
0906	Clerk IV	09	1.0	\$32,068	1.0	\$34,029
			2.0	\$69,105	2.0	\$73,341
	TITLE EXPRESS - 1301168					
0047	Administrative Assistant II	14	2.0	\$92,969	2.0	\$98,658
0238	Cashier III (Recorder)	13	7.0	\$296,820	6.0	\$270,805
0237	Cashier II (Recorder)	12	1.0	\$39,695	1.0	\$42,123
0907	Clerk V	11	1.0	\$35,987	1.0	\$38,235
0227	Cashier II	10	2.0	\$66,860	2.0	\$63,620
0906	Clerk IV	09	2.0	\$55,482	2.0	\$61,675
			15.0	\$587,813	14.0	\$575,116

			2007 Appropriation			PROVED DOPTED
JOB (CODE AND TITLE	GRADE	FTE POS.	SALARIES	FTE POS.	SALARIES
09	DECLARATION & REVENUE STAMP REVIEW - 1301169					
0907	Clerk V	11	4.0	\$149,742	4.0	\$159,303
0906	Clerk IV	09	2.0	\$58,257	2.0	\$63,170
			6.0	\$207,999	6.0	\$222,473
10	MAPPING - 1301170					
0907	Clerk V	11	1.0	\$38,183	1.0	\$40,519
			1.0	\$38,183	1.0	\$40,519
12	REAL ESTATE INDEXING - 1301171			7527122		7 12/2 11
1128	Electronic Information Director	24	1.0	\$91,024	1.0	\$95,628
0050	Administrative Assistant IV	18	1.0	\$57,716	1.0	\$61,184
0048	Administrative Assistant III	16	1.0	\$52,094	1.0	\$54,729
0047	Administrative Assistant II	14	2.0	\$82,213	1.0	\$87,245
0561	Real Estate Indexer III	14	1.0	\$40,275		
0562	Real Estate Indexer II	13	3.0	\$128,903	3.0	\$125,122
0046	Administrative Assistant I	12	1.0	\$35,828		
0563	Real Estate Indexer I	11	16.0	\$556,056	15.0	\$581,653
0907	Clerk V	11	1.0	\$35,987		
0906	Clerk IV	09	3.0	\$85,220	1.0	\$57,860
			30.0	\$1,165,316	23.0	\$1,063,421
04 IN	FORMATION RETRIEVAL DIVISION					
01	TRACT - 1301172					
0997	Record Production Supervisor I	14	1.0	\$42,647	1.0	\$45,727
0906	Clerk IV	09	2.0	\$59,904	3.0	\$93,234
			3.0	\$102,551	4.0	\$138,961
02	DOCUMENT PROCESSING - 1301173		0.0	¥102,001		4.00 //01
0907	Clerk V	11	3.0	\$108,282	1.0	\$40,519
0227	Cashier II	10	1.0	\$34,429		*
0906	Clerk IV	09	6.0	\$174,657	4.0	\$123,468
0983	Microfilm Operator II	09			1.0	\$31,964
			10.0	\$317,368	6.0	\$195,951
03	MICROFILM REPRODUCTION - 1301174		10.0	ψ017,000	0.0	ψ170,701
0907	Clerk V	11	1.0	\$38,183		\$30,194
	Clerk IV	09	3.0	\$88,459	3.0	\$95,996
			4.0	\$126,642	3.0	\$126,190
04	MICROFILM LIBRARY/RETRIEVAL - 1301175		4.0	\$120,042	3.0	\$120,190
0047	Administrative Assistant II	14	1.0	\$42,697	1.0	\$45,126
0906	Clerk IV	09	9.0	\$261,886	9.0	\$285,984
0983	Microfilm Operator II	09	1.0	\$27,716	1.0	\$30,810
0700	micronian operator in	0,				
0F C/	ATELLITE DIVICION		11.0	\$332,299	11.0	\$361,920
	ATELLITE DIVISION					
	ROLLING MEADOWS - 1301176	10	1.0	¢/E E20	1.0	¢/0.0FF
0145 0238	Accountant V Cashier III (Recorder)	19 13	1.0 1.0	\$65,539 \$42,636	1.0	\$68,855 \$45,245
0238	Cashier III (Recorder) Cashier III (Recorder)	13			1.0	\$45,245 \$37,664
UZ3/	Cashici II (NGCOTUGI)	12	1.0	\$34,012	1.0	
			3.0	\$142,187	3.0	\$151,764
	MARKHAM - 1301177			***		40.
0419	Director of Satellite Offices	24	1.0	\$82,106	1.0	\$86,260
0048	Administrative Assistant III	16	1.0	\$40,494	1.0	\$42,971
0231	Cashier Division Supervisor II	16	1.0	\$50,097	1.0	\$52,614

			2007 Appropriation		APPROVED & ADOPTED	
JOB COD	E AND TITLE	GRADE	FTE POS.	SALARIES	FTE POS.	SALARIES
0238 Ca	ashier III (Recorder)	13	1.0	\$42,636	1.0	\$45,245
0237 Ca	ashier II (Recorder)	12	1.0	\$39,695	1.0	\$42,123
			5.0	\$255,028	5.0	\$269,213
03 BR	IDGEVIEW - 1301178					
0050 Ad	Iministrative Assistant IV	18	1.0	\$58,424	1.0	\$63,087
0047 Ad	dministrative Assistant II	14	1.0	\$45,794		\$37,183
0238 Ca	ashier III (Recorder)	13	1.0	\$42,636	1.0	\$45,245
0237 Ca	ashier II (Recorder)	12	1.0	\$40,902	1.0	\$43,404
			4.0	\$187,756	3.0	\$188,919
04 SK	OKIE - 1301179					
0051 Ad	dministrative Assistant V	20	1.0	\$69,828	1.0	\$73,362
0238 Ca	ashier III (Recorder)	13	1.0	\$43,926	1.0	\$46,613
0237 Ca	ashier II (Recorder)	12	1.0	\$39,695	1.0	\$42,123
0236 Ca	ashier I (Recorder)	11	1.0	\$31,709	1.0	\$34,632
			4.0	\$185,158	4.0	\$196,730
05 MA	YWOOD - 1301180					
0291 A	dministrative Analyst I	17	1.0	\$50,440	1.0	\$54,454
0237 Ca	ashier II (Recorder)	12	2.0	\$76,135	2.0	\$81,812
			3.0	\$126,575	3.0	\$136,266
TOTAL BI	JDGETED SALARIES AND POSITIONS		188.0	\$8,062,752	169.0	\$8,170,000
TURNOVE	R ADJUSTMENT					(\$522,600)
OPERATI	NG FUNDS TOTAL		188.0	\$8,062,752	169.0	\$7,647,400

	2007 Appropriation			APPROVED & ADOPTED		
GRADE	FTE POS.	SALARIES	FTE POS.	SALARIES		
S	1.0	\$105,000	1.0	\$105,000		
24	6.0	\$611,126	6.0	\$642,044		
23	5.0	\$435,591	5.0	\$458,133		
22	3.0	\$229,466	3.0	\$247,737		
20	5.0	\$344,456	5.0	\$363,226		
19	2.0	\$128,890	2.0	\$135,686		
18	5.0	\$282,521	5.0	\$303,396		
17	3.0	\$154,549	2.0	\$151,323		
16	11.0	\$539,479	9.0	\$516,188		
15	2.0	\$88,592	2.0	\$96,331		
14	13.0	\$556,344	9.0	\$493,208		
13	24.0	\$1,016,549	22.0	\$1,024,330		
12	12.0	\$453,149	9.0	\$389,434		
11	42.0	\$1,505,470	37.0	\$1,472,435		
10	5.0	\$166,656	3.0	\$128,245		
09	49.0	\$1,444,914	49.0	\$1,643,206		
TOTAL BUDGETED SALARIES AND POSITIONS	188.0	\$8,062,752	169.0	\$8,170,000		
TURNOVER ADJUSTMENT				(522,600)		
OPERATING FUNDS TOTAL	188.0	\$8,062,752	169.0	\$7,647,400		

Department 527 County Recorder Document Storage System Fund

ACCOUNT NUMBER AND TITLE	2007 EXPENDITURES	07 ADJUSTED APPROPRIATION	APPROVED & ADOPTED	DIFFERENCE
PERSONAL SERVICES				
110 / 501010 Salaries and Wages of Regular Employees	1,600,646.06	1,926,983	2,313,700	386,717
115 / 501170 Appropriation Adjustment for Personal Services			25,000	25,000
120 / 501210 Overtime Compensation	142.34	58,059		(58,059)
124 / 501250 Employee Health Insurance Allotment	800.00			
129 / 501300 Salaries and Wages of Seasonal Work Employees	40,458.06		33,700	33,700
170 / 501510 Mandatory Medicare Costs	20,773.35	21,712	31,000	9,288
175 / 501590 Life Insurance Program	4,794.35	6,456	8,900	2,444
176 / 501610 Health Insurance	345,520.16	373,344	524,500	151,156
177 / 501640 Dental Insurance Plan	8,983.03	11,392	16,000	4,608
178 / 501660 Unemployment Compensation	15,288.00			
179 / 501690 Vision Care Insurance	3,585.91	5,358	6,000	642
183 / 501770 Seminars for Professional Employees	1,255.00	2,500	2,500	
186 / 501860 Training Programs for Staff Personnel		3,500	9,000	5,500
190 / 501970 Transportation and Other Travel Expenses for Employees	7,227.32	17,000	20,000	3,000
PERSONAL SERVICES TOTAL	\$2,049,473.58	\$2,426,304	\$2,990,300	563,996
CONTRACTUAL SERVICES				
240 / 520490 Printing and Publishing	8,852.19	14,500	40,000	25,500
242 / 520550 Surveys, Operations and Reports			50,000	50,000
246 / 520650 Imaging of Records			240,000	240,000
260 / 520830 Professional and Managerial Services	67,999.92	120,000	120,000	
CONTRACTUAL SERVICES TOTAL	\$76,852.11	\$134,500	\$450,000	315,500
SUPPLIES AND MATERIALS				
320 / 530100 Wearing Apparel	3,947.67	5,000	5,000	
350 / 530600 Office Supplies	40,051.09	45,000	12,000	(33,000)
388 / 531650 Computer Operation Supplies	33,352.97	75,000	65,000	(10,000)
SUPPLIES AND MATERIALS TOTAL	\$77,351.73	\$125,000	\$82,000	(43,000)
CAPITAL OUTLAY				
530 / 560510 Office Furnishings and Equipment	35,872.17	50,000	50,000	
579 / 560450 Computer Equipment		1,500,000	475,000	(1,025,000)
CAPITAL OUTLAY TOTAL	\$35,872.17	\$1,550,000	\$525,000	(1,025,000)
RENTAL AND LEASING				
630 / 550010 Rental of Office Equipment			50,000	50,000
RENTAL AND LEASING TOTAL	'		\$50,000	50,000
CONTINGENCY				
883 / 580260 Cook County Administration	187,520.00	187,520	172,700	(14,820)
CONTINGENCY TOTAL	\$187,520.00	\$187,520	\$172,700	(14,820)
OPERATING FUNDS TOTAL	\$2,427,069.59	\$4,423,324	\$4,270,000	(153,324)
New/Replacement Capital Equipment Request - 5270582*				
530 / 560510 Office Furnishings and Equipment	35,872.17	50,000		(50,000)
579 / 560450 Computer Equipment	33,072.17	1,500,000		(1,500,000)
	#0F 070 17	· 		
NEW/REPLACEMENT CAPITAL EQUIPMENT REQUEST TOTAL	\$35,872.17	\$1,550,000		(1,550,000)

^{*} FY2007 Adjusted Appropriation and Expenditures for all capital equipment accounts represent the year-end balance and accummulated charges, respectively from current and previous fiscal years.

Department 527 County Recorder Document Storage System Fund

		2007 APPROPRIATION			PROVED DOPTED
JOB CODE AND TITLE	GRADE	FTE POS.	SALARIES	FTE POS.	SALARIES
01 TECHNICAL SERVICES DIVISION					
01 COMPUTER ADMINISTRATION - 5270582					
1114 Systems Analyst V	23	1.0	\$91,023	1.0	\$91,905
0253 Business Manager III	22	1.0	\$82,177	1.0	\$69,509
0294 Administrative Analyst IV	22	1.0	\$74,924	1.0	\$82,310
1135 Project Leader- Data Systems	22	1.0	\$82,026	1.0	\$86,787
0051 Administrative Assistant V	20	2.0	\$127,132	2.0	\$136,544
1112 Systems Analyst III	20	3.0	\$199,325	4.0	\$272,113
0050 Administrative Assistant IV	18	1.0	\$50,381	2.0	\$102,409
1111 Systems Analyst II	18	1.0	\$44,735		
0048 Administrative Assistant III	16	2.0	\$101,830	4.0	\$201,678
0703 Personnel Analyst II	15			1.0	\$51,210
1014 Torrens Title Transcriber IV	15	1.0	\$48,743		
0047 Administrative Assistant II	14	2.0	\$85,128	3.0	\$131,430
0561 Real Estate Indexer III	14	2.0	\$83,612	3.0	\$132,574
0238 Cashier III (Recorder)	13	2.0	\$87,852	3.0	\$138,471
0936 Stenographer V	13		\$3		
0046 Administrative Assistant I	12			2.0	\$78,188
0237 Cashier II (Recorder)	12	4.0	\$142,325	3.0	\$115,272
0236 Cashier I (Recorder)	11		\$1		
0563 Real Estate Indexer I	11	4.0	\$136,390	7.0	\$231,980
0907 Clerk V	11	2.0	\$74,892	5.0	\$195,072
0227 Cashier II	10			1.0	\$36,534
0906 Clerk IV	09	9.0	\$255,964	6.0	\$193,861
0983 Microfilm Operator II	09		\$1	1.0	\$25,000
4613 Internship Clerk	09			1.0	\$27,215
		39.0	\$1,768,464	52.0	\$2,400,062
TOTAL BUDGETED SALARIES AND POSITIONS		39.0	\$1,768,464	52.0	\$2,400,100
TURNOVER ADJUSTMENT					(\$86,400)
OPERATING FUNDS TOTAL		39.0	\$1,768,464	52.0	\$2,313,700

Department 527 County Recorder Document Storage System Fund

	2007 Appropriation		APPROVED & ADOPTED	
GRADE	FTE POS.	SALARIES	FTE POS.	SALARIES
23	1.0	\$91,023	1.0	\$91,905
22	3.0	\$239,127	3.0	\$238,606
20	5.0	\$326,457	6.0	\$408,657
18	2.0	\$95,116	2.0	\$102,409
16	2.0	\$101,830	4.0	\$201,678
15	1.0	\$48,743	1.0	\$51,210
14	4.0	\$168,740	6.0	\$264,004
13	2.0	\$87,855	3.0	\$138,471
12	4.0	\$142,325	5.0	\$193,460
11	6.0	\$211,283	12.0	\$427,052
10			1.0	\$36,534
09	9.0	\$255,965	8.0	\$246,076
TOTAL BUDGETED SALARIES AND POSITIONS	39.0	\$1,768,464	52.0	\$2,400,100
TURNOVER ADJUSTMENT				(86,400)
OPERATING FUNDS TOTAL	39.0	\$1,768,464	52.0	\$2,313,700



SECTION CONTENTS

Department Narrative Department Budget

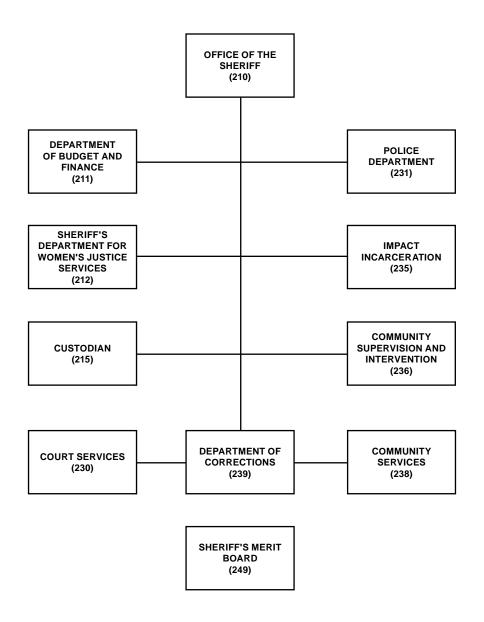
- -- Distribution by Appropriation Classification -- Personal Services, Summary of Positions
- -- Summary of Positions by Grade

Grant Summary

Grant Budget(s)

210 - Office of the Sheriff	S-1
211 - Department of Fiscal Administration and Support Services	S-9
212 - Sheriff's Department for Women's Justice Services	:-17
215 - Custodian	:-23
230 - Court Services Division	:-31
231 - Police Department	-41
235 - Impact Incarceration	-51
236 - Community Supervision and Intervention	
238 - Jail Diversion and Crime Prevention	-65
239 - Department of Corrections	:-71
249 - Sheriff's Merit Board S	-85
535 - Intergovernmental Agreement/ETSB	-89
546 - Sheriff's Youthful Offender Alcohol & Drug Education	-92
563 - Sheriff's Police Narcotics Enforcement Program S	-93

OFFICE OF THE SHERIFF



210 OFFICE OF THE SHERIFF

http://www.co.cook.il.us

OVERVIEW

DEPARTMENT MISSION

The Sheriff of Cook County is the Chief Law Enforcement Officer in the County and under the provisions of the Illinois State Constitution, is charged with ensuring the safety and security of the residents of Cook County. The Sheriff's Executive Office directs and administers the operation of all the departments of the Sheriff's Department.

GOALS AND OBJECTIVES

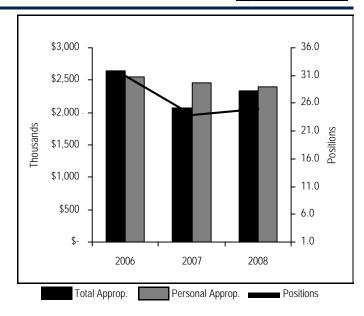
 Preserving cohesiveness in order to increase efficiency throughout the Sheriff's Office.

SUMMARY OF OPERATIONS

The Executive Office of the Sheriff directs the implementation of all functions and duties of the Cook County Sheriff's Office. The Executive Office oversees policy development, and the carrying out of those policies, for the department's major departments: Department of Corrections, Sheriff's Police, Court Services, Department of Community Supervision and Intervention, Jail Diversion and Crime Prevention and Custodial Services

	Appropriations (\$thousands)					
Fund Category	2006 Adopted	2007 Adopted	2008 Approved & Adopted			
General	2,638.0	2,067.6	2,330.3			
Grants *	N/A	N/A	10,343.1			
Total	2,638.0	2,067.6	12,673.4			
	Adopted	Adopted	Adopted			
FTE Positions	31.0	24.0	114.0			

^{*} Grants prior to FY2008 can be found in Tab Z of the corresponding fiscal year.



MAJOR ACCOMPLISHMENTS

- Completed reorganization of entire Sheriff's Office in order to improve and monitor resources, fiscal and otherwise.
- Voluntarily initiated talks in order to reinstate Shakman Decree hiring requirements that were previously applied to Sheriff's Office but expired more than ten years ago.

KEY BUDGET INITIATIVES

- Cut overtime expenditures office wide by reorganizing work shifts and personnel assignments.
- Develop new revenue sources

PERFORMANCE MEASURES AVAILABLE AT http://www.cookcountygov.com/taxonomy/Budget/Reports/cc_FY 2008-Q1_Performance_Report.pdf

DISTRIBUTION BY APPROPRIATION CLASSIFICATION

Department 210 Office of the Sheriff

ACCOUNT NU	MBER AND TITLE	2007 EXPENDITURES	07 ADJUSTED APPROPRIATION	APPROVED & ADOPTED	DIFFERENCE
PERSONAL S	ERVICES				<u>.</u>
110 / 501010	Salaries and Wages of Regular Employees	2,103,594.10	2,103,594	2,269,500	165,906
120 / 501210	Overtime Compensation	20,950.98	20,951		(20,951)
169 / 501490	Reclassification of Position Adjustments			4,700	4,700
185 / 501810	Professional and Technical Membership Fees	925.68	1,764	1,800	36
189 / 501950	Allowances Per Collective Bargaining Agreement	650.00	1,274		(1,274)
190 / 501970	Transportation and Other Travel Expenses for Employees	4,499.40	7,350	7,500	150
PERSONAL S	ERVICES TOTAL	\$2,130,620.16	\$2,134,933	\$2,283,500	148,567
CONTRACTUA	AL SERVICES				
225 / 520260	Postage	332.41	735	800	65
240 / 520490	Printing and Publishing	8,172.00	12,103	5,000	(7,103)
260 / 520830	Professional and Managerial Services	29,574.10	34,274		(34,274)
CONTRACTU	AL SERVICES TOTAL	\$38,078.51	\$47,112	\$5,800	(41,312)
SUPPLIES AN	D MATERIALS				
350 / 530600	Office Supplies	2,733.85	4,067		(4,067)
353 / 530640	Books, Periodicals, Publications, Archives and Data Services	10,580.02	30,525	28,000	(2,525)
355 / 530700	Photographic and Reproduction Supplies	177.88	1,960	2,000	40
388 / 531650	Computer Operation Supplies	1,719.00	2,058		(2,058)
SUPPLIES AN	D MATERIALS TOTAL	\$15,210.75	\$38,610	\$30,000	(8,610)
RENTAL AND	LEASING				
630 / 550010	Rental of Office Equipment	10,375.00	10,375		(10,375)
630 / 550018	County Wide Canon Photocopier Lease			11,000	11,000
RENTAL AND	LEASING TOTAL	\$10,375.00	\$10,375	\$11,000	625
OPERATING F	FUNDS TOTAL	\$2,194,284.42	\$2,231,030	\$2,330,300	99,270
New/Rep	lacement Capital Equipment Request - 71700210*				
530 / 560510	Office Furnishings and Equipment	50,224.24	50,225		(50,225)
540 / 560430	Medical, Dental and Laboratory Equipment	8,700.00	8,700		(8,700)
549 / 560610	Vehicle Purchase	(2,144.76)			
579 / 560450	Computer Equipment	100,417.00	100,417		(100,417)
NEW/REPLAC	EMENT CAPITAL EQUIPMENT REQUEST TOTAL	\$157,196.48	\$159,342		(159,342)

^{*} FY2007 Adjusted Appropriation and Expenditures for all capital equipment accounts represent the year-end balance and accummulated charges, respectively from current and previous fiscal years.

Department 210 Office of the Sheriff

			2007 APPROPRIATION			PROVED DOPTED
JOB C	ODE AND TITLE	GRADE	FTE POS.	SALARIES	FTE POS.	SALARIES
01 AD	MINISTRATION					
01	EXECUTIVE OFFICE - 2101098					
4730	Executive Assistant V	23			1.0	\$95,628
0015	Sheriff	S	1.0	\$160,000	1.0	\$160,000
1348	Undersheriff	24	1.0	\$146,470	1.0	\$153,881
0068	Assistant To The Sheriff	24	2.0	\$219,936	1.0	\$121,271
0254	Business Manager IV	23	1.0	\$91,064		
0050	Administrative Assistant IV	18	2.0	\$114,790	2.0	\$118,742
0048	Administrative Assistant III	16	1.0	\$50,565		
02	ADMINISTRATION 2101000		8.0	\$782,825	6.0	\$649,522
4736	ADMINISTRATION - 2101099 Director of Administration - Sheriff	24			1.0	\$127,405
4739	Chief of Staff-Sheriff	24			1.0	\$127,403
4743	Director of Communications II	22			1.0	\$127,509
4743	Executive Assistant IV	20			2.0	\$114,883
0057	Director of Communications	24	1.0	\$115,076	2.0	\$114,000
0648	Director of Operations	24	1.0	\$119,879		
0048	Assistant To The Sheriff	24	1.0	\$117,077	3.0	\$355,816
0051	Administrative Assistant V	20	1.0	\$63,273	3.0	Ψ333,010
0050	Administrative Assistant IV	20	1.0	ψ05,275	1.0	\$57,526
0050	Administrative Assistant IV	18	1.0	\$57,702	1.0	\$46,998
1337	Deputy Sheriff V	18	1.0	\$58,249		ψ10,770
0048	Administrative Assistant III	16	1.0	\$39,906		
			7.0	\$575,354	9.0	\$917,736
04	LEGAL AFFAIRS - 2101101					
4738	Legal Assistant - Sheriff	21			1.0	\$76,480
0745	Chief Counsel	24			2.0	\$205,960
0820	Chief of Government And Community Affairs	24	1.0	\$121,427		
0068	Assistant To The Sheriff	24	1.0	\$105,070		
1353	Administrative Liaison	24	1.0	\$104,629	1.0	\$99,807
0239	Assistant Payroll Director	21	1.0	\$71,392		
0051	Administrative Assistant V	20			1.0	\$58,273
0620	Legislative Coordinator I	20			1.0	\$66,557
0050	Administrative Assistant IV	18			1.0	\$51,555
0640	Investigator III	18	1.0	\$50,574		
0048	Administrative Assistant III	16	1.0	\$40,127		
1339	Deputy Sheriff D2B	D2B	1.0	\$51,708		AFFO (20
03 PE	RSONNEL		7.0	\$544,927	7.0	\$558,632
	HUMAN RESOURCE ADMINISTRATION - 2101102					
4727	Executive Assistant II	18			1.0	\$54,743
0708	Personnel Director	24	1.0	\$111,998	1.0	\$117,664
0070	Assistant Personnel Director	23			1.0	\$95,628
0712	Personnel Technician III	12	1.0	\$29,985		
			2.0	\$141,983	3.0	\$268,035
TOTAL	BUDGETED SALARIES AND POSITIONS		24.0	\$2,045,089	25.0	\$2,394,000
TURNO	OVER ADJUSTMENT			(\$100,897)		(\$124,500)
OPERA	ATING FUNDS TOTAL		24.0	\$1,944,192	25.0	\$2,269,500

PERSONAL SERVICES - SUMMARY OF POSITIONS BY GRADE

Department 210 Office of the Sheriff

		2007 Appropriation		
GRADE	FTE POS.	SALARIES	FTE POS.	SALARIES
S	1.0	\$160,000	1.0	\$160,000
D2B	1.0	\$51,708		
24	10.0	\$1,165,754	11.0	\$1,309,373
23	1.0	\$91,064	2.0	\$191,256
22			1.0	\$87,539
21	1.0	\$71,392	1.0	\$76,480
20	1.0	\$63,273	5.0	\$297,239
18	5.0	\$281,315	4.0	\$272,038
16	3.0	\$130,598		
12	1.0	\$29,985		
TOTAL BUDGETED SALARIES AND POSITIONS	24.0	\$2,045,089	25.0	\$2,394,000
TURNOVER ADJUSTMENT		(100,897)		(124,500)
OPERATING FUNDS TOTAL	24.0	\$1,944,192	25.0	\$2,269,500

Grant Summary

GRAN	T NUMBER AND TITLE	PERIOD	FTE POSITIONS	SALARIES	RECOMMENDED
OFF	FICE OF THE SHERIFF				
646	SHERIFF POST RELEASE REINTEGRATION	7/06-6/07	15.0	760,547	1,500,600
655	SHERIFF CHICAGO EMPOWERMENT HIDTA	1/07-12/08	31.0	1,662,073	5,405,900
696	SHERIFF SUBSTANCE ABUSE PRIMARY PREVENTION	7/07-6/08	2.0	92,931	154,700
781	SHERIFF CHILD SUPPORT ENFORCEMENT	7/07-6/08	41.0	2,262,215	3,281,900
OFFIC	E OF THE SHERIFF TOTAL		89.0	\$4,777,766	\$10,343,100

OFFICE OF THE SHERIFF GRANT FUNDS

646 SHERIFF POST RELEASE REINTEGRATION FUNDING PERIOD: 7/06-6/07

PERSONAL SERVICES - SUMMARY BY GRADE

RECOMMENDED

GRADE	FTE POSITIONS	SALARIES
18	1.0	60,622
16	14.0	699,925
	15.0	\$760,547
TURNOVER ADJUSTMENT		
OPERATING FUNDS TOTAL	15.0	\$760,547

PERSONAL SERVICES - SUMMARY OF POSITIONS

RECOMMENDED

JOB C	ODE AND TITLE	GRADE	FTE POSITIONS	SALARIES
1515	Caseworker V	18	1.0	60,622
0048	Administrative Assistant III	16	3.0	152,646
0823	Counselor III	16	11.0	547,279
			15.0	\$760,547
TURNO	OVER ADJUSTMENT			
OPER#	ATING FUNDS TOTAL	15.0	\$760,547	

DISTRIBUTION BY APPROPRIATION CLASSIFICATION

ACCOUNT NU	RECOMMENDED	
110 / 501010	Sal & Wgs Of Reg Employees	760,600
170 / 501510	Mandatory Medicare Cost	11,100
172 / 501540	Worker's Compensation	14,600
174 / 501570	Pension	82,500
175 / 501590	Group Life Insurance	2,800
176 / 501610	Group Health Insurance	145,300
177 / 501640	Group Dental Insurance	5,600
178 / 501660	Unemployment Compensation	14,600
179 / 501690	Vision Care	1,700
217 / 520100	Transpt for Specific Activities	41,600
278 / 521200	Lab Related Services	18,000
449 / 540310	Op., Maint. and Repair of Inst. Equip.	25,000
814 / 580380	Approp. Adjustment	227,200
883 / 580260	Cook County Administration	150,000
OPERATING I	FUNDS	\$1,500,600

655 SHERIFF CHICAGO EMPOWERMENT HIDTA FUNDING PERIOD: 1/07-12/08

PERSONAL SERVICES - SUMMARY BY GRADE

К	н	١.	u	w	IΙV	IF	N	I)	ы	u	ı

GRADE	FTE POSITIONS	SALARIES
24	1.0	99,011
22	3.0	239,099
20	4.0	257,246
18	9.0	455,156
17	2.0	106,902
16	8.0	341,937
14	4.0	162,722
	31.0	\$1,662,073
TURNOVER ADJUSTMENT		
OPERATING FUNDS TOTAL	31.0	\$1,662,073

PERSONAL SERVICES - SUMMARY OF POSITIONS

RECOMMENDED

JOB C	ODE AND TITLE	GRADE	FTE POSITIONS	SALARIES
1370	Director, Chicago HIDTA Office	24	1.0	99,011
4115	Criminal Research Analyst V	22	1.0	82,118
4116	Criminal Research Coordinator (HIDTA)	22	1.0	74,863
0253	Business Manager III	22	1.0	82,118
1112	Systems Analyst III	20	1.0	64,983
4114	Criminal Research Analyst IV (HIDTA)	20	2.0	124,104
0641	Investigator IV	20	1.0	68,159
0050	Administrative Assistant IV	18	1.0	56,540
1111	Systems Analyst II	18	1.0	49,396
4113	Criminal Research Analyst III (HIDTA)	18	7.0	349,220
0144	Accountant IV	17	2.0	106,902
4112	Criminal Research Analyst II (HIDTA)	16	5.0	206,015
0048	Administrative Assistant III	16	1.0	50,111
0048	Administrative Assistant III	16	1.0	38,916
0048	Administrative Assistant III	16	1.0	46,895
0047	Administrative Assistant II	14	1.0	40,761
0047	Administrative Assistant II	14	1.0	42,696
0047	Administrative Assistant II	14	1.0	43,860
0047	Administrative Assistant II	14	1.0	35,405
			31.0	\$1,662,073
TURNO	OVER ADJUSTMENT			
OPER/	ATING FUNDS TOTAL		31.0	\$1,662,073

DISTRIBUTION BY APPROPRIATION CLASSIFICATION

ACCOUNT NU	JMBER AND TITLE	RECOMMENDED
110 / 501010	Sal & Wgs Of Reg Employees	1,662,100
170 / 501510	Mandatory Medicare Cost	24,200
172 / 501540	Worker's Compensation	25,400
174 / 501570	Pension	143,900
175 / 501590	Group Life Insurance	6,100
176 / 501610	Group Health Insurance	301,800
177 / 501640	Group Dental Insurance	10,700

^{*} Pending Renewal

OFFICE OF THE SHERIFF GRANT FUNDS

655 SHERIFF CHICAGO EMPOWERMENT HIDTA FUNDING PERIOD: 1/07-12/08

DISTRIBUTION BY APPROPRIATION CLASSIFICATION

ACCOUNT NU	JMBER AND TITLE	RECOMMENDED
178 / 501660	Unemployment Compensation	25,500
179 / 501690	Vision Care	3,300
183 / 501770	Seminars for Professional Empls	5,000
190 / 501970	Transpt & Other Travel ExpEmpls	68,500
220 / 520150	Communication Services	53,900
225 / 520260	Postage	9,400
250 / 520730	Premium-Fidelity, Bonds & Liability	12,500
260 / 520830	Professional & Mgrl Services	785,900
350 / 530600	Office Supplies	31,200
579 / 560450	Computer Equipment	9,800
634 / 550060	Automotive Equipment Rental	1,195,400
660 / 550130	Facilities Rental	674,300
810 / 580340	Contingency for Confiendtial Investigtn	357,000
OPERATING I	FUNDS	\$5,405,900

696 SHERIFF SUBSTANCE ABUSE PRIMARY PREVENTION FUNDING PERIOD: 7/07-6/08

PERSONAL SERVICES - SUMMARY BY GRADE

	RECOMMENDED			
GRADE	FTE POSITIONS	SALARIES		
16	1.0	49,071		
15	1.0	43,860		
	2.0	\$92,931		
TURNOVER ADJUSTMENT				

PERSONAL SERVICES - SUMMARY OF POSITIONS

OPERATING FUNDS TOTAL

RECOMMENDED

2.0

\$92,931

JOB C	ODE AND TITLE	GRADE	FTE POSITIONS	SALARIES
1317	Youth Service Worker II	16	1.0	49,071
1316	Youth Service Worker I	15	1.0	43,860
			2.0	\$92,931
TURNO	OVER ADJUSTMENT			
OPER/	ATING FUNDS TOTAL		2.0	\$92,931

DISTRIBUTION BY APPROPRIATION CLASSIFICATION

ACCOUNT NU	JMBER AND TITLE	RECOMMENDED
110 / 501010	Sal & Wgs Of Reg Employees	93,000
170 / 501510	Mandatory Medicare Cost	1,400
172 / 501540	Worker's Compensation	1,400
174 / 501570	Pension	8,000
175 / 501590	Group Life Insurance	400
176 / 501610	Group Health Insurance	19,800
177 / 501640	Group Dental Insurance	500
178 / 501660	Unemployment Compensation	1,400
179 / 501690	Vision Care	300
183 / 501770	Seminars for Professional Empls	1,500
185 / 501810	Prof & Tech Membership Fees	100
190 / 501970	Transpt & Other Travel ExpEmpls	500
225 / 520260	Postage	100
232 / 520350	Board & Lodging - Non-Empls	300
240 / 520490	Printing And Publishing	400
260 / 520830	Professional & Mgrl Services	400
350 / 530600	Office Supplies	300
353 / 530640	Bks, Periodcls, Publcts & Data Svcs	1,700
388 / 531650	Computer Operation Supplies	1,500
814 / 580380	Approp. Adjustment	11,200
883 / 580260	Cook County Administration	10,500
OPERATING I	FUNDS	\$154,700

^{*} Pending Renewal

OFFICE OF THE SHERIFF GRANT FUNDS

781 SHERIFF CHILD SUPPORT ENFORCEMENT FUNDING PERIOD: 7/07-6/08

PERSONAL SERVICES - SUMMARY BY GRADE

RECOMMENDED

GRADE	FTE POSITIONS	SALARIES
D4	1.0	72,536
D3	4.0	275,188
D2B	18.0	1,087,194
23	1.0	84,824
21	1.0	75,005
20	3.0	196,370
16	2.0	107,343
11	4.0	150,185
09	7.0	213,570
	41.0	\$2,262,215
TURNOVER ADJUSTMENT		-43,700
OPERATING FUNDS TOTAL	41.0	\$2,305,915

PERSONAL SERVICES - SUMMARY OF POSITIONS

RECOMMENDED

JOB CC	DDE AND TITLE	GRADE	FTE POSITIONS	SALARIES
1331	Deputy Sheriff Lieutenant	D4	1.0	72,536
1341	Deputy Sheriff Sergeant	D3	4.0	275,188
1339	Deputy Sheriff D2B	D2B	18.0	1,087,194
2599	Director - Sheriff's Child Support	23	1.0	84,824
2400	Assistant Director - Sheriff's Child Support	21	1.0	75,005
1112	Systems Analyst III	20	1.0	68,601
0110	Director of Financial Control I	20	1.0	68,272
1321	Assistant Chief Deputy Sheriff	20	1.0	59,497
0048	Administrative Assistant III	16	2.0	107,343
0907	Clerk V	11	4.0	150,185
0906	Clerk IV	09	7.0	213,570
			41.0	\$2,262,215
TURNO	VER ADJUSTMENT			-43,700
OPERA	TING FUNDS TOTAL		41.0	\$2,305,915

DISTRIBUTION BY APPROPRIATION CLASSIFICATION

ACCOUNT NU	JMBER AND TITLE	RECOMMENDED
109 / 501030	Turnover Adjustment	(43,700)
110 / 501010	Sal & Wgs Of Reg Employees	2,262,300
124 / 501250	Emp HIth Insurance Waiver	3,400
136 / 501400	Differential Pay	600
170 / 501510	Mandatory Medicare Cost	19,800
172 / 501540	Worker's Compensation	30,200
174 / 501570	Pension	170,600
175 / 501590	Group Life Insurance	8,300
176 / 501610	Group Health Insurance	448,100
177 / 501640	Group Dental Insurance	15,800
178 / 501660	Unemployment Compensation	30,200
179 / 501690	Vision Care	5,100
186 / 501860	Training Programs for Staff Persnl	200

^{*} Pending Renewal

781 SHERIFF CHILD SUPPORT ENFORCEMENT FUNDING PERIOD: 7/07-6/08

DISTRIBUTION BY APPROPRIATION CLASSIFICATION

ACCOUNT NU	JMBER AND TITLE	RECOMMENDED
189 / 501950	Allow.Per Coll. Barg. Agreements	17,000
190 / 501970	Transpt & Other Travel ExpEmpls	200
220 / 520150	Communication Services	2,900
225 / 520260	Postage	8,000
240 / 520490	Printing And Publishing	3,500
260 / 520830	Professional & Mgrl Services	1,000
263 / 520930	Legal Fees	35,000
320 / 530100	Wearing Apparel	300
330 / 530160	Household, Lndry,Clng & Pers.Care Supls.	2,000
350 / 530600	Office Supplies	10,200
388 / 531650	Computer Operation Supplies	2,000
440 / 540130	Maint & Repair of Office Equip	1,000
444 / 540250	Operation, Maint & Rep of Auto Equip	20,000
445 / 540290	Operation of Auto Equip	10,200
630 / 550010	Office Equipment Rental	3,000
634 / 550060	Automotive Equipment Rental	94,000
660 / 550130	Facilities Rental	120,700
OPERATING I	FUNDS	\$3,281,900

211 DEPARTMENT OF FISCAL ADMINISTRATION AND SUPPORT SERVICES

http://www.co.cook.il.us

OVERVIEW

DEPARTMENT MISSION

The Office of Fiscal Administration and Support Services serves to centralize the following functions: financial management of the entire Sheriff's Office including asset forfeiture and grant management; computer networking systems; vehicle services; the department's training academy; and professional review.

GOALS AND OBJECTIVES

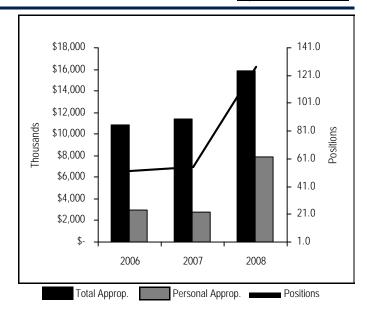
- Reorganize and centralize all procurement procedures in order to better monitor the Sheriff's Department funds.
- Provide services (training, capital upgrades and financial resources) to the employees of the Sheriff in order to serve the people of Cook County.

SUMMARY OF OPERATIONS

The Sheriff's Office of Fiscal Administration and Support Services is responsible for supporting and controlling the financial and supportive service areas of the Cook County Sheriff's Office. Fiscal Administration and Support Services works to maintain accountability and sound management in all areas related to finances, purchasing, training, technology, and fleet management.

	Appropriations (\$thousands)					
Fund Category	2006 Adopted	2007 Adopted	2008 Approved & Adopted			
General	10,855.5	11,441.5	15,836.3			
Total	10,855.5	11,441.5	15,836.3			
	Adopted	Adopted	Adopted			
FTE Positions	52.0	55.0	127.0			

^{*} Grants prior to FY2008 can be found in Tab Z of the corresponding fiscal year.



MAJOR ACCOMPLISHMENTS

- Implemented "early warning" computer program to track officers who exhibit behavior that may be indicative of future misconduct.
- Began new entry-level hiring procedure for officers and deputy recruits in order to identify and disqualify candidates that are prone to misconduct.

KEY BUDGET INITIATIVES

- Reorganization of business units to accurately reflect organization in order to better manage funds.
- Eliminate redundant spending
- Decrease expenditures

PROGRAMS

IN SERVICE TRAININGS

Provide training in areas such as; technology applications, firearms, security, supervisory, Emergency Response, driving instruction, and bicycle patrol to over 7,000 sworn and civilian sheriff's office employees.

DRUG TESTING

Performs random and mandatory drug testing of over 7,000 sworn and civilian sheriff's office employees in order to ensure a workforce of the highest quality.

211 DEPARTMENT OF FISCAL ADMINISTRATION AND SUPPORT SERVICES

http://www.co.cook.il.us

STATISTICS					
CRITERIA	2006	2007	2008 E		
Drug Tests Administered*			2,310		
In-Service Training Completed*			3,641		
Recruit Training Completed*			245		

^{*} New statistic for FY 2008

DISTRIBUTION BY APPROPRIATION CLASSIFICATION

ACCOUNT NU	MBER AND TITLE	2007 EXPENDITURES	07 ADJUSTED APPROPRIATION	APPROVED & ADOPTED	DIFFERENCE
PERSONAL SI	ERVICES				
110 / 501010	Salaries and Wages of Regular Employees	2,990,768.41	2,990,768	7,425,600	4,434,832
120 / 501210	Overtime Compensation	62,589.80	114,387	300,000	185,613
186 / 501860	Training Programs for Staff Personnel	319,703.96	343,000	350,000	7,000
189 / 501950	Allowances Per Collective Bargaining Agreement	6,325.00	4,508	44,300	39,792
190 / 501970	Transportation and Other Travel Expenses for Employees	10,423.31	24,500	25,000	500
PERSONAL SI	ERVICES TOTAL	\$3,389,810.48	\$3,477,163	\$8,144,900	4,667,737
CONTRACTUA	AL SERVICES				
215 / 520050	Scavenger Services		1,960	2,000	40
225 / 520260	Postage	742.74	3,626	3,700	74
240 / 520490	Printing and Publishing	898.00	1,470	1,500	30
260 / 520830	Professional and Managerial Services	159,529.50	167,952	225,000	57,048
CONTRACTUA	AL SERVICES TOTAL	\$161,170.24	\$175,008	\$232,200	57,192
SUPPLIES AN	D MATERIALS				
333 / 530270	Institutional Supplies	214,649.58	362,115	262,900	(99,215)
350 / 530600	Office Supplies	980.56	1,616	398,000	396,384
353 / 530640	Books, Periodicals, Publications, Archives and Data Services	486.27	490	500	10
388 / 531650	Computer Operation Supplies	2,383.53	2,940	325,000	322,060
SUPPLIES AN	D MATERIALS TOTAL	\$218,499.94	\$367,161	\$986,400	619,239
OPERATION A	AND MAINTENANCE				
410 / 540050	Electricity	4,200.00	9,800	10,000	200
444 / 540250	Maintenance and Repair of Automotive Equipment	3,259,555.07	3,381,000	2,950,000	(431,000)
445 / 540290	Operation of Automotive Equipment	3,278,904.69	3,528,000	3,150,000	(378,000)
449 / 540310	Op., Maint. and Repair of Institutional Equipment	237,965.00	336,813	353,700	16,887
OPERATION A	AND MAINTENANCE TOTAL	\$6,780,624.76	\$7,255,613	\$6,463,700	(791,913)
RENTAL AND	LEASING				
630 / 550010	Rental of Office Equipment	11,310.00	11,310		(11,310)
630 / 550018	County Wide Canon Photocopier Lease			9,100	9,100
RENTAL AND	LEASING TOTAL	\$11,310.00	\$11,310	\$9,100	(2,210)
OPERATING F	UNDS TOTAL	\$10,561,415.42	\$11,286,255	\$15,836,300	4,550,045
New/Rep	lacement Capital Equipment Request - 71700211*				
521 / 560420	Institutional Equipment	40,133.65	44,225		(44,225)
530 / 560510	Office Furnishings and Equipment	25,889.40	28,625		(28,625)
549 / 560610	Vehicle Purchase	22,401,455.68	22,461,048	12,180,000	(10,281,048)
550 / 560620	Automotive Equipment	1,756,341.84	1,853,653	830,000	(1,023,653)
570 / 560440	Telecommunications Equipment	139,763.88	139,764	000,000	(139,764)
579 / 560450	Computer Equipment	113,125.42	118,393	449,000	330,607
590 / 567020	Equipment or Improvements Not Otherwise Classified	735,017.03	762,634	117,000	(762,634)
	EMENT CAPITAL EQUIPMENT REQUEST TOTAL	\$25,211,726.90	\$25,408,342	\$13,459,000	(11,949,342)
		¥20/211/720770	420,100,012	ψ.ο/.ο <i>/</i> /οσσ	(11/717/012)
-	apital Equipment Request 5 SHERIEF-EXPANSION OF 800 M				
570 / 560440	S SHERIFF-EXPANSION OF 800 M Telecommunications Equipment	35,193,382.47	8,997,000	4,350,000	(4,647,000)
579 / 560450	Computer Equipment	9,826,879.29	0,777,000	2,270,000	2,270,000
			¢0.007.000	·	
MAJOR CAPIT	TAL EQUIPMENT REQUEST TOTAL	\$45,020,261.76	\$8,997,000	\$6,620,000	(2,377,000)

^{*} FY2007 Adjusted Appropriation and Expenditures for all capital equipment accounts represent the year-end balance and accummulated charges, respectively from current and previous fiscal years.

			2007 Appropriation		APPROVED & ADOPTED	
JOB C	ODE AND TITLE	GRADE	FTE POS.	SALARIES	FTE POS.	SALARIES
02 FIS	SCAL ADMINSTRATION					
01	BUDGET - 2111090					
4724	Deputy Budget Director	23			1.0	\$73,486
4711	Budget Director	24			1.0	\$111,838
8600	Assistant To The Sheriff	24			1.0	\$85,39
0254	Business Manager IV	23	1.0	\$79,014		
0050	Administrative Assistant IV	18			1.0	\$48,52
0047	Administrative Assistant II	14	1.0	\$42,697		
1311	Drug Testing Technician	14	2.0	\$81,701		
			4.0	\$203,412	4.0	\$319,24
02	PURCHASING - 2111091					
8600	Assistant To The Sheriff	24	1.0	\$114,230		
0112	Director of Financial Control III	23	1.0	\$86,204		
1114	Systems Analyst V	23	1.0	\$88,351	1.0	\$92,820
0253	Business Manager III	22	2.0	\$173,386	3.0	\$253,93
0294	Administrative Analyst IV	22	1.0	\$84,153		
0110	Director of Financial Control I	20	1.0	\$69,828		
0252	Business Manager II	20	1.0	\$55,308		
0145	Accountant V	19	1.0	\$62,053	1.0	\$54,18
1337	Deputy Sheriff V	18	1.0	\$55,521		
0144	Accountant IV	17	1.0	\$53,970		
0048	Administrative Assistant III	16	2.0	\$90,555	1.0	\$52,61
0231	Cashier Division Supervisor II	16	1.0	\$50,081		
0047	Administrative Assistant II	14	2.0	\$78,663		
0174	Bookkeeper IV	14	1.0	\$42,697		
0142	Accountant II	13	1.0	\$42,636		
0046	Administrative Assistant I	12	2.0	\$75,454	1.0	\$69,86
0907	Clerk V	11	1.0	\$37,045		
	OFFITAL WARFILOUSE ALLEGO		21.0	\$1,260,135	7.0	\$523,412
	CENTRAL WAREHOUSE - 2111092					
4764	Warehouse Manager-Sheriff	20			1.0	\$72,657
1235	Storekeeper V	14			1.0	\$44,858
0906	Clerk IV	09			1.0	\$33,110
05	FINANCE - 2111093				3.0	\$150,62
4729	Executive Assistant IV	20			1.0	\$60,86
0123	Director of Finance	24			1.0	\$96,628
0252	Business Manager II	20			1.0	\$73,362
0050	Administrative Assistant IV	18	2.0	\$92,190	1.0	\$51,50
0048	Administrative Assistant III	16			1.0	\$51,55
			2.0	\$92,190	5.0	\$333,91
03 VE	HICLE SERVICES			, , , , ,		, , , ,
01	VEHICLE ADMINISTRATION - 2111094					
1314	Director of Vehicle Services	23	1.0	\$88,121	1.0	\$92,820
0253	Business Manager III	22	1.0	\$84,153	1.0	\$88,392
0051	Administrative Assistant V	20	1.0	\$53,883		
0050	Administrative Assistant IV	18			1.0	\$61,196
0142	Accountant II	13			1.0	\$45,245
0173	Bookkeeper III	11	1.0	\$35,987		
			4.0	\$262,144	4.0	\$287,653

			2007 APPROPRIATION			APPROVED & ADOPTED	
JOB (CODE AND TITLE	GRADE	FTE POS.	SALARIES	FTE POS.	SALARIES	
02	VEHICLE MAINTENANCE - 2111095						
0539	Assistant Director of Vehicle Services	18	1.0	\$58,083			
0253	Business Manager III	22	1.0	\$84,153	1.0	\$88,411	
1307	Vehicle Services Mechanic Supervisor (Sheriff's Office)	20			1.0	\$68,728	
0048	Administrative Assistant III	16			1.0	\$40,887	
2385	Vehicle Services Technician	16	2.0	\$100,162	2.0	\$105,298	
2384	Vehicle Service Man	15	8.0	\$365,994	7.0	\$391,801	
0046	Administrative Assistant I	12	1.0	\$40,902	1.0	\$43,404	
	DADIO COMMUNICATIONITECHNICAL CURRENT CAAACC		13.0	\$649,294	13.0	\$738,529	
	RADIO COMMUNICATION/TECHNICAL SUPPORT - 2111096	10	0.0	#74 000			
0046	Administrative Assistant I	12	2.0	\$71,839			
			2.0	\$71,839			
	CECUTIVE TRAINING INSTITUTE						
01	TRAINING ADMINISTRATION - 2111097						
0052	Chief Administrative Officer	24	1.0	\$119,028			
0755	Executive Director of Sheriff's Training Institute	24			1.0	\$125,050	
0068	Assistant To The Sheriff	24	1.0	\$105,827			
0819	Assistant Superintendent of Sheriff's Training Academy	23	1.0	\$82,119			
1306	Director of Employee Drug Testing (Sheriff's Office)	23	1.0	\$87,479			
1351	Assistant Correctional Superintendent	22	1.0	\$69,158			
1309	Drug Testing Supervisor	20	1.0	\$69,091			
0050	Administrative Assistant IV	18			1.0	\$56,610	
0048	Administrative Assistant III	16			1.0	\$51,555	
0047	Administrative Assistant II	14			2.0	\$88,631	
1311	Drug Testing Technician	14	2.0	\$77,683			
0046	Administrative Assistant I	12			2.0	\$78,515	
0907	Clerk V	11			1.0	\$39,312	
0935	Stenographer IV	11	1.0	\$36,662			
0906	Clerk IV	09			1.0	\$34,313	
02	TRAINING OF EMPLOYEES - 2110402		9.0	\$647,047	9.0	\$473,986	
1355	Correctional Lieutenant	CO3				\$47,462	
		CO2			2.0	\$135,012	
1361 1360	Correctional Sergeant Correctional Officer	CO2			14.0		
1341	Deputy Sheriff Sergeant	D3			1.0	\$851,393 \$72,189	
1339	Deputy Sheriff D2B	D2B			2.0	\$99,525	
1333	Deputy Sheriff II	D2B			4.0	\$220,193	
1324	County Police Captain	P4			1.0	\$103,986	
1328	County Police Officer	P1			4.0	\$286,121	
			 -		28.0	\$1,815,881	
	FORMATION TECHNOLOGY						
	INFORMATION TECHNOLOGY - 2110501						
0294	Administrative Analyst IV	22			1.0	\$88,411	
1111	Systems Analyst II	18			1.0	\$61,008	
06 OF	FICE OF PROFESSIONAL REVIEW				2.0	\$149,419	
01	PROFESSIONAL REVIEW ADMINISTRATION - 2110601						
4754	Director of Professional Review	24			1.0	\$109,373	
0048	Administrative Assistant III	16			1.0	\$48,351	
0046	Administrative Assistant I	12			1.0	\$35,905	

	2007 APPROPRIATION			PROVED DOPTED	
JOB CODE AND TITLE	GRADE	FTE POS.	SALARIES	FTE POS.	SALARIES
				3.0	\$193,629
02 INVESTIGATIONS - 2110602					
4748 Deputy Chief Investigator	22			1.0	\$73,373
4759 Deputy Director Office Prof Review	20			1.0	\$72,657
1352 Chief Correctional Officer	CO5			1.0	\$71,656
1360 Correctional Officer	CO1			2.0	\$112,603
0051 Administrative Assistant V	20			1.0	\$73,362
0640 Investigator III	18			4.0	\$240,162
0048 Administrative Assistant III	16			1.0	\$53,124
0639 Investigator II	16			4.0	\$191,012
0046 Administrative Assistant I	12			1.0	\$40,082
1330 County Police Sergeant	P2			2.0	\$156,620
1328 County Police Officer	P1			1.0	\$45,280
0698 Investigator (Doc)	IS2			11.0	\$681,560
0699 Investigator (Court Services)	IS2			6.0	\$338,128
				36.0	\$2,149,619
03 FRAUD UNIT - 2110603					
0645 Chief Investigator	24			1.0	\$106,596
1339 Deputy Sheriff D2B	D2B			2.0	\$112,444
0698 Investigator (Doc)	IS2			1.0	\$47,392
07 DRUG TESTING UNIT				4.0	\$266,432
01 DRUG TESTING GIVIT					
1306 Director of Employee Drug Testing (Sheriff's Office)	23			1.0	\$91,905
1309 Drug Testing Supervisor	20			1.0	\$72,657
1311 Drug Testing Technician	14			7.0	\$307,745
				9.0	\$472,307
TOTAL BUDGETED SALARIES AND POSITIONS		55.0	\$3,186,061	127.0	\$7,874,700
TURNOVER ADJUSTMENT			(\$119,929)		(\$449,100)
OPERATING FUNDS TOTAL		55.0	\$3,066,132	127.0	\$7,425,600

PERSONAL SERVICES - SUMMARY OF POSITIONS BY GRADE

	2 ΔΡΡΡΟ	007 PRIATION		PROVED DOPTED	
GRADE	FTE POS.	SALARIES	FTE POS.	SALARIES	
P4			1.0	\$103,986	
P2			2.0	\$156,620	
P1			5.0	\$331,401	
IS2			18.0	\$1,067,080	
D3			1.0	\$72,189	
D2B			4.0	\$211,969	
D2			4.0	\$220,193	
CO5			1.0	\$71,656	
CO3				\$47,462	
CO2			2.0	\$135,012	
CO1			16.0	\$963,996	
24	3.0	\$339,085	6.0	\$634,879	
23	6.0	\$511,288	4.0	\$351,031	
22	6.0	\$495,003	7.0	\$592,523	
20	4.0	\$248,110	7.0	\$494,284	
19	1.0	\$62,053	1.0	\$54,182	
18	4.0	\$205,794	9.0	\$519,006	
17	1.0	\$53,970			
16	5.0	\$240,798	12.0	\$594,396	
15	8.0	\$365,994	7.0	\$391,801	
14	8.0	\$323,441	10.0	\$441,234	
13	1.0	\$42,636	1.0	\$45,245	
12	5.0	\$188,195	6.0	\$267,766	
11	3.0	\$109,694	1.0	\$39,312	
09			2.0	\$67,423	
TOTAL BUDGETED SALARIES AND POSITIONS	55.0	\$3,186,061	127.0	\$7,874,700	
TURNOVER ADJUSTMENT		(119,929)		(449,100)	
OPERATING FUNDS TOTAL	55.0	\$3,066,132	127.0	\$7,425,600	



212 SHERIFF'S DEPARTMENT FOR WOMEN'S JUSTICE SERVICES

http://www.co.cook.il.us

OVERVIEW

DEPARTMENT MISSION

The purpose of the Department of Women's Justice Services (DWJS) is to help women offenders develop healthy drug-free lifestyles by healing from trauma and improving mother-child relationships

GOALS AND OBJECTIVES

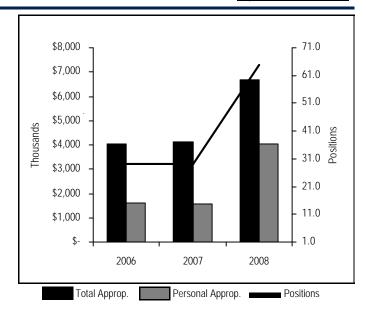
- Continue support services in education, employment, life skills, family reunification, housing and cognitive behavioral modification to provide a means for nonviolent women to successfully transition back to their families and community in an effort to reduce recidivism.
- To relieve jail overcrowding at a cost savings to the county while providing an integrated model of treatment designed specifically for women by addressing their addiction, traumas and health issues.

SUMMARY OF OPERATIONS

Established in December of 1999, DWJS administers gender and culturally responsive approaches to sanctions, programs, and services through an Integrated Model of Treatment. The Integrated Model incorporates substance abuse, mental and physical health treatment along with the necessary supportive services such as: GED/literacy, job training/placement, life skills, anger management, parenting, childcare, housing family reunification, and spirituality to enable participants to develop healthy drug-free lifestyles. DWJS Programs include: the MOM's Program, Sheriff's Female Furlough Program (SFFP), and the Women's Residential Program. The programs create an environment, through site and staff selection, program development and content materials, that reflect the realities of women's lives, and is responsive to the issues of women participants.

	Appropriations (\$thousands)					
Fund Category	2006 Adopted	2007 Adopted	2008 Approved & Adopted			
General	4,058.6	4,128.7	6,667.1			
Total	4,058.6	4,128.7	6,667.1			
	Adopted	Adopted	Adopted			
FTE Positions	29.0	29.0	65.0			

 $^{^\}star$ Grants prior to FY2008 can be found in Tab Z of the corresponding fiscal year.



MAJOR ACCOMPLISHMENTS

- The current urinalysis report shows 84.5% negative results/ upon release drug use ceases
- Nearly 200 babies have been born drug free into the MOM's program.
- To date the Department of Women's Justice has saved the County \$4,900,000.

KEY BUDGET INITIATIVES

 Reorganize Women's Justice Workforce to accurately reflect officers working within Women's Justice Programs in order to better track and therefore reduce expenditures, mainly overtime.

PROGRAMS

212 SHERIFF'S DEPARTMENT FOR WOMEN'S JUSTICE SERVICES

http://www.co.cook.il.us

MOM'S PROGRAM

The purpose of the MOM's Program is to enable drug free births and foster mother-child bonding. This is accomplished by providing gender and culturally responsive services aimed at helping women and their children lead healthy lives. The off-site community based program is designed to accommodate 8 eligible pregnant, postpartum or parenting women offenders and their voung children. When a MOM's participant receives a sentence of Probation, she is eligible for the CRP Program (administered by Adult Probation) to ensure continuity of care through the DWJS / Adult Probation collaboration. Since the inception of the MOM's Program, nearly 200 drug free babies have been born into the MOM's program. The average daily cost of a drug-addicted baby in the neo-natal unit is \$2,500, with an average stay of 10 days.

WOMEN'S RESIDENTIAL PROGRAM (WRP)

The purpose of the Women's Residential Program is to provide comprehensive substance abuse and mental health treatment utilizing the integrated model. The women participate in a modified therapeutic community setting housed inside the Cook County Jail. This program emphasizes group and individual substance abuse and mental health counseling, relationship skill building, parenting classes, sober living skills, life skills, health education and transition planning.

SHERIFF FEMALE FURLOUGH PROGRAM

The purpose of the Sheriff's Female Furlough Program (female day reporting) is to provide gender responsive programs and services to enable women offenders to lead drug free lives utilizing the integrated model of treatment. As the participants meet the requirements and progress through the program, each is awarded more independence. The participants report to the program daily for substance abuse and mental health treatment and case management services, returning to their homes each evening to care for their families. This has allowed the women to establish a primary care physician within their respective community for themselves and their children, rather than utilizing the emergency room for routine health care visits.

STATISTICS

CRITERIA	2006	2007	2008 E
M.O.M.S Average Daily Population*	16	12	16
Sheriff's Female Furlough Program - Average Daily Population*	138	100	135

STATISTICS						
CRITERIA	2006	2007	2008 E			
Female Drug Treatment Beds - Average Daily Population*	111	118	119			

^{*} New statistic in FY2006

DISTRIBUTION BY APPROPRIATION CLASSIFICATION

Department 212 Sheriff's Department for Women's Justice Services

ACCOUNT NUMBER AND TITLE	2007 EXPENDITURES	07 ADJUSTED APPROPRIATION	APPROVED & ADOPTED	DIFFERENCE
PERSONAL SERVICES				
110 / 501010 Salaries and Wages of Regular Employees	1,644,974.35	1,644,974	3,773,300	2,128,326
120 / 501210 Overtime Compensation	63,333.32	66,216	35,000	(31,216)
169 / 501490 Reclassification of Position Adjustments			3,900	3,900
185 / 501810 Professional and Technical Membership Fees	680.00	735	800	65
189 / 501950 Allowances Per Collective Bargaining Agreement	13,000.00	15,600	41,000	25,400
190 / 501970 Transportation and Other Travel Expenses for Employees		735		(735)
PERSONAL SERVICES TOTAL	\$1,721,987.67	\$1,728,261	\$3,854,000	2,125,739
CONTRACTUAL SERVICES				
217 / 520100 Transportation for Specific Activities and Purposes			2,400	2,400
223 / 520210 Food Services	142,143.04	142,152	154,400	12,248
225 / 520260 Postage	749.80	980	700	(280)
240 / 520490 Printing and Publishing	989.57	2,940	3,000	60
260 / 520830 Professional and Managerial Services	24,000.00	24,500	22,100	(2,400)
298 / 521310 Special or Cooperative Programs	2,158,583.17	2,192,060	2,520,800	328,740
CONTRACTUAL SERVICES TOTAL	\$2,326,465.58	\$2,362,632	\$2,703,400	340,768
SUPPLIES AND MATERIALS				
320 / 530100 Wearing Apparel	2,899.42	4,900	20,000	15,100
330 / 530160 Household, Laundry, Cleaning and Personal Care Supplies	4,867.08	4,900	5,000	100
333 / 530270 Institutional Supplies	25,723.91	25,725	27,600	1,875
350 / 530600 Office Supplies	9,916.83	9,800		(9,800)
353 / 530640 Books, Periodicals, Publications, Archives and Data Services	1,692.47	1,764	1,800	36
355 / 530700 Photographic and Reproduction Supplies	317.99	490	500	10
360 / 530790 Medical, Dental, and Laboratory and Supplies	5,030.68	5,390	5,500	110
388 / 531650 Computer Operation Supplies	19,115.71	19,300		(19,300)
SUPPLIES AND MATERIALS TOTAL	\$69,564.09	\$72,269	\$60,400	(11,869)
OPERATION AND MAINTENANCE				
440 / 540130 Maintenance and Repair of Office Equipment	1,657.84	1,960	2,000	40
441 / 540170 Maintenance and Repair of Data Processing Equipment and Software	391.00	391		(391)
441 / 540172 County Wide Contract for Maintenance of Data Processing Equipment			500	500
449 / 540310 Op., Maint. and Repair of Institutional Equipment	8,275.00	8,275	34,100	25,825
OPERATION AND MAINTENANCE TOTAL	\$10,323.84	\$10,626	\$36,600	25,974
RENTAL AND LEASING				
630 / 550010 Rental of Office Equipment	10,120.00	10,120		(10,120)
630 / 550018 County Wide Canon Photocopier Lease			12,700	12,700
RENTAL AND LEASING TOTAL	\$10,120.00	\$10,120	\$12,700	2,580
OPERATING FUNDS TOTAL	\$4,138,461.18	\$4,183,908	\$6,667,100	2,483,192
New/Replacement Capital Equipment Request - 71700212*				
521 / 560420 Institutional Equipment	100,278.08	100,278	28,000	(72,278)
530 / 560510 Office Furnishings and Equipment	12,345.30	15,191		(15,191)
570 / 560440 Telecommunications Equipment	144,290.00	144,290		(144,290)
579 / 560450 Computer Equipment	46,350.75	60,651		(60,651)
NEW/REPLACEMENT CAPITAL EQUIPMENT REQUEST TOTAL	\$303,264.13	\$320,410	\$28,000	(292,410)

^{*} FY2007 Adjusted Appropriation and Expenditures for all capital equipment accounts represent the year-end balance and accummulated charges, respectively from current and previous fiscal years.

Department 212 Sheriff's Department for Women's Justice Services

				2007 OPRIATION		PROVED DOPTED
JOB C	ODE AND TITLE	GRADE	FTE POS.	SALARIES	FTE POS.	SALARIES
01 AD	MINISTRATION					_
01	SUPERVISORY AND CLERICAL - 2120601					
4741	Deputy Director DWJS	23			1.0	\$92,031
4745	Program Coordinator-Sheriff	20			1.0	\$73,362
4746	Personnel Manager I	16			1.0	\$51,555
1038	Executive Director - Women's Justice Services	24	1.0	\$115,066	1.0	\$120,888
0051	Administrative Assistant V	20	1.0	\$69,828		
0292	Administrative Analyst II	19			1.0	\$65,660
0640	Investigator III	18			1.0	\$61,008
2178	Personnel Manager II	18			1.0	\$50,893
0048	Administrative Assistant III	16	1.0	\$50,565	2.0	\$105,738
0047	Administrative Assistant II	14	1.0	\$42,697	1.0	\$45,621
0671	Investigator II (Intensive Supervision)	CS2			1.0	\$62,340
			4.0	\$278,156	11.0	\$729,096
02 PR	OGRAM SERVICES					
01	M.O.M.S 2120602					
0640	Investigator III	18	1.0	\$57,702		
0048	Administrative Assistant III	16	1.0	\$49,072		
			2.0	\$106,774		
02	SHERIFF'S FEMALE FURLOUGH - 2120603					
0593	Superintendent	23	1.0	\$85,940	1.0	\$91,774
0758	Director of Security And Development	22			1.0	\$91,061
1355	Correctional Lieutenant	CO3	1.0	\$66,153	1.0	\$69,500
1361	Correctional Sergeant	CO2	1.0	\$59,665	2.0	\$124,760
1360	Correctional Officer	C01	17.0	\$884,822	25.0	\$1,567,435
			20.0	\$1,096,580	30.0	\$1,944,530
	FEMALE DRUG TREATMENT BEDS - 2120604					
1361	Correctional Sergeant	CO2			2.0	\$128,501
1360	Correctional Officer	CO1	3.0	\$150,596	22.0	\$1,246,789
			3.0	\$150,596	24.0	\$1,375,290
TOTAL	BUDGETED SALARIES AND POSITIONS		29.0	\$1,632,106	65.0	\$4,049,000
TURNO	OVER ADJUSTMENT			(\$56,002)		(\$275,700)
OPERA	ATING FUNDS TOTAL		29.0	\$1,576,104	65.0	\$3,773,300

PERSONAL SERVICES - SUMMARY OF POSITIONS BY GRADE

Department 212 Sheriff's Department for Women's Justice Services

		2007 Opriation	APPROVED & ADOPTED	
GRADE	FTE POS.	SALARIES	FTE POS.	SALARIES
CS2			1.0	\$62,340
CO3	1.0	\$66,153	1.0	\$69,500
CO2	1.0	\$59,665	4.0	\$253,261
CO1	20.0	\$1,035,418	47.0	\$2,814,224
24	1.0	\$115,066	1.0	\$120,888
23	1.0	\$85,940	2.0	\$183,805
22			1.0	\$91,061
20	1.0	\$69,828	1.0	\$73,362
19			1.0	\$65,660
18	1.0	\$57,702	2.0	\$111,901
16	2.0	\$99,637	3.0	\$157,293
14	1.0	\$42,697	1.0	\$45,621
TOTAL BUDGETED SALARIES AND POSITIONS	29.0	\$1,632,106	65.0	\$4,049,000
TURNOVER ADJUSTMENT		(56,002)		(275,700)
OPERATING FUNDS TOTAL	29.0	\$1,576,104	65.0	\$3,773,300



215 CUSTODIAN

http://www.co.cook.il.us

OVERVIEW

DEPARTMENT MISSION

To responsibly provide the daily cleaning and maintenance of a safe and sanitary work environment at Cook County facilities.

GOALS AND OBJECTIVES

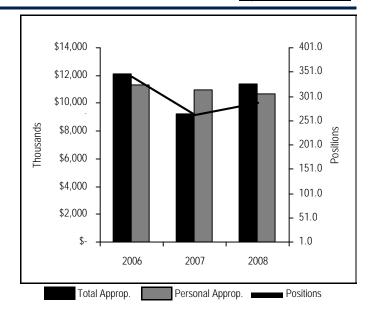
- Maintain a high standard of Custodial products that will enhance the efforts of Custodial Services.
- Advancing the efforts of all Custodial employees to maintain a high level of safe, sound and sanitary conditions for all employees and the general public who utilize the Cook County facilities.

SUMMARY OF OPERATIONS

The Custodial Services Department is responsible for providing a safe and sanitary work environment by performing daily cleaning and maintenance at the following locations: County building, Administration building, Criminal Courts building, Domestic Violence Courthouse, Juvenile Courthouse, Bridgeview Courthouse, Markham Courthouse, Mavwood Courthouse, Rolling Meadows Courthouse, and Skokie Courthouse, Sheriff's Police Headquarters, Whitcomb Building and South Campus. The primary responsibilities begin in the offices, courtrooms and chambers of sitting judges and extend throughout the entire buildings. addition to daily maintenance, custodial employees also strip and wax floors in all county hallways and lobbies. wash and sanitize stairwells, restrooms, holding cells and lockups. Custodial staff also moves office furniture, removes snow, performs grounds-keeping duties, trash and recyclables removal, and custodial supply delivery.

	Appropriations (\$thousands)					
Fund Category	2006 200 Adopted Adop		2008 Approved & Adopted			
General	12,153.3	9,223.1	11,366.3			
Total	12,153.3	9,223.1	11,366.3			
	Adopted	Adopted	Adopted			
FTE Positions	342.0	262.0	287.0			

 $^{^\}star$ Grants prior to FY2008 can be found in Tab Z of the corresponding fiscal year.



MAJOR ACCOMPLISHMENTS

- · Complete training of all shift supervisors
- Acquisition of Juvenile Court Center without equal cost increases.
- Drastic reduction in department overtime.

KEY BUDGET INITIATIVES

- Complete an audit of inventory of products and equipment relative to custodial services within the facilities and warehouse in order to reduce costs.
- Perform custodial services at Juvenile Court Center at a lower cost than the outside custodial company.

PROGRAMS

TRAINING PROGRAM

Complete training of all Custodial managers and shift supervisors in order to maintain a professional and effective workforce.

PERFORMANCE MEASURES AVAILABLE AT http://www.cookcountygov.com/taxonomy/Budget/Reports/cc_FY 2008-Q1_Performance_Report.pdf

DISTRIBUTION BY APPROPRIATION CLASSIFICATION

ACCOUNT NUMBER AND TITLE	2007 EXPENDITURES	07 ADJUSTED APPROPRIATION	APPROVED & ADOPTED	DIFFERENCE
PERSONAL SERVICES				
110 / 501010 Salaries and Wages of Regular Employees	10,128,991.70	10,360,042	10,203,600	(156,442)
120 / 501210 Overtime Compensation	42,336.52	196,497	45,800	(150,697)
130 / 501320 Salaries and Wages of Extra Employees	2,236.54			
169 / 501490 Reclassification of Position Adjustments			1,500	1,500
178 / 501660 Unemployment Compensation			12,400	12,400
PERSONAL SERVICES TOTAL	\$10,173,564.76	\$10,556,539	\$10,263,300	(293,239)
CONTRACTUAL SERVICES				
215 / 520050 Scavenger Services	150,591.30	150,635	135,900	(14,735)
235 / 520390 Contractual Maintenance Services	62,264.00	189,876	295,000	105,124
CONTRACTUAL SERVICES TOTAL	\$212,855.30	\$340,511	\$430,900	90,389
SUPPLIES AND MATERIALS				
320 / 530100 Wearing Apparel			13,200	13,200
330 / 530160 Household, Laundry, Cleaning and Personal Care Supplies	341,005.05	414,466	615,000	200,534
333 / 530270 Institutional Supplies	2,889.01	2,940	5,700	2,760
350 / 530600 Office Supplies	4,882.56	5,880		(5,880)
SUPPLIES AND MATERIALS TOTAL	\$348,776.62	\$423,286	\$633,900	210,614
OPERATION AND MAINTENANCE				
449 / 540310 Op., Maint. and Repair of Institutional Equipment	22,678.67	29,400	35,000	5,600
OPERATION AND MAINTENANCE TOTAL	\$22,678.67	\$29,400	\$35,000	5,600
RENTAL AND LEASING				
630 / 550010 Rental of Office Equipment	3,796.00	3,796		(3,796)
630 / 550018 County Wide Canon Photocopier Lease			3,200	3,200
RENTAL AND LEASING TOTAL	\$3,796.00	\$3,796	\$3,200	(596)
OPERATING FUNDS TOTAL	\$10,761,671.35	\$11,353,532	\$11,366,300	12,768
New/Replacement Capital Equipment Request - 71700215*				
521 / 560420 Institutional Equipment	502,529.22	545,591		(545,591)
530 / 560510 Office Furnishings and Equipment	17,585.22	17,585		(17,585)
579 / 560450 Computer Equipment	1,609.00	1,609		(1,609)
NEW/REPLACEMENT CAPITAL EQUIPMENT REQUEST TOTAL	\$521,723.44	\$564,785		(564,785)

^{*} FY2007 Adjusted Appropriation and Expenditures for all capital equipment accounts represent the year-end balance and accummulated charges, respectively from current and previous fiscal years.

			2007 APPROPRIATION			APPROVED & ADOPTED	
JOB (CODE AND TITLE	GRADE	FTE POS.	SALARIES	FTE POS.	SALARIES	
01 SH	HERIFF - CUSTODIAN						
01	ADMINISTRATION - 2151058						
4752	Deputy Director Sheriff	23			1.0	\$73,214	
2410	Chief Custodian	24	1.0	\$103,187	1.0	\$101,515	
0293	Administrative Analyst III	21	1.0	\$75,977	1.0	\$62,213	
0050	Administrative Assistant IV	18			1.0	\$60,622	
2405	Building Custodian II	18	1.0	\$49,698			
0048	Administrative Assistant III	16	1.0	\$50,565	1.0	\$53,124	
2412	Janitor II	X09	3.0	\$92,431	4.0	\$136,388	
			7.0	\$371,858	9.0	\$487,076	
02 Cl	USTODIAN - COUNTY BUILDING						
01	SUPERVISORY AND CLERICAL - 2151059						
2405	Building Custodian II	18	1.0	\$60,048	1.0	\$61,196	
0906	Clerk IV	09	1.0	\$31,182		\$26,728	
			2.0	\$91,230	1.0	\$87,924	
02	ELEVATOR OPERATIONS - 2151060						
2436	Elevator Starter	X15	1.0	\$33,039			
2435	Elevator Operator	X14	3.0	\$89,736			
			4.0	\$122,775			
03	JANITORIAL SERVICES - 2151061			,,			
2413	Janitor III	X10	3.0	\$109,605	2.0	\$77,841	
2412	Janitor II	X09	37.0	\$1,153,806	20.0	\$711,018	
2431	Marble Polisher	X	2.0	\$107,120	2.0	\$111,198	
			42.0	\$1,370,531	24.0	\$900,057	
ΛE	WINDOW WASHERS - 2151062		42.0	\$1,370,331	24.0	\$700,037	
2433	Window Washer I	X17	3.0	\$112,572	1.0	\$42,805	
2434	Window Washer II	X17 X18	1.0	\$38,591	1.0	Ψ+2,003	
2101	Wildow Washof II	X10			10	¢42.00E	
02 CI	USTODIAN - CRIMINAL COURTS BUILDING		4.0	\$151,163	1.0	\$42,805	
0906	SUPERVISORY AND CLERICAL - 2151063 Clerk IV	09	1.0	\$32,047	1.0	\$33,669	
0700	CICINIV	07					
			1.0	\$32,047	1.0	\$33,669	
	ELEVATOR OPERATIONS - 2151064						
4732	Information/Elevator Starter	X15			1.0	\$36,480	
4731	Information/Elevator Operator	X14		*// 400	1.0	\$33,572	
2436	Elevator Starter	X15	2.0	\$64,100			
2435	Elevator Operator	X14	7.0	\$212,716			
			9.0	\$276,816	2.0	\$70,052	
	JANITORIAL SERVICES - 2151065						
2413	Janitor III	X10	2.0	\$69,626	3.0	\$121,023	
2412	Janitor II	X09	21.0	\$657,246	26.0	\$969,126	
			23.0	\$726,872	29.0	\$1,090,149	
04	WINDOW WASHERS - 2151066						
2433	Window Washer I	X17	3.0	\$113,891	2.0	\$84,158	
2434	Window Washer II	X18	1.0	\$41,155			
			4.0	\$155,046	2.0	\$84,158	
04 Cl	USTODIAN - MAYWOOD COURTHOUSE DISTRICT 4						
01	SUPERVISORY - 2151067						
4731	Information/Elevator Operator	X14			1.0	\$32,758	

		2007 APPROPRIATION		APPROVED & ADOPTED	
JOB CODE AND TITLE	GRADE	FTE POS.	SALARIES	FTE POS.	SALARIES
2405 Building Custodian II	18	1.0	\$60,048	1.0	\$63,087
		1.0	\$60,048	2.0	\$95,845
02 JANITORIAL SERVICES - 2151068					
2413 Janitor III	X10	2.0	\$73,666	2.0	\$81,338
2412 Janitor II	X09	20.0	\$626,884	20.0	\$691,939
		22.0	\$700,550	22.0	\$773,277
04 WINDOW WASHERS - 2151069					
2433 Window Washer I	X17	3.0	\$112,025	2.0	\$84,570
		3.0	\$112,025	2.0	\$84,570
05 CUSTODIAN - DOMESTIC VIOLENCE COURTHOUSE					
01 JANITORIAL SERVICES - 2151070					
2405 Building Custodian II	18				\$46,998
2433 Window Washer I	X17			2.0	\$85,610
2413 Janitor III	X10	1.0	\$35,939	2.0	\$81,338
2412 Janitor II	X09	4.0	\$123,174	16.0	\$579,209
		5.0	\$159,113	20.0	\$793,155
02 ELEVATOR OPERATIONS - 2151071					
4732 Information/Elevator Starter	X15			1.0	\$34,296
4731 Information/Elevator Operator	X14			2.0	\$68,800
0046 Administrative Assistant I	12			1.0	\$35,475
2435 Elevator Operator	X14	3.0	\$89,172		
		3.0	\$89,172	4.0	\$138,571
06 CUSTODIAN - CRIMINAL COURT ADMIN. BUILDING					
01 SUPERVISORY AND CLERICAL - 2151072					
2405 Building Custodian II	18	1.0	\$58,249		
0906 Clerk IV	09	1.0	\$32,047		
		2.0	\$90,296		
02 ELEVATOR OPERATIONS - 2151073					
4732 Information/Elevator Starter	X15			1.0	\$36,480
4731 Information/Elevator Operator	X14			1.0	\$33,572
0046 Administrative Assistant I	12			1.0	\$33,890
2435 Elevator Operator	X14	4.0	\$119,540		
		4.0	\$119,540	3.0	\$103,942
03 JANITORIAL SERVICES - 2151074					
2413 Janitor III	X10	2.0	\$73,666	2.0	\$81,338
2412 Janitor II	X09	29.0	\$904,241	28.0	\$1,003,009
2372 Road Equipment Operator	Х	1.0	\$77,376		
		32.0	\$1,055,283	30.0	\$1,084,347
05 WINDOW WASHERS - 2151075					
2433 Window Washer I	X17	1.0	\$36,355	2.0	\$84,470
		1.0	\$36,355	2.0	\$84,470
07 MARKHAM COURTHOUSE DISTRICT 6					
01 SUPERVISORY & CLERICAL - 2151076					
4731 Information/Elevator Operator	X14			1.0	\$32,758
2405 Building Custodian II	18		.	1.0	\$61,196
0906 Clerk IV	09	1.0	\$24,247	2.0	\$59,492
		1.0	\$24,247	4.0	\$153,446
02 JANITORIAL SERVICES - 2151077					
2413 Janitor III	X10	2.0	\$71,904	3.0	\$115,795

			2007 APPROPRIATION			APPROVED & ADOPTED	
JOB (CODE AND TITLE	GRADE	FTE POS.	SALARIES	FTE POS.	SALARIES	
2412	Janitor II	X09	15.0	\$463,718	20.0	\$691,036	
			17.0	\$535,622	23.0	\$806,831	
04	WINDOW WASHERS - 2151078						
2433	Window Washer I	X17	2.0	\$77,536	2.0	\$83,549	
			2.0	\$77,536	2.0	\$83,549	
08 Sk	KOKIE COURTHOUSE DISTRICT 2						
01	SUPERVISORY AND CLERICAL - 2151079						
4731	Information/Elevator Operator	X14			1.0	\$32,758	
0906	Clerk IV	09	1.0	\$32,390	1.0	\$34,372	
2435	Elevator Operator	X14			1.0	\$34,400	
			1.0	\$32,390	3.0	\$101,530	
02	JANITORIAL SERVICES - 2151080						
2413	Janitor III	X10	3.0	\$109,605	2.0	\$80,354	
2412	Janitor II	X09	16.0	\$497,625	16.0	\$553,309	
			19.0	\$607,230	18.0	\$633,663	
04	WINDOW WASHERS - 2151081		17.0	ψου , ,200	10.0	ψοσο,σσσ	
2433	Window Washer I	X17	1.0	\$38,768	2.0	\$85,610	
2 100	Wildow Washer	XII					
00 01	DIDOEWEW COURTHOUSE DISTRICT S		1.0	\$38,768	2.0	\$85,610	
	RIDGEVIEW COURTHOUSE DISTRICT 5						
	SUPERVISORY AND CLERICAL - 2151082	V14			2.0	¢00.022	
4731	Information/Elevator Operator	X14	1.0	¢E0.240	3.0	\$99,833	
2405	Building Custodian II	18	1.0	\$58,249	1.0	¢22.770	
0906	Clerk IV	09			1.0	\$33,669	
			1.0	\$58,249	4.0	\$133,502	
	JANITORIAL SERVICES - 2151083						
2413	Janitor III	X10	3.0	\$109,605	2.0	\$80,354	
2412	Janitor II	X09	21.0	\$658,174	20.0	\$688,658	
			24.0	\$767,779	22.0	\$769,012	
04	WINDOW WASHERS - 2151084						
2433	Window Washer I	X17	2.0	\$77,536	2.0	\$85,610	
			2.0	\$77,536	2.0	\$85,610	
10 R	OLLING MEADOWS COURTHOUSE DISTRICT 3						
01	SUPERVISORY AND CLERICAL - 2151085						
4731	Information/Elevator Operator	X14			2.0	\$65,848	
2405	Building Custodian II	18			1.0	\$63,087	
0906	Clerk IV	09	1.0	\$29,967			
			1.0	\$29,967	3.0	\$128,935	
02	JANITORIAL SERVICES - 2151086					, ,,	
2413	Janitor III	X10	3.0	\$109,895	2.0	\$81,338	
2412		X09	16.0	\$502,987	14.0	\$480,897	
04	WINDOW WASHERS - 2151087		19.0	\$612,882	16.0	\$562,235	
2433	Window Washer I	X17	1.0	\$38,768	1.0	\$42,805	
2433	Window Washer II	X17 X18	1.0	φ30,700	1.0	\$42,805 \$45,442	
Z+J4	WINDOW WESTER II	A10					
			1.0	\$38,768	2.0	\$88,247	
	JVENILE COURT BUILDING						
	SUPERVISORY AND CLERICAL - 2151088			4=-			
0050	Administrative Assistant IV	18	1.0	\$56,541			

			2007 APPROPRIATION		PROVED DOPTED
JOB CODE AND TITLE		FTE POS.	SALARIES	FTE POS.	SALARIES
2413 Janitor III	X10	1.0	\$36,833		
2412 Janitor II	X09	2.0	\$63,740		
		4.0	\$157,114		<u> </u>
02 JANITORIAL SERVICES - 2151102					
2413 Janitor III	X10			2.0	\$78,431
2412 Janitor II	X09			29.0	\$1,007,151
				31.0	\$1,085,582
03 WINDOW WASHERS - 2151103					
2434 Window Washer II	X18			1.0	\$44,336
				1.0	\$44,336
TOTAL BUDGETED SALARIES AND POSITIONS		262.0	\$8,778,808	287.0	\$10,716,200
TURNOVER ADJUSTMENT			(\$337,769)		(\$512,600)
OPERATING FUNDS TOTAL		262.0	\$8,441,039	287.0	\$10,203,600

PERSONAL SERVICES - SUMMARY OF POSITIONS BY GRADE

		2007 DPRIATION		PROVED DOPTED
GRADE	FTE POS.	SALARIES	FTE POS.	SALARIES
X18	2.0	\$79,746	2.0	\$89,778
X17	16.0	\$607,451	16.0	\$679,187
X15	3.0	\$97,139	3.0	\$107,256
X14	17.0	\$511,164	13.0	\$434,299
X10	22.0	\$800,344	22.0	\$879,150
X09	184.0	\$5,744,026	213.0	\$7,511,740
Х	3.0	\$184,496	2.0	\$111,198
24	1.0	\$103,187	1.0	\$101,515
23			1.0	\$73,214
21	1.0	\$75,977	1.0	\$62,213
18	6.0	\$342,833	5.0	\$356,186
16	1.0	\$50,565	1.0	\$53,124
12			2.0	\$69,365
09	6.0	\$181,880	5.0	\$187,930
TOTAL BUDGETED SALARIES AND POSITIONS	262.0	\$8,778,808	287.0	\$10,716,200
TURNOVER ADJUSTMENT		(337,769)		(512,600)
OPERATING FUNDS TOTAL	262.0	\$8,441,039	287.0	\$10,203,600



230 COURT SERVICES DIVISION

http://www.co.cook.il.us

OVERVIEW

DEPARTMENT MISSION

To secure all the Cook County courts while in session, providing security to all courthouses, assuring enforcement and execution of all lawful orders and directions of the courts, providing for child support enforcement under Title IV-D of the Social Security Act, and such other responsibilities as from time to time may be assigned by the Sheriff of Cook County.

GOALS AND OBJECTIVES

- Implement advanced cashiering system in order to improve operations in our Civil Process division.
- Continue partnership that was formed with the Chicago Department on Aging and the Chicago Department of Human Services to assist with issues related to Evictions and the service of Orders of Protection.
- Through "Burn Camera Grant" replace all internal and external cameras to ensure prisoner security and officer safety at all court buildings.

SUMMARY OF OPERATIONS

The Court Services Department carries out the responsibilities of four major divisions; Courts, Civil, Child Support Enforcement and Research Development. The Chief of Courts Office oversees the daily security activities at all Cook County court facilities, including but not limited to; courthouse security, jury and judicial protection, implementation of policies for highrisk court cases, and enforcement of lawful court orders. Approximately 1,150 deputy sheriffs carry courthouse and courtroom security functions. The Chief of Courts office is also responsible for: the monitoring and spot-checking of overtime by personnel, interacting with other criminal justice agencies (e.g. Anti-Terrorism Task Force), networking with the presiding judges on coordinating security measures, planning and deploying manpower for mass arrests, and coordinating and ensuring training for the Court Services Department K-9 unit.

The Civil Division of the Court Services Department is the chief enforcement arm for the Circuit Court of Cook County and is responsible for the processing, service, and enforcement of court orders both foreign and domestic. The Division is separated into three (3) distinct operational Units: (1) the Clerical Unit, (2) the Civil Process Unit, and (3) the Eviction, Levy, and Warrant Unit, all supervised by one Division Chief. The

Illinois Code of Civil Procedure requires that the Sheriff dedicate sworn personnel to the service of process. The Unit serves all areas of the Cook County without exception and is responsible for the disposition of approximately 400,000 legal documents filed with the Sheriff's Department annually.

The Eviction, Levy, and Warrant Unit is separated into four (4) sections which are responsible for the enforcement of orders received from the Circuit Court. The Eviction Section is responsible for the ejection of persons unlawfully in possession of real property pursuant to Orders for Possession. The Levy Section is responsible for the seizure and disposal of real property pursuant to court order. The Warrant Section is responsible for the location and apprehension of subjects pursuant to civil warrants and body attachments. The Eviction, Levy, and Warrant Unit is responsible for the disposition of approximately 20,000 court orders per year.

The Research and Development (R&D) Division's main day-to-day functions are; creation of General Orders, Sheriff's Orders, Bulletins, Directives, and reports. R&D distributes them to all Court Services personnel. The Division further maintains an inventory of all forms created by the Court Services Division and distributes them as requested by the various districts, reviews and maintains large databases to spot trends, addresses manpower issues, maintains an inventory of all equipment, evaluates new products and technologies as they relate to the performance of duties, handles intra-Departmental awards, and coordinates security and evacuation plans for the Cook County facilities.

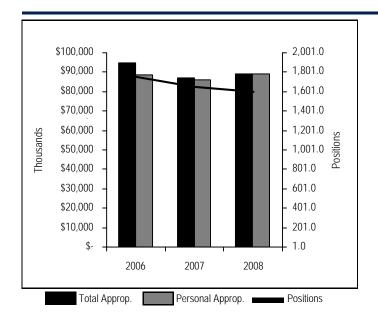
The Child Support Enforcement Division, under contract to the State of Illinois and funded by the State, serves, executes, and returns all summonses, subpoenas, writs, orders of the court, notices to withhold income for child support, notices of support obligation, and decrees of all kinds associated with the Title IV-D Child Support Enforcement Program.

	Appropriations (\$thousands)					
Fund Category	2006 Adopted	2007 Adopted	2008 Approved & Adopted			
General	95,059.1	87,124.0	89,427.9			
Total	95,059.1	87,124.0	89,427.9			
	Adopted	Adopted	Adopted			
FTE Positions	1,748.5	1,652.6	1,602.0			

^{*} Grants prior to FY2008 can be found in Tab Z of the corresponding fiscal year.

230 COURT SERVICES DIVISION

http://www.co.cook.il.us



STATISTICS						
CRITERIA	2006	2007	2008 E			

MAJOR ACCOMPLISHMENTS

- Maintained safety and security in over 420 courtrooms.
- Seven children have been rescued from unattended cars in sweltering conditions.
- Increased revenue by approximately \$5 million dollars

KEY BUDGET INITIATIVES

- Improve eviction procedure to increase efficiency
- Continually reevaluate fee schedule in order to recognize maximum revenue
- Implement new technology in civil process procedures to reduce cost

PROGRAMS

BICYCLE UNIT

Created in response to the growing number of parents leaving their children in cars in extreme heat while they attend to business in court facilities.

STATISTICS

CRITERIA	2006	2007	2008 E
Writs Served	387,556	390,000	380,000
Evictions Served	11,536	10,500	11,000
Courtrooms Served	427	427	427

DISTRIBUTION BY APPROPRIATION CLASSIFICATION

ACCOUNT NUMBER AND TITLE	2007 EXPENDITURES	07 ADJUSTED APPROPRIATION	APPROVED & ADOPTED	DIFFERENCE
PERSONAL SERVICES				
110 / 501010 Salaries and Wages of Regular Employees	84,888,497.41	84,888,497	85,458,800	570,303
120 / 501210 Overtime Compensation	1,138,561.39	1,296,546	1,250,000	(46,546)
136 / 501400 Differential Pay		588		(588)
169 / 501490 Reclassification of Position Adjustments			29,100	29,100
178 / 501660 Unemployment Compensation			12,300	12,300
185 / 501810 Professional and Technical Membership Fees	208.95	294	300	6
189 / 501950 Allowances Per Collective Bargaining Agreement	905,088.93	986,125	991,300	5,175
190 / 501970 Transportation and Other Travel Expenses for Employees	214.76	490	500	10
PERSONAL SERVICES TOTAL	\$86,932,571.44	\$87,172,540	\$87,742,300	569,760
CONTRACTUAL SERVICES				
223 / 520210 Food Services	1,810.63	1,811		(1,811)
225 / 520260 Postage	152,142.85	268,559	91,300	(177,259)
231 / 520330 Boarding and Lodging of Prisoners	150,809.00	168,588	172,300	3,712
240 / 520490 Printing and Publishing	8,735.78	12,740	12,800	60
250 / 520730 Premiums on Fidelity, Surety Bonds and Public Liability	3,105.00	3,430	3,500	70
CONTRACTUAL SERVICES TOTAL	\$316,603.26	\$455,128	\$279,900	(175,228)
SUPPLIES AND MATERIALS				
320 / 530100 Wearing Apparel	109,950.00	109,950	88,000	(21,950)
330 / 530160 Household, Laundry, Cleaning and Personal Care Supplies	2,216.58	3,420	3,500	80
333 / 530270 Institutional Supplies	46,774.76	49,735	50,000	265
350 / 530600 Office Supplies	126,870.73	116,620		(116,620)
353 / 530640 Books, Periodicals, Publications, Archives and Data Services	2,724.95	2,940	3,000	60
355 / 530700 Photographic and Reproduction Supplies	4,797.00	10,437	8,700	(1,737)
388 / 531650 Computer Operation Supplies	61,962.84	73,500		(73,500)
SUPPLIES AND MATERIALS TOTAL	\$355,296.86	\$366,602	\$153,200	(213,402)
OPERATION AND MAINTENANCE				
440 / 540130 Maintenance and Repair of Office Equipment	6,365.00	6,644	15,300	8,656
441 / 540170 Maintenance and Repair of Data Processing Equipment and Software	43,683.45	45,449	23,000	(22,449)
441 / 540172 County Wide Contract for Maintenance of Data Processing Equipment			1,800	1,800
449 / 540310 Op., Maint. and Repair of Institutional Equipment	599,876.69	615,626	603,000	(12,626)
470 / 540390 Operating Costs for the Richard J. Daley Center	490,875.00	481,058	511,000	29,942
OPERATION AND MAINTENANCE TOTAL	\$1,140,800.14	\$1,148,777	\$1,154,100	5,323
RENTAL AND LEASING				
630 / 550010 Rental of Office Equipment	103,640.80	203,740	7,100	(196,640)
630 / 550018 County Wide Canon Photocopier Lease			91,300	91,300
RENTAL AND LEASING TOTAL	\$103,640.80	\$203,740	\$98,400	(105,340)
OPERATING FUNDS TOTAL	\$88,848,912.50	\$89,346,787	\$89,427,900	81,113
New/Replacement Capital Equipment Request - 71700230*				
521 / 560420 Institutional Equipment	443,119.04	521,997	178,800	(343,197)
530 / 560510 Office Furnishings and Equipment	111,745.86	123,863	-,	(123,863)
570 / 560440 Telecommunications Equipment	482,114.45	525,754		(525,754)
579 / 560450 Computer Equipment	441,952.99	786,800		(786,800)
NEW/REPLACEMENT CAPITAL EQUIPMENT REQUEST TOTAL	\$1,478,932.34	\$1,958,414	\$178,800	(1,779,614)

^{*} FY2007 Adjusted Appropriation and Expenditures for all capital equipment accounts represent the year-end balance and accummulated charges, respectively from current and previous fiscal years.

			2007 APPROPRIATION		APPROVED & ADOPTED	
JOB C	CODE AND TITLE	GRADE		SALARIES		SALARIES
01 AE	DMINISTRATION					
01	OFFICE OF THE CHIEF DEPUTY SHERIFF - 2301028					
4747	1st Chief Deputy Sheriff	24			1.0	\$116,515
1322	Chief Deputy Sheriff	24	1.0	\$124,428	1.0	\$130,722
1560	Director of Community Based Prevention Programs	24	1.0	\$103,628		
0112	Director of Financial Control III	23	1.0	\$85,451		\$71,968
0254	Business Manager IV	23	1.0	\$91,023	1.0	\$91,723
0253	Business Manager III	22				\$71,752
1037	Director of Communications - Sheriff	21				\$73,362
0051	Administrative Assistant V	20			1.0	\$72,657
0210	Administrative Coordinator	20	1.0	\$69,828		
0050	Administrative Assistant IV	18	2.0	\$115,002	1.0	\$61,196
0048	Administrative Assistant III	16	2.0	\$92,944	1.0	\$43,881
0639	Investigator II	16	1.0	\$39,538		
0174	Bookkeeper IV	14			1.0	\$42,826
1341	Deputy Sheriff Sergeant	D3	2.0	\$110,952	2.0	\$132,277
0955	Data Entry Operator III	11			1.0	\$37,656
0906	Clerk IV	09			1.0	\$33,089
1333	Deputy Sheriff II	D2	5.0	\$254,573	1.0	\$42,616
			17.0	\$1,087,367	12.0	\$1,022,240
02	TRAINING OF PERSONNEL - 2301029					
0253	Business Manager III	22	1.0	\$81,424		
1037	Director of Communications - Sheriff	21	1.0	\$68,210		
0051	Administrative Assistant V	20	2.0	\$138,986		
1307	Vehicle Services Mechanic Supervisor (Sheriff's Office)	20	1.0	\$67,576		
0640	Investigator III	18	1.0	\$57,702		
0048	Administrative Assistant III	16	1.0	\$50,081		
0639	Investigator II	16	2.0	\$102,606		
1374	Crime Prevention Specialist	16	1.0	\$49,072		
0638	Investigator I	14	1.0	\$44,009		
1341	Deputy Sheriff Sergeant	D3	2.0	\$120,998		
0907	Clerk V	11	1.0	\$36,551		
0935	Stenographer IV	11	1.0	\$28,978		
0906	Clerk IV	09	1.6	\$48,614		
1331	Deputy Sheriff Lieutenant	D4	1.0	\$73,472		
1333	Deputy Sheriff II	D2	8.0	\$397,785		
			25.6	\$1,366,064		
03	SUPPORT SERVICES - 2301030		20.0	4.7000700.		
0050	Administrative Assistant IV	18	2.0	\$111,230		
1337	Deputy Sheriff V	18	2.0	\$95,309		
0048	Administrative Assistant III	16	1.0	\$48,496		
0906	Clerk IV	09	1.0	\$32,068	1.0	\$34,029
1333	Deputy Sheriff II	D2	36.0	\$1,834,582	8.0	\$413,420
.000	Sopary Crown in	52	42.0	\$2,121,685	9.0	\$447,449
04	INTERNAL AFFAIRS DIVISION - 2301031		12.0	721.211000	7.0	¥117,177
0061	Administrative Assistant To Sheriff	22	1.0	\$66,688		
0050	Administrative Assistant IV	18	1.0	\$53,883		
0640	Investigator III	18	1.0	\$58,249		
0954	Data Entry Operator II	09	1.0	\$27,968		
	Deputy Sheriff II	D2	5.0	\$255,069		

			2007 Appropriation		APPROVED & ADOPTED	
JOB (CODE AND TITLE	GRADE	FTE POS.	SALARIES	FTE POS.	SALARIES
0699	Investigator (Court Services)	IS2	6.0	\$299,761		
			15.0	\$761,618		
05	BUDGET PREPARATION AND FINANCIAL CONTROL - 2301058			*******		
0254	Business Manager IV	23	1.0	\$85,777		
0110	Director of Financial Control I	20			1.0	\$73,362
0047	Administrative Assistant II	14	1.0	\$35,966	1.0	\$46,237
0174	Bookkeeper IV	14	1.0	\$40,127		
0228	Cashier III	12	2.0	\$80,206	2.0	\$85,527
0907	Clerk V	11	1.0	\$35,604		
0955	Data Entry Operator III	11	2.0	\$64,397	3.0	\$146,782
0227	Cashier II	10	3.0	\$95,962	3.0	\$100,447
			11.0	\$438,039	10.0	\$452,355
06	SAFETY DIVISION - 2301032		11.0	φ430,037	10.0	\$45Z,555
1333	Deputy Sheriff II	D2	6.0	\$313,935		
1555	Deputy Shelli II	D2				
	DAVIDOLI AND THEFTERING CORRESPOND		6.0	\$313,935		
	PAYROLL AND TIMEKEEPING - 2301033	00			4.0	* / 0 004
4742	FMLA Manager	20			1.0	\$60,001
4728	Executive Assistant III	19			1.0	\$60,861
4735	Benefits Coordinator	16			1.0	\$53,124
4737	FMLA Coordinator - Sheriff	16			1.0	\$43,881
0050	Administrative Assistant IV	18			2.0	\$108,120
0246	Payroll Division Supervisor III	18			2.0	\$121,490
1337	Deputy Sheriff V	18	1.0	\$57,578		
0047	Administrative Assistant II	14	3.0	\$129,487	5.0	\$197,992
1323	Civil Writ Supervisor	14			1.0	\$42,826
1341	Deputy Sheriff Sergeant	D3	1.0	\$65,096		
0046	Administrative Assistant I	12	2.0	\$65,239		
0907	Clerk V	11	1.0	\$30,331		
0955	Data Entry Operator III	11			2.0	\$62,082
1333	Deputy Sheriff II	D2	1.0	\$47,296	1.0	\$58,434
			9.0	\$395,027	17.0	\$808,811
	VIL PROCESS DIVISION					
01	CIVIL DIVISION - SUPERVISORY - 2301035					
4749	Chief-Civil Division	23			1.0	\$71,609
1558	Deputy Chief-Civil Division	23	1.0	\$82,119		
0048	Administrative Assistant III	16	1.0	\$50,565	1.0	\$53,124
0907	Clerk V	11	1.0	\$34,250	1.0	\$37,585
			3.0	\$166,934	3.0	\$162,318
02	PROCESSING COURT ORDERS - 2301036					
1112	Systems Analyst III	20	1.0	\$56,694	1.0	\$62,393
0048	Administrative Assistant III	16			1.0	\$53,124
0047	Administrative Assistant II	14			1.0	\$39,190
0623	Assistant Real Estate Supervisor	14			1.0	\$45,781
1323	Civil Writ Supervisor	14	4.0	\$174,223	4.0	\$187,738
0046	Administrative Assistant I	12	12.0	\$474,641	20.0	\$792,777
0907	Clerk V	11	9.0	\$321,164	9.0	\$303,682
0935	Stenographer IV	11	1.0	\$28,453		
0955	Data Entry Operator III	11	19.0	\$672,659	15.0	\$574,922
0906	Clerk IV	09	13.0	\$396,544	13.0	\$435,749
0700						

			2007 APPROPRIATION		APPROVED & ADOPTED	
JOB C	CODE AND TITLE	GRADE	FTE POS.	SALARIES	FTE POS.	SALARIES
			64.0	\$2,274,352	70.0	\$2,655,510
03	PROVIDING PROCESS SERVICES - 2301037					
1321	Assistant Chief Deputy Sheriff	20	2.0	\$137,443	1.0	\$75,573
0050	Administrative Assistant IV	18			1.0	\$56,610
1337	Deputy Sheriff V	18	1.0	\$44,735		
1341	Deputy Sheriff Sergeant	D3	18.0	\$1,036,794	15.0	\$963,288
0906	Clerk IV	09	3.0	\$88,510	1.0	\$26,275
1331	Deputy Sheriff Lieutenant	D4	3.0	\$217,412	3.0	\$223,396
1339	Deputy Sheriff D2B	D2B	119.0	\$6,482,620	103.0	\$6,030,261
1333	Deputy Sheriff II	D2	5.0	\$243,990	8.0	\$439,446
	DEAL FOTATE FORFOL OCURED COMMON		151.0	\$8,251,504	132.0	\$7,814,849
	REAL ESTATE FORECLOSURES - 2301038	14	1.0	¢42.247		
0623	Assistant Real Estate Supervisor	14	1.0	\$43,346	1.0	¢70.100
1341	Deputy Sheriff Sergeant	D3	1.0	¢20.20F	1.0	\$72,189
0624	Real Estate Analyst	12	1.0	\$29,285	1.0	¢20.000
0955	Data Entry Operator III	11			1.0	\$39,099
0.5	WADDANIE LEWEC AND EVICTIONS 2201020		2.0	\$72,631	2.0	\$111,288
	WARRANTS, LEVIES AND EVICTIONS - 2301039	22			1.0	¢70 041
4752	Deputy Director Sheriff Assistant Chief Deputy Sheriff	23			1.0	\$73,341
1321	Assistant Chief Deputy Sheriff	20 22	1.0	¢77.00/	1.0	\$68,272
0253 0047	Business Manager III		1.0	\$77,896 \$30,300		
	Administrative Assistant II	14	1.0	\$38,200	1.0	¢40.42E
1341	Deputy Sheriff Sergeant	D3	4.0	\$231,752	1.0	\$69,425
0955 0906	Data Entry Operator III Clerk IV	11 09	7.0 3.0	\$259,000	1.0	\$30,194
1331	Deputy Sheriff Lieutenant	D4	2.0	\$84,587 \$145,849	1.0	\$68,540
1339	Deputy Sheriff D2B	D2B	2.0	\$98,310	62.0	\$3,642,230
1333	Deputy Sheriff II	D2	43.0	\$2,213,457	02.0	ψ3,042,230
1000	Dopaty Shain II	02	63.0	\$3,149,051	67.0	\$3,952,002
06	FOREIGN WRIT DIVISION - 2301040		03.0	\$3,149,031	67.0	\$3,932,002
4144	I.D.Systems Analyst	19	1.0	\$55,521	1.0	\$61,077
1323	Civil Writ Supervisor	14	1.0	\$43,861	1.0	ΨΟΤ,ΟΤΤ
0955	Data Entry Operator III	11	3.0	\$93,303	3.0	\$116,813
0906	Clerk IV	09	3.0	\$94,447	2.0	\$62,188
0954	Data Entry Operator II	09		****	1.0	\$31,077
			8.0	\$287,132	7.0	\$271,155
03 CC	DURTROOM ATTENDANCE SERVICE			7-21/14-		7=11,111
	COURTROOM SERVICES - SUPERVISORY - 2301041					
4751	Chief of Courts	23			1.0	\$84,975
4753	Radio Technician	18			1.0	\$50,281
1345	Sheriff Courtroom Supervisor	23	1.0	\$91,023		
1321	Assistant Chief Deputy Sheriff	20	1.0	\$66,561		
1320	Assistant To Chief Deputy Sheriff	22	1.0	\$84,153		
1337	Deputy Sheriff V	18	1.0	\$45,721		
0048	Administrative Assistant III	16			1.0	\$48,091
1341	Deputy Sheriff Sergeant	D3	2.0	\$115,832	2.0	\$131,361
1331	Deputy Sheriff Lieutenant	D4	1.0	\$71,524		
1339	Deputy Sheriff D2B	D2B	1.0	\$59,520	18.0	\$1,024,348
1333	Deputy Sheriff II	D2	1.0	\$50,896	3.0	\$171,731
			9.0	\$585,230	26.0	\$1,510,787

			2007 APPROPRIATION		APPROVED & ADOPTED	
JOB (CODE AND TITLE	GRADE	FTE POS.	SALARIES	FTE POS.	SALARIES
02	RESEARCH AND DEVELOPMENT - 2301042					
0050	Administrative Assistant IV	18			1.0	\$55,793
1333	Deputy Sheriff II	D2	1.0	\$51,085	7.0	\$383,790
			1.0	\$51,085	8.0	\$439,583
03	CRIMINAL COURTS BUILDING - 2301043					
1321	Assistant Chief Deputy Sheriff	20	1.0	\$64,443	1.0	\$75,573
1341	Deputy Sheriff Sergeant	D3	15.0	\$873,682	14.0	\$919,115
)955	Data Entry Operator III	11			1.0	\$39,312
0906	Clerk IV	09	1.0	\$26,002		
1331	Deputy Sheriff Lieutenant	D4	2.0	\$144,575	3.0	\$212,783
339	Deputy Sheriff D2B	D2B	2.0	\$106,772		
1333	Deputy Sheriff II	D2	199.0	\$10,374,860	216.0	\$11,865,499
			220.0	\$11,590,334	235.0	\$13,112,282
	TRAFFIC COURTS - 2301044	20	1.0	# /0.020		
1321	Assistant Chief Deputy Sheriff	20	1.0	\$69,828		*****
1341	Deputy Sheriff Sergeant	D3	1.0	\$59,991	3.0	\$201,443
0906	Clerk IV	09		*70.005	1.0	\$31,023
1331	Deputy Sheriff Lieutenant	D4	1.0	\$72,095	1.0	\$72,536
1339	Deputy Sheriff D2B	D2B	4.0	\$228,453	05.0	** ***
1333	Deputy Sheriff II	D2	28.0	\$1,420,919	35.0	\$1,861,413
ΛĒ	RICHARD J. DALEY CENTER - 2301045		35.0	\$1,851,286	40.0	\$2,166,415
1321	Assistant Chief Deputy Sheriff	20	1.0	\$60,962	1.0	\$69,877
1341	Deputy Sheriff Sergeant	D3	8.0	\$447,398	8.0	\$522,848
0046	Administrative Assistant I	12	0.0	Φ447,370	1.0	\$36,166
1331	Deputy Sheriff Lieutenant	D4	1.0	\$71,800	1.0	\$72,126
339	Deputy Sheriff D2B	D2B	7.0	\$354,549	1.0	\$72,120
1333	Deputy Sheriff II	D2B	175.0	\$8,981,380	191.0	\$10,273,814
333	Deputy Shelli II	DZ	192.0	\$9,916,089	202.0	\$10,974,831
06	DOMESTIC VIOLENCE COURT - 2301046		172.0	\$7,710,007	202.0	ψ10,77 4, 031
1321	Assistant Chief Deputy Sheriff	20	1.0	\$69,828	1.0	\$75,573
1341	Deputy Sheriff Sergeant	D3	5.0	\$299,048	4.0	\$256,749
0907	Clerk V	11	1.0	\$37,045	1.0	\$39,312
1331	Deputy Sheriff Lieutenant	D4	1.0	\$71,524	1.0	\$75,430
1339	Deputy Sheriff D2B	D2B	58.0	\$3,112,641	3.0	\$134,181
1333	Deputy Sheriff II	D2			53.0	\$2,867,033
			66.0	\$3,590,086	63.0	\$3,448,278
07	POLICE COURTS NORTH - 2301047					
1321	Assistant Chief Deputy Sheriff	20	1.0	\$66,561	1.0	\$73,362
1341	Deputy Sheriff Sergeant	D3	3.0	\$177,497	3.0	\$200,151
0907	Clerk V	11			1.0	\$37,405
1331	Deputy Sheriff Lieutenant	D4	1.0	\$75,430	1.0	\$75,430
1339	Deputy Sheriff D2B	D2B	18.0	\$970,351		
333	Deputy Sheriff II	D2	33.0	\$1,698,502	47.0	\$2,595,488
	WWENT COURTS CONST		56.0	\$2,988,341	53.0	\$2,981,836
	JUVENILE COURTS - 2301048 Assistant Chief Doputy Sheriff	20	2.0	\$122 E14	1.0	¢70 101
321	Assistant Chief Deputy Sheriff	20	2.0	\$132,516	1.0	\$73,131
341	Deputy Sheriff Sergeant	D3	7.0	\$405,892	8.0	\$538,908
1331	Deputy Sheriff Lieutenant	D4	2.0	\$146,087	3.0	\$215,341
1339	Deputy Sheriff D2B	D2B	2.0	\$109,912		

			2007 APPROPRIATION		APPROVED & ADOPTED	
JOB C	CODE AND TITLE	GRADE	FTE POS.	SALARIES	FTE POS.	SALARIES
1333	Deputy Sheriff II	D2	90.0	\$4,592,701	84.0	\$4,587,320
			103.0	\$5,387,108	96.0	\$5,414,700
09	DISTRICT # 2 - SKOKIE - 2301049					
1321	Assistant Chief Deputy Sheriff	20	1.0	\$69,760	1.0	\$73,362
1341	Deputy Sheriff Sergeant	D3	5.0	\$296,209	4.0	\$269,284
0906	Clerk IV	09	1.0	\$29,229	1.0	\$34,029
1331	Deputy Sheriff Lieutenant	D4	1.0	\$71,472	2.0	\$130,397
1339	Deputy Sheriff D2B	D2B	1.0	\$61,888		
1333	Deputy Sheriff II	D2	72.0	\$3,696,907	63.0	\$3,566,537
			81.0	\$4,225,465	71.0	\$4,073,609
10	DISTRICT # 3 - ROLLING MEADOWS - 2301050					
1321	Assistant Chief Deputy Sheriff	20	1.0	\$69,158	1.0	\$68,272
0050	Administrative Assistant IV	18				\$48,448
1341	Deputy Sheriff Sergeant	D3	4.0	\$237,856	5.0	\$332,690
0906	Clerk IV	09	1.0	\$32,068		
0954	Data Entry Operator II	09	1.0	\$25,185	1.0	\$26,275
1331	Deputy Sheriff Lieutenant	D4	1.0	\$72,536	1.0	\$75,430
1339	Deputy Sheriff D2B	D2B	1.0	\$57,242		
1333	Deputy Sheriff II	D2	78.0	\$4,104,395	73.0	\$4,175,814
			87.0	\$4,598,440	81.0	\$4,726,929
	DISTRICT # 4 - MAYWOOD - 2301051					
1321	Assistant Chief Deputy Sheriff	20			1.0	\$72,434
0051	Administrative Assistant V	20	1.0	\$70,873		
0050	Administrative Assistant IV	18	1.0	\$57,716		
1341	Deputy Sheriff Sergeant	D3	10.0	\$591,835	12.0	\$776,931
0046	Administrative Assistant I	12			1.0	\$35,487
0906	Clerk IV	09	1.0	\$31,130	1.0	\$32,704
1331	Deputy Sheriff Lieutenant	D4	2.0	\$148,902	3.0	\$220,092
1339	Deputy Sheriff D2B	D2B	1.0	\$52,924		
1333	Deputy Sheriff II	D2	81.0	\$4,117,396	89.0	\$4,830,834
40	DICTRICT # F DRINGE WEW 0004050		97.0	\$5,070,776	107.0	\$5,968,482
	DISTRICT # 5 - BRIDGEVIEW - 2301052	20	1.0	¢./.4.00.4	1.0	¢E0.040
	. 3	20	1.0	\$64,984	1.0	\$58,060
1341		D3	4.0	\$236,282	6.0	\$400,796
0046	Administrative Assistant I	12	1.0	\$39,521	1.0	#27.247
0907	Clerk V	11			1.0	\$36,346
0955	Data Entry Operator III	11	1.0	400 (7)	1.0	\$39,312
0954	Data Entry Operator II	09	1.0	\$28,676	1.0	Φ 7 Ε 400
1331	Deputy Sheriff Lieutenant	D4	1.0	\$75,136	1.0	\$75,430
1339 1333	Deputy Sheriff D2B Deputy Sheriff II	D2B D2	1.0 73.0	\$52,924 \$3,748,458	88.0	\$4,873,122
1333	Deputy Sherili II	D2				
13	DISTRICT # 6 - MARKHAM - 2301053		82.0	\$4,245,981	98.0	\$5,483,066
1321	Assistant Chief Deputy Sheriff	20	1.0	\$69,828	1.0	\$71,609
1341	Deputy Sheriff Sergeant	D3	8.0	\$476,309	9.0	\$589,674
0955	Data Entry Operator III	11	1.0	\$35,987	1.0	\$38,189
0906	Clerk IV	09	2.0	\$63,250	1.0	\$33,254
1331	Deputy Sheriff Lieutenant	D4	2.0	\$127,118	3.0	\$214,956
1339	Deputy Sheriff D2B	D2B	1.0	\$52,924	1.0	\$56,387
1333	Deputy Sheriff II	D2	144.0	\$7,462,966	124.0	\$6,936,407

		2007 APPROPRIATION			PROVED DOPTED
JOB CODE AND TITLE	GRADE	FTE POS.	SALARIES	FTE POS.	SALARIES
		159.0	\$8,288,382	140.0	\$7,940,476
14 MENTAL HEALTH - 2301054					
0638 Investigator I	14	1.0	\$42,107		
1341 Deputy Sheriff Sergeant	D3	1.0	\$55,902	1.0	\$69,425
1333 Deputy Sheriff II	D2	4.0	\$212,595	4.0	\$212,995
		6.0	\$310,604	5.0	\$282,420
15 JURY TRANSPORTATION UNIT - 2301055					
1333 Deputy Sheriff II	D2	5.0	\$272,548	5.0	\$292,520
		5.0	\$272,548	5.0	\$292,520
16 POLICE COURTS SOUTH - 2301056					
1321 Assistant Chief Deputy Sheriff	20	1.0	\$71,713	1.0	\$72,074
1341 Deputy Sheriff Sergeant	D3	3.0	\$185,135	4.0	\$269,986
0907 Clerk V	11			1.0	\$38,555
1331 Deputy Sheriff Lieutenant	D4	1.0	\$75,430	1.0	\$72,536
1339 Deputy Sheriff D2B	D2B	3.0	\$159,742		
1333 Deputy Sheriff II	D2	19.0	\$994,314	34.0	\$1,931,401
		27.0	\$1,486,334	41.0	\$2,384,552
05 SECURITY SERVICES					
01 COUNTY BUILDING - 2301057					
1321 Assistant Chief Deputy Sheriff	20	1.0	\$68,160	1.0	\$59,497
1339 Deputy Sheriff D2B	D2B	1.0	\$57,242		
1333 Deputy Sheriff II	D2	8.0	\$425,334	1.0	\$42,616
		10.0	\$550,736	2.0	\$102,113
TOTAL BUDGETED SALARIES AND POSITIONS		1,652.6	\$85,694,164	1,602.0	\$89,000,900
TURNOVER ADJUSTMENT			(\$2,536,999)		(\$3,542,100)
OPERATING FUNDS TOTAL		1,652.6	\$83,157,165	1,602.0	\$85,458,800

PERSONAL SERVICES - SUMMARY OF POSITIONS BY GRADE

		2007 APPROPRIATION		
GRADE	FTE POS.	SALARIES	FTE POS.	SALARIES
IS2	6.0	\$299,761		
D4	23.0	\$1,660,362	25.0	\$1,804,423
D3	103.0	\$6,024,460	102.0	\$6,716,540
D2B	222.0	\$12,018,014	187.0	\$10,887,407
D2	1,120.0	\$57,765,943	1,135.0	\$62,422,250
24	2.0	\$228,056	2.0	\$247,237
23	5.0	\$435,393	4.0	\$393,616
22	4.0	\$310,161		\$71,752
21	1.0	\$68,210		\$73,362
20	22.0	\$1,485,702	18.0	\$1,255,082
19	1.0	\$55,521	2.0	\$121,938
18	13.0	\$697,125	8.0	\$501,938
16	9.0	\$433,302	6.0	\$295,225
14	14.0	\$591,326	14.0	\$602,590
12	18.0	\$688,892	24.0	\$949,957
11	48.0	\$1,677,722	43.0	\$1,617,246
10	3.0	\$95,962	3.0	\$100,447
09	38.6	\$1,158,252	29.0	\$939,846
TOTAL BUDGETED SALARIES AND POSITIONS	1,652.6	\$85,694,164	1,602.0	\$89,000,900
TURNOVER ADJUSTMENT		(2,536,999)		(3,542,100)
OPERATING FUNDS TOTAL	1,652.6	\$83,157,165	1,602.0	\$85,458,800

OVERVIEW

DEPARTMENT MISSION

To maintain peace and order through police services that are of the highest quality and responsive to the needs of the community. Developing partnerships to prevent or reduce neighborhood problems, contributing to the safety and security of the community. We will apprehend those who commit criminal acts and provide police services that are fair, unbiased, judicious and respectful of the dignity of all individuals.

GOALS AND OBJECTIVES

- Intensify efforts at seizing and reusing assets from criminal enterprises for the enhancement and furtherance of police objectives, particularly in the focus areas of gangs and narcotics activities.
- Increase arrest rates, successful prosecutions and valid convictions through Total Quality Management strategies.
- Increase communication with citizens, communities, and the business sector for the purpose of exchanging critical criminal intelligence and crime awareness.

SUMMARY OF OPERATIONS

The Sheriff's Police Department's primary responsibility is to provide police service to the 109,300 citizens of unincorporated Cook County. In addition, the Sheriff's Police provide law enforcement service to persons throughout unincorporated areas of the County. Cook County Sheriff's Police Department is the lead law enforcement agency for all Homeland Security measures within unincorporated Cook County. The Sheriff's Police have the responsibility for security and distribution of the National Pharmaceutical Stockpile within suburban Cook County. This effort is in conjunction with the Cook County Department of Public Health. In the event of a national emergency, where thousands of first responders and citizens are in need of vaccine, or other life saving medications, the Cook County Department of Public Health currently has identified 36 distribution sites within suburban Cook County.

The Sheriff's Police, Maywood Headquarters, is currently the central receiving and distribution point for the satellite/dispensing facilities. The Department of Public Health's procedures call for the Sheriff's Police to provide transportation and site security for all 36 suburban Cook County distribution sites. The Sheriff's Police Department has responded to numerous requests

for assistance regarding special security and riot/civil protest situations within the city of Chicago and suburban Cook County. The unique manpower distribution of this department enables a quick response to these situations without creating stress on the daily duties of our personnel.

The Cook County Sheriff's Police Department is responsible for the Cook County state-of-the-art 911 dispatch center. The Commission on Accreditation for Law Enforcement Agencies (CALEA) gave its formal approval and accreditation to the Communications Center on July 12, 2003, at its national conference in Michigan, following a nearly Detroit, application and compliance process. Communications Center receives emergency and nonemergency calls from all unincorporated residents requesting police or fire service. In addition, all emergency cellular telephone calls that originate from suburban Cook County are received and dispatched from the center. Using the latest technology, the 911 center is now able to triangulate the location of the person making the emergency cell phone call. addition, calls are received and dispatched for police and fire service for the following seven (7) municipalities, Dixmoor, Ford Heights, Golf, Northlake, Phoenix, Robbins, and Stone Park. The 911 center has the capability of receiving and dispatching citizen's requests for 911 service for 111 municipalities within the County. Additionally, calls for service and dispatch are handled for the Cook County Forest Preserve Police Department and the Cook County Sheriff's Office.

The Sheriff's Police Department's responsibilities include supporting the 118 municipalities that comprise suburban Cook County. Our agency is constitutionally mandated to assist any municipality that is unable to provide police protection to their citizens. The Cook County Sheriff's Police are separated into three divisions; Patrol, Investigations, and Administration. Within these separate Divisions, numerous units fall under the enforcement and support aspect of law enforcement. These units proactively suppress crime while enforcing state, local, and federal laws. These units commit numerous hours in an effort to make our communities safer.

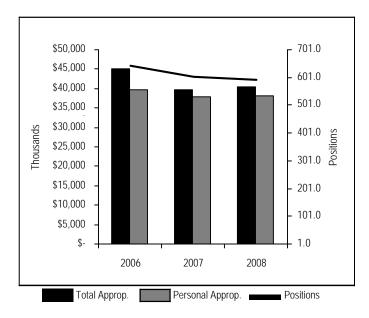
	Appropriations (\$thousands)				
Fund Category	2006 Adopted	2007 Adopted	2008 Approved & Adopted		
General	44,979.0	39,655.0	40,485.2		

231 POLICE DEPARTMENT

http://www.co.cook.il.us

	Appropriations (\$thousands)					
Fund Category	2006 Adopted	2007 Adopted	2008 Approved & Adopted			
Total	44,979.0	39,655.0	40,485.2			
	Adopted	Adopted	Adopted			
FTE Positions	645.0	604.0	594.0			

^{*} Grants prior to FY2008 can be found in Tab Z of the corresponding fiscal year.



MAJOR ACCOMPLISHMENTS

 Broke up a pit bull fighting ring in South Holland that resulted in the largest seizure of dogs intended for combat in state history

KEY BUDGET INITIATIVES

- Continue to seek out possible additional ordinances in order to increase revenue.
- Proposing the installation of "red light cameras" which will promote safety and increase revenues.
- Enacted a new vehicle towing ordinance that allows Sheriff's Police to tow and impound vehicles which will raise more than one million dollars in new revenues.

PROGRAMS DOG FIGHTING TASK FORCE

Dog Fighting Task Force combats the growing incidents of dog fighting occurring across Cook County. The Task Force includes officers dedicated to investigating dog fighting issues as well as members from the public sector such as Cook County Commissioners, Cook County Animal Control, and the U.S. Postal Service.

CABS (CRIMINAL APPREHENSION BOOKING SYSTEM)

The Criminal Apprehension and Booking System, also known as Live Scan, is the main computer booking and fingerprinting system for offenders charged with criminal offenses throughout suburban Cook County. The Unit maintains Live Scan computer systems at 122 suburban police agencies, including the Cook County Sheriff's Police.

HELICOPTER TASK FORCE

The Cook County Sheriff' Police Department is working jointly with the Chicago Police Department on a helicopter task force. The unit's main objective is to provide assistance to all Cook County law enforcement agencies as well as providing Homeland Security with assistance by checking the most vulnerable sites on a regular basis. The helicopter can also reduce the number of accidents resulting from police cases as the helicopter can safely monitor the fleeing subject from the air. This allows chase cars to keep a safe distance from the fleeing vehicle.

STATISTICS

CRITERIA	2006	2007	2008 E
Warrants Processed	88,507	88,000	88,000
Traffic Warnings/Citations	52,744	50,000	52,000
Evidence Handled and Prints Processed	71,037	72,000	81,100
Citizen Requests for Service	168,981	170,000	175,000

DISTRIBUTION BY APPROPRIATION CLASSIFICATION

ACCOUNT NU	JMBER AND TITLE	2007 EXPENDITURES	07 ADJUSTED APPROPRIATION	APPROVED & ADOPTED	DIFFERENCE
PERSONAL S	SERVICES				
110 / 501010	Salaries and Wages of Regular Employees	36,838,348.45	36,838,348	36,616,500	(221,848)
120 / 501210	Overtime Compensation	2,460,541.94	2,575,294	1,500,000	(1,075,294)
133 / 501360	Per Diem Personnel	104,994.35	124,819	142,900	18,081
136 / 501400	Differential Pay	239,125.00	388,962	240,900	(148,062)
169 / 501490	Reclassification of Position Adjustments			29,300	29,300
178 / 501660	Unemployment Compensation			15,100	15,100
185 / 501810	Professional and Technical Membership Fees	1,385.00	2,940	3,000	60
189 / 501950	Allowances Per Collective Bargaining Agreement	340,214.79	319,279	381,500	62,221
190 / 501970	Transportation and Other Travel Expenses for Employees	499.00	2,450	2,500	50
PERSONAL S	SERVICES TOTAL	\$39,985,108.53	\$40,252,092	\$38,931,700	(1,320,392)
CONTRACTU	AL SERVICES				
213 / 520010	Ambulance and Patient Transportation Service	11,620.00	11,760	12,000	240
215 / 520050	Scavenger Services		6,370		(6,370)
217 / 520100	Transportation for Specific Activities and Purposes	4,650.26	5,880	7,000	1,120
224 / 520240	Cable Casting	2,448.80	3,430	3,500	70
225 / 520260	Postage	22,147.76	25,600	35,000	9,400
228 / 520280	Delivery Services		980	1,000	20
240 / 520490	Printing and Publishing	24,457.44	24,500	41,400	16,900
272 / 521050	Medical Consultation Services			32,500	32,500
291 / 521266	Confiscated Vehicles in Accordance with Illinois Revised Statutes	1,670.00	2,450	5,000	2,550
CONTRACTU	AL SERVICES TOTAL	\$66,994.26	\$80,970	\$137,400	56,430
SUPPLIES AN	ND MATERIALS				
320 / 530100	Wearing Apparel	7,055.70	22,540	26,000	3,460
330 / 530160	Household, Laundry, Cleaning and Personal Care Supplies	3,181.93	5,880	10,000	4,120
333 / 530270	Institutional Supplies	49,804.73	53,214	54,300	1,086
350 / 530600	Office Supplies	58,764.46	58,800		(58,800)
353 / 530640	Books, Periodicals, Publications, Archives and Data Services	10,019.97	23,902	2,000	(21,902)
355 / 530700	Photographic and Reproduction Supplies	26,539.71	36,064	36,800	736
360 / 530790	Medical, Dental, and Laboratory and Supplies	10,100.05	9,800	7,000	(2,800)
388 / 531650	Computer Operation Supplies	24,312.97	29,400		(29,400)
SUPPLIES AN	ND MATERIALS TOTAL	\$189,779.52	\$239,600	\$136,100	(103,500)
OPERATION A	AND MAINTENANCE				
401 / 540010	Fuel Oil/Heat	646.00	1,990	2,600	610
402 / 540030	Water and Sewer	3,401.25	6,774		(6,774)
410 / 540050	Electricity	2,950.30	3,116	4,700	1,584
440 / 540130	Maintenance and Repair of Office Equipment	16,145.79	73,059	436,800	363,741
441 / 540170	Maintenance and Repair of Data Processing Equipment and Software	10,421.90	60,841		(60,841)
441 / 540172	County Wide Contract for Maintenance of Data Processing Equipment			11,500	11,500
449 / 540310	Op., Maint. and Repair of Institutional Equipment	300,703.36	298,340	305,300	6,960
450 / 540350	Maintenance and Repair of Plant Equipment			15,000	15,000
OPERATION A	AND MAINTENANCE TOTAL	\$334,268.60	\$444,120	\$775,900	331,780
RENTAL AND	LEASING				
630 / 550010	Rental of Office Equipment	153,568.27	173,556	114,000	(59,556)
630 / 550018	County Wide Canon Photocopier Lease			58,600	58,600
634 / 550060	Rental of Automotive Equipment	148,261.16	156,889	171,500	14,611
660 / 550130	Rental of Facilities		13,000		(13,000)
RENTAL AND	LEASING TOTAL	\$301,829.43	\$343,445	\$344,100	655
CONTINGEN	CY				
810 / 580340	Contingency Fund - For Confidential Investigation		1,277		(1,277)
818 / 580033	Reimbursement to Designated Fund	134,547.96	340,000	160,000	(180,000)
819 / 580420	Appropriation Transfer for Corporate Fund/Reimbursement to Corporate		(150,557)		150,557
CONTINCE	Fund	****		44/0000	/00 75-1
CONTINGENO	JY IUIAL	\$134,547.96	\$190,720	\$160,000	(30,720)

DISTRIBUTION BY APPROPRIATION CLASSIFICATION

ACCOUNT NUMBER AND TITLE	2007 EXPENDITURES	07 ADJUSTED APPROPRIATION	APPROVED & ADOPTED	DIFFERENCE
OPERATING FUNDS TOTAL	\$41,012,528.30	\$41,550,947	\$40,485,200	(1,065,747)
New/Replacement Capital Equipment Request - 71700231*				
521 / 560420 Institutional Equipment	26,497.28	26,497	125,168	98,671
530 / 560510 Office Furnishings and Equipment	335,376.72	339,992	75,941	(264,051)
540 / 560430 Medical, Dental and Laboratory Equipment	21,391.73	21,392		(21,392)
550 / 560620 Automotive Equipment	13,650.50	13,651		(13,651)
570 / 560440 Telecommunications Equipment	742,018.66	742,019		(742,019)
579 / 560450 Computer Equipment	851,115.80	863,180	217,433	(645,747)
590 / 567020 Equipment or Improvements Not Otherwise Classified	1,033,333.22	1,036,215		(1,036,215)
NEW/REPLACEMENT CAPITAL EQUIPMENT REQUEST TOTAL	\$3,023,383.91	\$3,042,946	\$418,542	(2,624,404)

^{*} FY2007 Adjusted Appropriation and Expenditures for all capital equipment accounts represent the year-end balance and accummulated charges, respectively from current and previous fiscal years.

			2007 APPROPRIATION		APPROVED & ADOPTED	
JOB (CODE AND TITLE	GRADE	FTE POS.	SALARIES	FTE POS.	SALARIES
01 AE	DMINISTRATION					
01	OFFICE OF THE CHIEF - 2310996					
1325	County Police Chief	24	1.0	\$124,429	1.0	\$130,724
0056	Project Director	22	1.0	\$66,561		
0051	Administrative Assistant V	20	1.0	\$64,984	1.0	\$70,770
0048	Administrative Assistant III	16	2.0	\$95,968	2.0	\$107,374
1310	First Deputy Chief of Police	P7	1.0	\$120,288		
1326	County Police Lieutenant	P3	1.0	\$83,777		
1330	County Police Sergeant	P2	1.0	\$71,840		
1328	County Police Officer	P1	2.0	\$135,912	1.0	\$65,988
			10.0	\$763,759	5.0	\$374,856
02	OFFICE OF THE DEPUTY CHIEF - 2310997			,,		,,
4729	Executive Assistant IV	20			1.0	\$68,272
0048	Administrative Assistant III	16	1.0	\$52,094		
1310	First Deputy Chief of Police	P7			1.0	\$122,694
1329	County Police Assistant Chief	P6	1.0	\$107,368		
1328	County Police Officer	P1		\$1		
	•		2.0	\$159,463	2.0	\$190,966
03	INTERNAL INVESTIGATIONS UNIT - 2310998		2.0	\$137,403	2.0	\$170,700
0048	Administrative Assistant III	16	1.0	\$52,094		
1326	County Police Lieutenant	P3	2.0	\$177,095		
1020	outing Folioc Eloutorality	. 5				
	AND MALE TO A THOUGH A THOUGH AND THE TOTAL OF THE TOTAL		3.0	\$229,189		
	COMMUNITY RELATIONS UNIT - 2310999	24	1.0	* 07,700		
1308	Director of Adjunct Services	24	1.0	\$86,628		
0050	Administrative Assistant IV	18	1.0	\$51,646		
0046	Administrative Assistant I	12	1.0	\$32,306		
1328	County Police Officer	P1	6.0	\$364,155		
05	VICE UNIT - 2311400		9.0	\$534,735		
0935	Stenographer IV	11	1.0	\$36,579		
1330	County Police Sergeant	P2	2.0	\$163,519	1.0	\$76,235
1328	County Police Officer	P1	15.0	\$958,511	6.0	\$451,103
.020	county i choos critical					
04	SPECIAL OPERATIONS - 2311001		18.0	\$1,158,609	7.0	\$527,338
1312	Police Commander	24	1.0	\$101,630		
0047	Administrative Assistant II	14	1.0	\$43,576	1.0	\$45,781
1324	County Police Captain	P4	1.0	ψ 4 3,370	1.0	\$103,986
1326	County Police Lieutenant	P3			1.0	\$62,906
1330	County Police Sergeant	P2	1.0	\$82,699	2.0	\$166,377
1328	County Police Officer	P1	17.0	\$1,045,069	16.0	\$974,083
1020	odally Foliac Officer		20.0	\$1,272,974	21.0	\$1,353,133
07	HOMELAND SECURITY - 2311002		20.0	\$1,272,774	21.0	\$1,333,133
4740	Homeland Security Coordinator	23			1.0	\$78,572
1313	Police Commander - Bomb Squad	24	1.0	\$104,507	1.0	\$109,795
1330	County Police Sergeant	P2		•	1.0	\$91,256
1328	County Police Officer	P1	10.0	\$616,008	12.0	\$744,952
	•		11.0	\$720,515	15.0	\$1,024,575
08	E.S.D.A 2310108		11.5	7.20,010	10.0	÷.,521,070
0596	Director of E.S.D.A.	23	1.0	\$68,160		

			2007 APPROPRIATION		APPROVED & ADOPTED	
JOB (CODE AND TITLE	GRADE	FTE POS.	SALARIES	FTE POS.	SALARIES
0050	Administrative Assistant IV	18	2.0	\$105,765		
0048	Administrative Assistant III	16	1.0	\$50,135		
0046	Administrative Assistant I	12	1.0	\$32,019		
			5.0	\$256,079	·	
02 M	ANAGEMENT SERVICES BUREAU					
01	OFFICE OF THE DEPUTY CHIEF - 2311003					
1303	Drug Testing Supervisor II	22	1.0	\$82,119		\$68,272
0048	Administrative Assistant III	16			1.0	\$49,269
1329	County Police Assistant Chief	P6	1.0	\$107,368	1.0	\$112,799
1328	County Police Officer	P1	1.0	\$71,355		
			3.0	\$260,842	2.0	\$230,340
02	GENERAL SUPPORT SECTION - 2311004			7,- :-		7=20,010
0048	Administrative Assistant III	16	1.0	\$50,653		
2384	Vehicle Service Man	15	2.0	\$95,238	2.0	\$102,877
0047	Administrative Assistant II	14	1.0	\$43,592	1.0	\$44,858
1324	County Police Captain	P4	1.0	\$65,772		
1328	County Police Officer	P1	3.0	\$180,813	2.0	\$132,362
	•		8.0	\$436,068	5.0	\$280,097
03	PLANNING AND RESEARCH UNIT - 2311005		0.0	\$430,000	5.0	\$200,077
4757	Director of Suburban Services-Sheriff	24			1.0	\$103,048
0051	Administrative Assistant V	20			1.0	\$73,362
2215	I.D. Systems Technician	19			1.0	\$62,213
1106	Programmer II	18	1.0	\$57,702	1.0	\$61,196
0047	Administrative Assistant II	14			1.0	\$46,175
0907	Clerk V	11			1.0	\$35,719
0955	Data Entry Operator III	11			1.0	\$37,444
1326	County Police Lieutenant	Р3	1.0	\$90,595	2.0	\$168,516
1330	County Police Sergeant	P2			1.0	\$74,788
1328	County Police Officer	P1	1.0	\$60,145	4.0	\$246,921
			3.0	\$208,442	14.0	\$909,382
04	PERSONNEL AND FINANCE SECTION - 2311006					
0742	Personnel Manager V	22			1.0	\$73,243
0145	Accountant V	19	1.0	\$65,539	1.0	\$68,855
0705	Personnel Analyst III	17	2.0	\$110,501	2.0	\$116,211
0048	Administrative Assistant III	16			1.0	\$54,729
0047	Administrative Assistant II	14	1.0	\$45,338	1.0	\$45,008
1328	County Police Officer	P1	1.0	\$58,677		
			5.0	\$280,055	6.0	\$358,046
	CABS UNIT - 2311401					
0254	Business Manager IV	23	1.0	\$71,729		
1114	Systems Analyst V	23			1.0	\$79,012
2215	I.D. Systems Technician	19	5.0	\$300,948	3.0	\$193,727
٥,	ACCET FORFEITURE 0044007		6.0	\$372,677	4.0	\$272,739
06 1328	ASSET FORFEITURE - 2311007 County Police Officer	P1	2.0	\$126,626	1.0	\$61,007
1320	county i dice officer	11				
07	TRAINING SECTION - 2311008		2.0	\$126,626	1.0	\$61,007
1041	Director of Police Training	24	1.0	\$90,971		
0046	Administrative Assistant I	12	1.0	\$39,304		

			2007 APPROPRIATION		APPROVED & ADOPTED	
JOB (CODE AND TITLE	GRADE	FTE POS.	SALARIES	FTE POS.	SALARIES
1328	County Police Officer	P1	1.0	\$65,988		
			3.0	\$196,263		
08	ADMINISTRATIVE TOWS / VEHICLE SECTION - 2311009					
0251	Business Manager I	18			1.0	\$60,745
0047	Administrative Assistant II	14	1.0	\$45,713		
0907	Clerk V	11			1.0	\$32,194
1324	County Police Captain	P4			1.0	\$103,986
1330	County Police Sergeant	P2	1.0	\$75,624		
1328	County Police Officer	P1	1.0	\$65,989	3.0	\$190,375
			3.0	\$187,326	6.0	\$387,300
	TRAINING SECTION - 2311010					
1328	County Police Officer	P1	1.0	\$58,677		
			1.0	\$58,677		
	SPECIAL SERVICES/SECURITY DETAIL - 2311011	24	1.0	\$104,106		
0207 0208	Commander of Special Services	22	1.0 4.0	\$104,106	3.0	\$322,641
0208	Security Specialist II Security Specialist I	17	1.0	\$529,542 \$53,970	3.0	\$322,041
1328	County Police Officer	17 P1	1.0	\$58,677		\$40,114
1320	County Folice Officer	1 1				¢2/0.7EE
11	EVIDENCE/RECOVERED PROPERTY - 2311012		7.0	\$546,295	3.0	\$368,755
1330	County Police Sergeant	P2			1.0	\$87,758
1328	County Police Officer	P1			2.0	\$125,083
	y				3.0	\$212,841
15	CRIMINALISTICS SECTION - 2311013				3.0	Ψ212,041
0047	Administrative Assistant II	14			1.0	\$47,632
1330	County Police Sergeant	P2	1.0	\$76,497	2.0	\$175,652
1328	County Police Officer	P1	17.0	\$1,044,965	15.0	\$919,605
			18.0	\$1,121,462	18.0	\$1,142,889
03 IN	TELLIGENCE AND INVESTIGATIVE SECTION					
01	SSNT UNIT - 2311014					
1312	Police Commander	24			1.0	\$106,773
1328	County Police Officer	P1			16.0	\$955,199
					17.0	\$1,061,972
02	NARCOTICS UNIT - 2311015					
1312	Police Commander	24			1.0	\$106,773
1326	County Police Lieutenant	P3			1.0	\$88,016
1330	County Police Sergeant	P2			3.0	\$255,121
1328	County Police Officer	P1			20.0	\$1,262,284
					25.0	\$1,712,194
	GANG TACTICAL UNIT (GTU) - 2311016	_		446		
1312	Police Commander	24	1.0	\$101,630		
0046	Administrative Assistant I	12		**	1.0	\$41,707
1324	County Police Captain	P4	1.0	\$86,755	1.0	\$69,100
1326	County Police Lieutenant	P3	1.0	\$79,040	1.0	\$85,476
1330	County Police Sergeant	P2	8.0	\$606,972	6.0	\$495,257
1328	County Police Officer	P1	43.0	\$2,618,086	29.0	\$1,781,755
			54.0	\$3,492,483	38.0	\$2,473,295

			2007 APPROPRIATION				APPROVED & ADOPTED	
JOB (CODE AND TITLE	GRADE	FTE POS.	SALARIES	FTE POS.	SALARIES		
04 OF	PERATIONAL SUPPORT BUREAU							
01	COMMUNICATIONS SECTION - 2311017							
4733	Telecommunicator	17			32.0	\$1,792,593		
0818	Director of Communications Center	23	1.0	\$87,295	1.0	\$91,144		
2215	I.D. Systems Technician	19			1.0	\$51,555		
1344	Radio Dispatcher	17	32.0	\$1,672,755				
2329	Electrical Mechanic	X	1.0	\$73,112	1.0	\$75,504		
			34.0	\$1,833,162	35.0	\$2,010,796		
02	RECORDS SECTION - 2311018							
0047	Administrative Assistant II	14	1.0	\$45,342	3.0	\$145,309		
1004	Telephone Operator IV	14	4.0	\$179,151	1.0	\$48,596		
0907	Clerk V	11	1.0	\$29,117	1.0	\$30,757		
0955	Data Entry Operator III	11	6.0	\$215,125	6.0	\$248,661		
1326	County Police Lieutenant	P3	1.0	\$85,371				
1328	County Police Officer	P1	1.0	\$65,988				
			14.0	\$620,094	11.0	\$473,323		
05 FII	ELD OPERATIONS							
01	HELICOPTER UNIT - 2311019							
0048	Administrative Assistant III	16			1.0	\$54,729		
1329	County Police Assistant Chief	P6			1.0	\$112,801		
1328	County Police Officer	P1			1.0	\$55,052		
					3.0	\$222,582		
02	ADMINISTRATION UNIT - SPECIAL SERVICES - 2311020							
1312	Police Commander	24			1.0	\$106,773		
0046	Administrative Assistant I	12			1.0	\$38,921		
0907	Clerk V	11	1.0	\$32,100				
0955	Data Entry Operator III	11	2.0	\$70,956				
1328	County Police Officer	P1	4.0	\$247,386	2.0	\$119,684		
			7.0	\$350,442	4.0	\$265,378		
03	UNIFORMED PATROL - 2311021							
1312	Police Commander	24	2.0	\$203,260	2.0	\$204,864		
1324	County Police Captain	P4	1.0	\$98,977				
1326	County Police Lieutenant	P3	10.0	\$826,389	11.0	\$955,586		
1330	County Police Sergeant	P2	30.0	\$2,265,579	27.0	\$2,169,169		
1328	County Police Officer	P1	225.0	\$13,622,304	200.0	\$12,247,273		
			268.0	\$17,016,509	240.0	\$15,576,892		
04	INVESTIGATION AND YOUTH SECTION - 2311022							
1312	Police Commander	24	1.0	\$93,368				
0048	Administrative Assistant III	16		\$38,917	1.0	\$41,894		
0907	Clerk V	11			1.0	\$38,953		
1326	County Police Lieutenant	P3	1.0	\$86,653	1.0	\$86,406		
1330	County Police Sergeant	P2	5.0	\$386,369	3.0	\$237,100		
1328	County Police Officer	P1	33.0	\$2,000,905	44.0	\$2,686,031		
			40.0	\$2,606,212	50.0	\$3,090,384		
06	OVERWEIGHT TRUCK ENFORCEMENT - 2311024							
1324	County Police Captain	P4	1.0	\$98,977				
1330	County Police Sergeant	P2	1.0	\$75,624	1.0	\$79,469		
1328	County Police Officer	P1	3.0	\$190,454	13.0	\$821,633		
			5.0	\$365,055	14.0	\$901,102		

		2007 APPROPRIATION		APPROVED & ADOPTED	
JOB CODE AND TITLE	GRADE	FTE POS.	SALARIES	FTE POS.	SALARIES
07 FUGITIVE SECTION					
01 OPERATIONS AND SUPPORT - 2311027					
0050 Administrative Assistant IV	18	1.0	\$45,894	1.0	\$46,998
0048 Administrative Assistant III	16	1.0	\$47,455	1.0	\$51,822
0047 Administrative Assistant II	14			11.0	\$513,180
0936 Stenographer V	13	13.0	\$535,861		
0046 Administrative Assistant I	12	1.0	\$37,047		
0907 Clerk V	11	1.0	\$31,542		
1326 County Police Lieutenant	P3	1.0	\$87,843	1.0	\$83,040
1330 County Police Sergeant	P2	2.0	\$146,701	2.0	\$170,562
1328 County Police Officer	P1	25.0	\$1,541,436	29.0	\$1,820,712
		45.0	\$2,473,779	45.0	\$2,686,314
TOTAL BUDGETED SALARIES AND POSITIONS		604.0	\$37,647,792	594.0	\$38,168,500
TURNOVER ADJUSTMENT			(\$1,655,747)		(\$1,552,000)
OPERATING FUNDS TOTAL		604.0	\$35,992,045	594.0	\$36,616,500

PERSONAL SERVICES - SUMMARY OF POSITIONS BY GRADE

		2007 APPROPRIATION		
GRADE	FTE POS.	SALARIES	FTE POS.	SALARIES
X	1.0	\$73,112	1.0	\$75,504
P7	1.0	\$120,288	1.0	\$122,694
P6	2.0	\$214,736	2.0	\$225,600
P4	4.0	\$350,481	3.0	\$277,072
P3	18.0	\$1,516,763	18.0	\$1,529,946
P2	52.0	\$3,951,424	50.0	\$4,078,744
P1	413.0	\$25,198,127	416.0	\$25,661,102
24	10.0	\$1,010,529	8.0	\$868,750
23	3.0	\$227,184	3.0	\$248,728
22	6.0	\$478,222	4.0	\$464,156
20	1.0	\$64,984	3.0	\$212,404
19	6.0	\$366,487	6.0	\$376,350
18	5.0	\$261,007	3.0	\$168,939
17	35.0	\$1,837,226	34.0	\$1,954,918
16	7.0	\$387,316	7.0	\$359,817
15	2.0	\$95,238	2.0	\$102,877
14	9.0	\$402,712	20.0	\$936,539
13	13.0	\$535,861		
12	4.0	\$140,676	2.0	\$80,628
11	12.0	\$415,419	11.0	\$423,728
TOTAL BUDGETED SALARIES AND POSITIONS	604.0	\$37,647,792	594.0	\$38,168,500
TURNOVER ADJUSTMENT		(1,655,747)		(1,552,000)
OPERATING FUNDS TOTAL	604.0	\$35,992,045	594.0	\$36,616,500

OVERVIEW

DEPARTMENT MISSION

To provide non-violent offenders a safe program based on military discipline, fundamental vocational skills, education, and alcohol/substance abuse treatment. The program offers sentenced inmates the opportunity for involvement in their own discipline during short-term impact incarceration with benefits to both the offender and the community. For the offender, it is a change in lifestyle, increased knowledge and responsible behavior. For society, it is the return of a man to the free community, who, with a heightened sense of awareness and a respect for himself and others, is willing and able to become a productive member of society.

GOALS AND OBJECTIVES

- Implement a grant-writing program to explore opportunities that are available to the inmate population for the purpose of educational and vocational curriculum expansion.
- Develop a survey for the employees of the Criminal Courts system to determine the effectiveness of the relationship between the Boot Camp and the courts.
- Create an on-site vocational skill training program utilizing existing space at Boot Camp

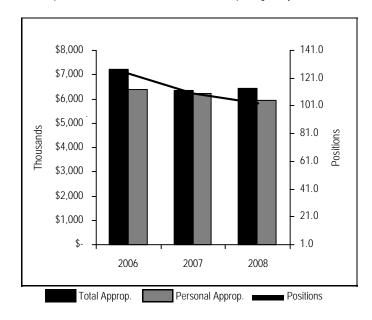
SUMMARY OF OPERATIONS

The Cook County Boot Camp is a 240-bed facility. At maximum operating capacity there would be five separate platoons, each comprised of forty-eight inmates. The inmates are sentenced after conviction or plea bargaining to an 18-week boot camp incarceration followed by an 8-month period of intense supervision. They must sign a contractual agreement with Cook County in order to participate in the Boot Camp program. Inmate Qualification Eligibility for participation in the Boot Camp is mandated by the following state statutes: 55 ILCS 5/3-15003.5; 730 ILCS 5/5-3-2; 730 ILCS 5/5-5-3; 730 ILCS 5/5-6-4; 730 ILCS 5/5 8-1.2. These statutes specify that inmates will qualify for the program by: 1. Being between 17 and 35 years of age. 2. Having not committed a violent or sex-related crime. 3. Having not served more than one (1) previous term of incarceration in a state prison. 4. Having passed a physical examination. 5. Being capable of handling intense Inmate Population The mental/physical situations. individuals served by this program have personally agreed to accept this alternative sentence. Through our program, we hope to change the type of lifecycle the offender is traveling with strict, military style discipline,

education, rehabilitation, and intense supervision during post release.

	Appropriations (\$thousands)				
Fund Category	2006 Adopted	2007 Adopted	2008 Approved & Adopted		
General	7,211.0	6,336.7	6,419.2		
Total	7,211.0	6,336.7	6,419.2		
	Adopted	Adopted	Adopted		
FTE Positions	124.2	110.0	103.0		

^{*} Grants prior to FY2008 can be found in Tab Z of the corresponding fiscal year.



MAJOR ACCOMPLISHMENTS

- Began an on-site computer repair/recycling program for three college credit hours.
- Created partnership with West Side Technical Institute; 222 participants gained employment.
- The average reading level has raised 2 grade levels, math skills have raised 1.5 grade levels.

KEY BUDGET INITIATIVES

 Attempt to increase funding from other sources through state and federal grants and programs.

PROGRAMS

EDUCATION

Upon arrival at the Boot Camp, each detainee takes a basic educational achievement test to assess their level of ability in math and reading. Each detainee is then assigned to an educational track according to their skill level. Literacy courses, GED training, English as a Second Language classes and basic computer skills training are among the educational programs offered

VOCATIONAL PROGRAMS

This educational program teaches inmates basic working skills in the areas of building maintenance, carpentry, electricity, plumbing and wall boarding. Completion of these programs will provide skills that may help Boot Camp graduates find new job opportunities.

POST-RELEASE PROGRAM

Each graduate of the Boot Camp is required to spend eight-months in the post-detention supervision component of the program. They are initially placed on electronic home monitoring and must report to the Boot Camp on a daily basis. All graduates are monitored for substance abuse during the eight-month period and have access to substance abuse recovery counseling. Additionally, the graduates are allowed to continue their GED training if they did not successfully complete the program while detained in the Boot Camp. The Post Boot Camp Supervision program is designed to slowly ease graduates back into society by reinforcing the values and beliefs acquired during their Boot Camp participation. It is hoped that this reintegration process will prevent recidivism and help Boot Camp graduates become productive members of the community.

STATISTICS

CRITERIA	2006	2007	2008 E
Number of inmates sentenced to program	720	672	672
Number of inmates successfully completing program	425	438	470
Cost per inmate successfully completing program	16,129	13,746	14,404

DISTRIBUTION BY APPROPRIATION CLASSIFICATION

Department 235 Impact Incarceration

ACCOUNT NUMBER AND TITLE	2007 EXPENDITURES	07 ADJUSTED APPROPRIATION	APPROVED & ADOPTED	DIFFERENCE
PERSONAL SERVICES				
110 / 501010 Salaries and Wages of Regular Employees	5,483,348.00	5,881,026	5,588,600	(292,426)
120 / 501210 Overtime Compensation	164,774.32	181,759	108,100	(73,659)
185 / 501810 Professional and Technical Membership Fees	1,016.47	700	500	(200)
189 / 501950 Allowances Per Collective Bargaining Agreement	46,150.00	57,330	52,000	(5,330)
PERSONAL SERVICES TOTAL	\$5,695,288.79	\$6,120,815	\$5,749,200	(371,615)
CONTRACTUAL SERVICES				
215 / 520050 Scavenger Services	1,068.42	8,154	9,600	1,446
217 / 520100 Transportation for Specific Activities and Purposes	620.00	49,000	52,000	3,000
223 / 520210 Food Services	167,500.00	168,018	242,500	74,482
225 / 520260 Postage	1,401.48	9,362	11,000	1,638
228 / 520280 Delivery Services	647.00	911	900	(11)
240 / 520490 Printing and Publishing	1,077.74	1,251	800	(451)
278 / 521200 Laboratory Related Services	15,866.54	18,620	18,000	(620)
CONTRACTUAL SERVICES TOTAL	\$188,181.18	\$255,316	\$334,800	79,484
SUPPLIES AND MATERIALS				
320 / 530100 Wearing Apparel	110,556.26	183,456	187,200	3,744
330 / 530160 Household, Laundry, Cleaning and Personal Care Supplies	25,679.90	24,500	27,400	2,900
333 / 530270 Institutional Supplies	32,300.39	32,500	33,300	800
350 / 530600 Office Supplies	17,856.80	17,640		(17,640)
353 / 530640 Books, Periodicals, Publications, Archives and Data Services	14,376.56	18,130	20,000	1,870
355 / 530700 Photographic and Reproduction Supplies	446.19	490	500	10
360 / 530790 Medical, Dental, and Laboratory and Supplies	5,202.75	4,900	5,000	100
388 / 531650 Computer Operation Supplies	2,774.63	4,410		(4,410)
SUPPLIES AND MATERIALS TOTAL	\$209,193.48	\$286,026	\$273,400	(12,626)
OPERATION AND MAINTENANCE				
441 / 540170 Maintenance and Repair of Data Processing Equipment and Software	9,636.00	9,636		(9,636)
441 / 540172 County Wide Contract for Maintenance of Data Processing Equipment			11,100	11,100
449 / 540310 Op., Maint. and Repair of Institutional Equipment	20,377.15	21,119	40,000	18,881
OPERATION AND MAINTENANCE TOTAL	\$30,013.15	\$30,755	\$51,100	20,345
RENTAL AND LEASING				
630 / 550010 Rental of Office Equipment	13,720.00	13,720		(13,720)
630 / 550018 County Wide Canon Photocopier Lease			10,700	10,700
RENTAL AND LEASING TOTAL	\$13,720.00	\$13,720	\$10,700	(3,020)
CONTINGENCY				
819 / 580420 Appropriation Transfer for Corporate Fund/Reimbursement to Corporate Fund	57,844.00	56,687		(56,687)
CONTINGENCY TOTAL	\$57,844.00	\$56,687		(56,687)
OPERATING FUNDS TOTAL	\$6,194,240.60	\$6,763,319	\$6,419,200	(344,119)
New/Replacement Capital Equipment Request - 71700235*				
521 / 560420 Institutional Equipment	173,937.25	173,937	11,250	(162,687)
530 / 560510 Office Furnishings and Equipment	6,856.40	7,800		(7,800)
579 / 560450 Computer Equipment	20,083.00	23,123		(23,123)
NEW/REPLACEMENT CAPITAL EQUIPMENT REQUEST TOTAL	\$200,876.65	\$204,860	\$11,250	(193,610)

^{*} FY2007 Adjusted Appropriation and Expenditures for all capital equipment accounts represent the year-end balance and accummulated charges, respectively from current and previous fiscal years.

Department 235 Impact Incarceration

			2007 Appropriation		APPROVED & ADOPTED	
JOB (CODE AND TITLE	GRADE	FTE POS.	SALARIES	FTE POS.	SALARIES
01 B	OOT CAMP					
01	SUPERVISORY AND CLERICAL - 2350992					
1380	Director of Boot Camp	24	1.0	\$103,187	1.0	\$108,408
0050	Administrative Assistant IV	18	2.0	\$114,356	2.0	\$121,630
0048	Administrative Assistant III	16	1.0	\$44,735	1.0	\$49,269
			4.0	\$262,278	4.0	\$279,307
02	SECURITY, DEVELOPMENT AND TRAINING - 2350993					
0758	Director of Security And Development	22	1.0	\$86,674		
1354	Correctional Captain	CO4	4.0	\$279,618	4.0	\$286,019
1355	Correctional Lieutenant	CO3	8.0	\$484,500	8.0	\$515,875
1361	Correctional Sergeant	CO2	6.0	\$362,711	6.0	\$377,280
1360	Correctional Officer	CO1	63.0	\$3,029,462	60.0	\$3,222,114
0048	Administrative Assistant III	16	1.0	\$49,072	1.0	\$52,591
0047	Administrative Assistant II	14	2.0	\$84,098	2.0	\$90,951
			85.0	\$4,376,135	81.0	\$4,544,830
	ADMINISTRATION AND SUPPORT SERVICES - 2350994					
0594	Director of Administration	22	1.0	\$83,323	1.0	\$88,092
1104	Computer Operator IV	18	1.0	\$60,048		
0048	Administrative Assistant III	16	2.0	\$89,546	1.0	\$52,614
1513	Caseworker III	16			1.0	\$52,614
0047	Administrative Assistant II	14	1.0	\$36,614		
1213	Cook II (Sheriff)	X16	3.0	\$103,651	3.0	\$114,474
	DD0004M05DW050 005005		8.0	\$373,182	6.0	\$307,794
	PROGRAM SERVICES - 2350995					****
4752	Deputy Director Sheriff	23			1.0	\$92,258
1953	Registered Nurse III	FB	3.0	\$183,844	2.0	\$185,009
0595	Director of Program Services	22	1.0	\$83,323		
1515	Caseworker V	18	2.0	\$172,982	3.0	\$176,633
1613	Psychologist III	18	1.0	\$56,541		
2178	Personnel Manager II	18			1.0	\$60,622
0048	Administrative Assistant III	16			1.0	\$95,585
0823	Counselor III	16	5.0	\$240,300	3.0	\$140,793
0047	Administrative Assistant II	14	1.0	\$42,697	1.0	\$39,792
			13.0	\$779,687	12.0	\$790,692
TOTA	L BUDGETED SALARIES AND POSITIONS		110.0	\$5,791,282	103.0	\$5,922,700
TURN	OVER ADJUSTMENT			(\$198,520)		(\$334,100)
OPER	ATING FUNDS TOTAL		110.0	\$5,592,762	103.0	\$5,588,600

PERSONAL SERVICES - SUMMARY OF POSITIONS BY GRADE

Department 235 Impact Incarceration

		2007 Opriation	APPROVED & ADOPTED	
GRADE	FTE POS.	SALARIES	FTE POS.	SALARIES
X16	3.0	\$103,651	3.0	\$114,474
FB	3.0	\$183,844	2.0	\$185,009
CO4	4.0	\$279,618	4.0	\$286,019
CO3	8.0	\$484,500	8.0	\$515,875
CO2	6.0	\$362,711	6.0	\$377,280
CO1	63.0	\$3,029,462	60.0	\$3,222,114
24	1.0	\$103,187	1.0	\$108,408
23			1.0	\$92,258
22	3.0	\$253,320	1.0	\$88,092
18	6.0	\$403,927	6.0	\$358,885
16	9.0	\$423,653	8.0	\$443,466
14	4.0	\$163,409	3.0	\$130,743
TOTAL BUDGETED SALARIES AND POSITIONS	110.0	\$5,791,282	103.0	\$5,922,700
TURNOVER ADJUSTMENT		(198,520)		(334,100)
OPERATING FUNDS TOTAL	110.0	\$5,592,762	103.0	\$5,588,600



236 COMMUNITY SUPERVISION AND INTERVENTION

http://www.co.cook.il.us

OVERVIEW

DEPARTMENT MISSION

To help alleviate jail overcrowding by developing and managing programs which reduce the number of inmates held in the Cook County Jail to levels which comply with the applicable provisions of a Consent Decree with the Federal Court for the Northern District of Illinois. In performing its mission, DCSI is guided by the following basic tenets: Public safety and the safety of our employees are of primary importance. At all times DCSI will strive to respect the basic rights of program participants and will provide them with services designed to help them break free from the cycle of addiction and criminality which led to their incarceration. **Programs** will be structured and managed in a manner that produces a positive financial benefit for the citizens of Cook County. DCSI must provide a cost effective alternative to incarceration.

GOALS AND OBJECTIVES

 Develop a curriculum and classroom program for career development and preparation.

SUMMARY OF OPERATIONS

The Department of Community Supervision and Intervention (DCSI) was officially created on December 1, 1992. Since inception, the primary mission of DCSI has been to develop or expand programs designed to reduce overcrowding at the Cook County Jail. Given that mandate, DCSI began its work by taking over management of two existing programs, Electronic Monitoring (EM) and the Sheriff's Work Alternative Program (SWAP). In 1993, DCSI became a separate financial and budgetary unit of the Sheriff's Department operating four distinct programs under the DCSI umbrella.

A brief synopsis of each program is as follows: Electronic Monitoring (EM) - EM is DCSI's largest program in terms of average number of daily participants, and has been consistently recognized as the largest pre-trial EM program in the world. Inmates are qualified for program participation after a comprehensive evaluation of their criminal records. Only inmates with non-violent histories are eligible for participation. After being accepted into the program, the detainee is fitted with an ankle bracelet transmitter and returned to his community. The transmitter emits a constant radio signal to a receiving unit in the detainee's place of residence, which in turn relays the signal over the telephone lines to DCSI's monitoring unit located at our South Campus headquarters. In 2003 cellular EM

units were added to the program allowing otherwise qualified inmates without land line phone service to be considered for EM release from jail. An EM cellular unit provides the exact same restrictions and monitoring capabilities as the other monitoring. With permission, the detainee can be absent from his residence for a predetermined number of hours to work, attend school, meet with their lawyers, or attend court hearings. If the detainee tampers with the ankle transmitter or leaves his residence without permission, the monitoring unit immediately investigates and, if necessary, a patrol unit is dispatched to re-arrest the detainee and return him to the Cook County Jail.

Day Reporting Center (DRC) - The DRC takes the EM program's goal of reducing jail overcrowding a step further by providing services designed to help them break free from the cycle of drug addiction and criminality which led to their incarceration. Drug testing and counseling services are provided by contracted licensed social service agencies while DRC employees remain responsible for security and overall management of the program. The Chicago City College System provides participants with literacy, basic life skills training, and GED preparation classes at no cost to the citizens of Cook County. DRC program participants are selected from a pool of offenders released from the jail into the EM program. An initial study found that EM participants did much better in the DRC as opposed to participants selected directly from the jail. Once selected, participants must complete an eight (8) day orientation and are then assigned to one of eight program tracks which are designed to meet their specific needs. All participants are required to report to the South Campus on a daily basis, unless being excused in advance for a court appearance, work, school, or other pre-approved endeavors. Program tracks vary in length from three (3) to seven (7) hours daily five days a week. The goal of the track approach is to move the participant through the system beginning with the most restrictive and ending with the H track. The H track is when the participants call in daily and return to the South Campus once a week for random drug testing and counseling. Participants who violate DRC rules or consistently fail random drug tests face re-incarceration.

Pre-Release Center (PRC) - The PRC is a 449 bed minimum security facility located in two (2) buildings on the South Campus. The PRC was established to provide participants comprehensive substance abuse treatment in a minimum security environment. To be accepted into the program the inmate must submit to a comprehensive interview, pose no security risk, have no gang affiliation, and agree to fully participate in a 120 day modified twelve (12) step program conducted by a licensed social service agency. Since 1994, PRC administrators have

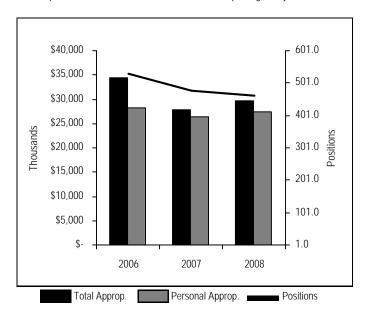
236 COMMUNITY SUPERVISION AND INTERVENTION

http://www.co.cook.il.us

succeeded in keeping virtually every available bed filled on a consistent basis. In addition, the number of participants who have successfully completed the program since 1994 has consistently exceeded 80%.

	Appropriations (\$thousands)				
Fund Category	2006 Adopted	2007 Adopted	2008 Approved & Adopted		
General	34,463.8	27,832.9	29,640.6		
Total	34,463.8	27,832.9	29,640.6		
	Adopted	Adopted	Adopted		
FTE Positions	528.4	478.0	461.0		

^{*} Grants prior to FY2008 can be found in Tab Z of the corresponding fiscal year.



MAJOR ACCOMPLISHMENTS

- Reduced participant use of illegal drugs by 20% as confirmed by the results of the drug testing program.
- Saved millions of dollars by diverting Department of Correction detainees to the Electronic Monitoring program.
- Required all participants to attend A.A./N.A meetings
- Collected more than \$750,000 in offender fees from SWAP

KEY BUDGET INITIATIVES

- Implement fees for programs such as electronic monitoring
- Increase revenue by means of higher offender fees,

not raised since 1997.

· Complete a unit-wide union bid

PROGRAMS

SHERIFF'S WORK ALTERNATIVE PROGRAM (SWAP)

Sheriff's Work Alternative Program (SWAP) - The SWAP program was designed to help reduce jail overcrowding by providing the Courts with a sentencing alternative to incarceration in the County Jail. DCSI also operates a similar program in the juvenile court system. Essentially, SWAP gives judges a vehicle to sentence non-violent misdemeanants and traffic offenders to engage in supervised manual labor in lieu of jail time. In addition to reducing jail overcrowding, the SWAP crews have provided municipalities, government agencies, and not-for-profit organizations located in Cook County with a reliable source of free labor.

STATISTICS

CRITERIA	2006	2007	2008 E
S.W.A.P. Participants - Avg. Daily Population	295	300	300
Electronic Monitoring Participants - Avg. Daily Population	1,158	750	750
Day Reporting Center Participants - Avg. Daily Population	377	300	200
Pre-Release Participants - Avg. Daily Population	446	450	450

DISTRIBUTION BY APPROPRIATION CLASSIFICATION

ACCOUNT NU	JMBER AND TITLE	2007 EXPENDITURES	07 ADJUSTED APPROPRIATION	APPROVED & ADOPTED	DIFFERENCE
PERSONAL S	SERVICES				
110 / 501010	Salaries and Wages of Regular Employees	26,584,326.56	26,584,327	26,018,500	(565,827)
120 / 501210	Overtime Compensation	442,021.95	554,166	450,000	(104,166)
136 / 501400	Differential Pay	26.79	5,292	6,000	708
178 / 501660	Unemployment Compensation			12,400	12,400
189 / 501950	Allowances Per Collective Bargaining Agreement	228,625.00	227,861	232,800	4,939
190 / 501970	Transportation and Other Travel Expenses for Employees	162.68	490	500	10
PERSONAL S	SERVICES TOTAL	\$27,255,162.98	\$27,372,136	\$26,720,200	(651,936)
CONTRACTU	AL SERVICES				
215 / 520050	Scavenger Services		19,600	20,000	400
217 / 520100	Transportation for Specific Activities and Purposes	317,960.00	318,063	149,600	(168,463)
223 / 520210	Food Services	381,488.00	431,965	445,800	13,835
225 / 520260	Postage	212.77	1,226	1,400	174
235 / 520390	Contractual Maintenance Services		2,450	5,000	2,550
240 / 520490	Printing and Publishing	3,791.00	11,760	10,000	(1,760)
298 / 521310	Special or Cooperative Programs	1,102,799.00	1,102,799	1,318,100	215,301
CONTRACTU	AL SERVICES TOTAL	\$1,806,250.77	\$1,887,863	\$1,949,900	62,037
SUPPLIES AN	ND MATERIALS				
320 / 530100	Wearing Apparel	24,748.17	29,400	26,500	(2,900)
330 / 530160	Household, Laundry, Cleaning and Personal Care Supplies	20,995.27	35,280	34,000	(1,280)
333 / 530270	Institutional Supplies	115,462.67	115,930	83,500	(32,430)
350 / 530600	Office Supplies	49,745.71	49,000		(49,000)
353 / 530640	Books, Periodicals, Publications, Archives and Data Services		196	500	304
355 / 530700	Photographic and Reproduction Supplies	6,026.65	14,798	11,000	(3,798)
388 / 531650	Computer Operation Supplies	9,669.19	13,720		(13,720)
SUPPLIES AN	ND MATERIALS TOTAL	\$226,647.66	\$258,324	\$155,500	(102,824)
OPERATION	AND MAINTENANCE				
440 / 540130	Maintenance and Repair of Office Equipment	1,639.96	1,960	2,000	40
441 / 540170	Maintenance and Repair of Data Processing Equipment and Software	3,062.00	3,062		(3,062)
441 / 540172	County Wide Contract for Maintenance of Data Processing Equipment			1,700	1,700
449 / 540310	Op., Maint. and Repair of Institutional Equipment	428,630.00	427,701	435,000	7,299
470 / 540390	Operating Costs for the Richard J. Daley Center	15,992.00	15,672	17,100	1,428
OPERATION	AND MAINTENANCE TOTAL	\$449,323.96	\$448,395	\$455,800	7,405
RENTAL AND					
630 / 550010	Rental of Office Equipment	31,215.00	31,215		(31,215)
630 / 550018	County Wide Canon Photocopier Lease			29,800	29,800
638 / 550100	Rental of Institutional Equipment	321,930.00	321,930	329,400	7,470
RENTAL AND	LEASING TOTAL	\$353,145.00	\$353,145	\$359,200	6,055
OPERATING	FUNDS TOTAL	\$30,090,530.37	\$30,319,863	\$29,640,600	(679,263)
New/Rep	placement Capital Equipment Request - 71700236*				
521 / 560420	Institutional Equipment	840,044.47	890,188	38,816	(851,372)
530 / 560510	Office Furnishings and Equipment	52,941.79	52,942		(52,942)
549 / 560610	Vehicle Purchase	204,837.60	204,838		(204,838)
570 / 560440	Telecommunications Equipment	699,588.82	717,845		(717,845)
579 / 560450	Computer Equipment	174,009.54	181,762	9,900	(171,862)
590 / 567020	Equipment or Improvements Not Otherwise Classified	634,396.85	634,397		(634,397)
NEW/REPLAC	CEMENT CAPITAL EQUIPMENT REQUEST TOTAL	\$2,605,819.07	\$2,681,972	\$48,716	(2,633,256)

^{*} FY2007 Adjusted Appropriation and Expenditures for all capital equipment accounts represent the year-end balance and accummulated charges, respectively from current and previous fiscal years.

			2007 APPROPRIATION					
JOB C	CODE AND TITLE	GRADE	FTE POS.	SALARIES	FTE POS.	SALARIES		
01 CC	OMMUNITY SUPERVISION							
01	ADMINISTRATION - 2360979							
1371	Director Community Supervision And Intervention	24	1.0	\$124,429	1.0	\$130,724		
1372	Assistant Director Community Supervision And Intervention	24	1.0	\$97,666	1.0	\$102,607		
			2.0	\$222,095	2.0	\$233,331		
02	FINANCE AND PAYROLL - 2360980							
4758	Legal Advisor	20			1.0	\$73,362		
0112	Director of Financial Control III	23	1.0	\$87,346	1.0	\$71,609		
0050	Administrative Assistant IV	18	2.0	\$111,704	1.0	\$57,953		
2178	Personnel Manager II	18			1.0	\$61,196		
0048	Administrative Assistant III	16			1.0	\$54,729		
0712	Personnel Technician III	12	1.0	\$32,959				
0907	Clerk V	11	2.0	\$71,802	2.0	\$76,015		
0906	Clerk IV	09	1.0	\$32,068	1.0	\$34,029		
			7.0	\$335,879	8.0	\$428,893		
03	INTERNAL AFFAIRS DIVISION - 2360981							
0640	Investigator III	18	1.0	\$56,541				
0639	Investigator II	16	3.0	\$134,238				
			4.0	\$190,779				
02 DA	AY REPORTING CENTER		1.0	ψ170,717				
	DAY REPORTING - 2360982							
1383	Director of Day Reporting Unit	24	1.0	\$93,323	1.0	\$98,045		
0051	Administrative Assistant V	20		*******	1.0	\$57,577		
0046	Administrative Assistant I	12	1.0	\$39,900		***,***		
0906	Clerk IV	09		, ,	1.0	\$29,046		
			2.0	\$133,223	3.0	\$184,668		
02	FUGITIVE SECTION - 2360983		2.0	¥100/220	0.0	4.01,000		
0642	Investigator V	22	1.0	\$77,702	1.0	\$82,310		
0640	Investigator III	18	1.0	\$60,048	1.0	\$63,087		
1111	Systems Analyst II	18			1.0	\$63,087		
0674	Investigator II (Fugitive Unit)	IS2	11.0	\$616,668	11.0	\$693,885		
			13.0	\$754,418	14.0	\$902,369		
03	PROGRAM UNIT - 2360984			7.2.7		***=,		
0641	Investigator IV	20	1.0	\$69,158	2.0	\$146,047		
0640	Investigator III	18	3.0	\$180,144	2.0	\$124,283		
0687	Investigator II - Day Reporting Unit	IS2	16.0	\$895,518	16.0	\$943,070		
			20.0	\$1,144,820	20.0	\$1,213,400		
04 SF	IERIFF'S WORK ALTERNATIVE PROGRAM			. , , .		. , . , . , . ,		
01	ADMINISTRATIVE AND CLERICAL - 2360985							
1364	Director of S.W.A.P.	23	1.0	\$87,479	1.0	\$91,905		
1376	Deputy Director of S.W.A.P.	22			1.0	\$87,825		
1360	Correctional Officer	CO1			1.0	\$61,506		
0051	Administrative Assistant V	20	1.0	\$69,158				
0641	Investigator IV	20			1.0	\$73,362		
0640	Investigator III	18	1.0	\$58,249	1.0	\$61,196		
0048	Administrative Assistant III	16			1.0	\$53,124		
0639	Investigator II	16			1.0	\$53,124		
0047	Administrative Assistant II	14			1.0	\$47,632		
0046	Administrative Assistant I	12			3.0	\$124,312		

			2007 APPROPRIATION		APPROVED & ADOPTED	
JOB C	CODE AND TITLE	GRADE	FTE POS.	SALARIES	FTE POS.	SALARIES
0907	Clerk V	11	2.0	\$66,575	1.0	\$35,588
0906	Clerk IV	09		, , .	1.0	\$33,973
1331	Deputy Sheriff Lieutenant	D4	1.0	\$54,966	1.0	\$68,540
	, ,		7.0	\$367,431	15.0	\$826,982
02	SECURITY - 2360986					
1341	Deputy Sheriff Sergeant	D3	5.0	\$276,689	5.0	\$327,510
1331	Deputy Sheriff Lieutenant	D4	2.0	\$141,955		
1339	Deputy Sheriff D2B	D2B	49.0	\$2,668,328	47.0	\$2,668,919
			56.0	\$3,086,972	52.0	\$2,996,429
03	S.W.A.P 2360987					
1376	Deputy Director of S.W.A.P.	22	1.0	\$83,323		
1515	Caseworker V	18	1.0	\$46,325		
0048	Administrative Assistant III	16	1.0	\$47,020		
0639	Investigator II	16	1.0	\$50,400		
0047	Administrative Assistant II	14	1.0	\$42,647	1.0	\$42,826
1339	Deputy Sheriff D2B	D2B	5.0	\$275,320	7.0	\$408,674
			10.0	\$545,035	8.0	\$451,500
05 EL	ECTRONIC MONITORING					
01	ADMINISTRATIVE AND CLERICAL - 2360988					
1382	Director of Electronic Monitoring	24	1.0	\$93,024	1.0	\$97,729
1379	Assistant Director of Electronic Monitoring	23	1.0	\$89,251	1.0	\$95,628
1321	Assistant Chief Deputy Sheriff	20	1.0	\$68,456		
0641	Investigator IV	20	4.0	\$260,625	2.0	\$141,619
0292	Administrative Analyst II	19	1.0	\$63,351	1.0	\$60,431
0050	Administrative Assistant IV	18	1.0	\$44,735	1.0	\$56,556
1111	Systems Analyst II	18	2.0	\$117,750	1.0	\$60,622
0048	Administrative Assistant III	16			1.0	\$53,124
0047	Administrative Assistant II	14	1.0	\$44,009		
0906	Clerk IV	09	1.0	\$31,182		
			13.0	\$812,383	8.0	\$565,709
	ELECTRONIC MONITORING SECURITY - 2360989	20	2.0	¢20E 002	1.0	¢7E E70
0641	Investigator IV	20	3.0	\$205,982	1.0	\$75,573
0050	Administrative Assistant IV	18	F 0	¢202.214	1.0	\$60,899
0640	Investigator III	18	5.0	\$292,214	6.0	\$361,049
1111	Systems Analyst II	18	1.0	\$47,628		\$47,838
0047	Administrative Assistant II	14	6.0	\$212,140	27.0	¢1 (27 200
1437 0671	Electronic Monitoring Technician Investigator II (Intensive Supervision)	13 CS2	33.0 153.0	\$1,316,121 \$8,506,450	36.0 151.0	\$1,627,200 \$8,871,500
0071	investigator in (intensive Supervision)	632	201.0	\$10,580,535	195.0	\$11,044,059
06 PR	RE-RELEASE CENTER		201.0	\$10,560,555	195.0	\$11,044,039
	PRE-RELEASE - 2360990					
4756	Director of Pre-Release	24				\$116,700
1362	Assistant Executive Director of Corrections	24	1.0	\$93,323		
0048	Administrative Assistant III	16	1.0	\$52,094		
0047	Administrative Assistant II	14	1.0	\$45,342	2.0	\$94,354
1366	Correctional Rehabilitation Worker I	14	1.0	\$45,342	1.0	\$48,117
0046	Administrative Assistant I	12	1.0	\$39,304		
0907	Clerk V	11			1.0	\$36,824

			2007 OPRIATION		PROVED DOPTED
JOB CODE AND TITLE	GRADE	FTE POS.	SALARIES	FTE POS.	SALARIES
02 SECURITY - 2360991					
1354 Correctional Captain	CO4	1.0	\$72,200	1.0	\$76,374
1355 Correctional Lieutenant	CO3	7.0	\$422,290	7.0	\$460,981
1361 Correctional Sergeant	CO2	9.0	\$570,153	9.0	\$586,627
1360 Correctional Officer	CO1	121.0	\$6,614,627	115.0	\$7,068,343
		138.0	\$7,679,270	132.0	\$8,192,325
TOTAL BUDGETED SALARIES AND POSITIONS		478.0	\$26,128,245	461.0	\$27,335,700
TURNOVER ADJUSTMENT			(\$1,807,004)		(\$1,317,200)
OPERATING FUNDS TOTAL		478.0	\$24,321,241	461.0	\$26,018,500

PERSONAL SERVICES - SUMMARY OF POSITIONS BY GRADE

GRADE		2007 DPRIATION SALARIES		ROVED DOPTED SALARIES
IS2	27.0	\$1,512,186	27.0	\$1,636,955
D4	3.0	\$196,921	1.0	\$68,540
D3	5.0	\$276,689	5.0	\$327,510
D2B	54.0	\$2,943,648	54.0	\$3,077,593
CS2	153.0	\$8,506,450	151.0	\$8,871,500
CO4	1.0	\$72,200	1.0	\$76,374
CO3	7.0	\$422,290	7.0	\$460,981
CO2	9.0	\$570,153	9.0	\$586,627
CO1	121.0	\$6,614,627	116.0	\$7,129,849
24	5.0	\$501,765	4.0	\$545,805
23	3.0	\$264,076	3.0	\$259,142
22	2.0	\$161,025	2.0	\$170,135
20	10.0	\$673,379	8.0	\$567,540
19	1.0	\$63,351	1.0	\$60,431
18	18.0	\$1,015,338	16.0	\$1,017,766
16	6.0	\$283,752	4.0	\$214,101
14	10.0	\$389,480	5.0	\$232,929
13	33.0	\$1,316,121	36.0	\$1,627,200
12	4.0	\$143,167	4.0	\$159,207
11	4.0	\$138,377	4.0	\$148,427
09	2.0	\$63,250	3.0	\$97,048
TOTAL BUDGETED SALARIES AND POSITIONS	478.0	\$26,128,245	461.0	\$27,335,700
TURNOVER ADJUSTMENT		(1,807,004)		(1,317,200)
OPERATING FUNDS TOTAL	478.0	\$24,321,241	461.0	\$26,018,500



238 JAIL DIVERSION AND CRIME PREVENTION

http://www.co.cook.il.us

OVERVIEW

DEPARTMENT MISSION

To lower the jail population and crime rate by offering educational, preventative, and diversionary programs to Cook County residents of all ages. These programs are delivered to municipalities, schools, and senior centers throughout Cook County.

GOALS AND OBJECTIVES

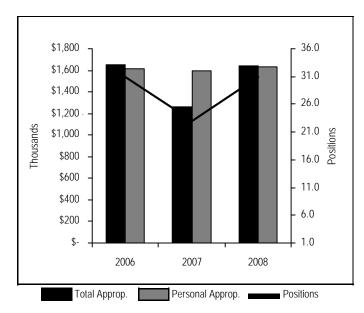
- Offer additional crime prevention programs to the public by tracking and forecasting criminal trends
- Promote and maintain community relations

SUMMARY OF OPERATIONS

The Jail Diversion and Crime Prevention Division's mission is to lower the jail population and crime rate by offering a wide range of educational, preventative, and diversionary programs. These programs target residents of all ages and are delivered through municipalities. schools, senior centers, community and faith based organization throughout Cook County. The Jail Diversion and Crime Prevention Department has combined the resources of the Youth Services Division, Senior Citizen Law Enforcement Academy, Community Services Division and the Graffiti Posse. The purpose of Youth Services programming is to prevent juvenile delinquency and to promote positive youth development for the youth of Cook County. Youth Services workers partner with communities, schools and faith-based current and organizations to provide information through resources and/or direct service in the following areas: • Alcohol, tobacco and other drug education • Violence prevention • Youth leadership • Child Safety These programs are designed to provide the knowledge and skills necessary to prevent youthful anti-social behavior and enhance the well-being of individuals in the community. Our programs are requested by schools, but have also been taught at park districts, churches, and various community organizations throughout Cook County. On a yearly basis we provide an average of approximately 150 programs which are delivered to approximately 3,200 youth and adults. the area of violence prevention we have delivered over 13,450 programs to youth and their families. programs were designed for youth in grades 4th through high school. The institutions receiving these programs range from private to public schools, community agencies, parents advisory councils, as well as educators.

	Appropriations (\$thousands)						
Fund Category	2006 Adopted	2007 Adopted	2008 Approved & Adopted				
General	1,650.8	1,257.3	1,645.3				
Total	1,650.8	1,257.3	1,645.3				
	Adopted	Adopted	Adopted				
FTE Positions	31.0	23.1	31.0				

 $^{^{\}star}$ Grants prior to FY2008 can be found in Tab Z of the corresponding fiscal year.



MAJOR ACCOMPLISHMENTS

- Distributed almost 5,000 cell phones to Senior Citizens in case of emergency
- Over 10,000 graffitti removal requests have been completed.
- Approximately 150 youth service programs are delivered each year in the areas of alcohol and drug education, violence prevention, and child safety.

KEY BUDGET INITIATIVES

• The Cook County townships and municipalities are aided in graffiti removal. With capital equipment already utilized for other endeavors members of this team also began photographing and documenting illegal defacing of property to track gang activity. The pictures are loaded in a database and upon review from local police agencies trends and patterns of criminal activity are determined. This initiative is budget neutral, the personnel and capital equipment were previously in use.

238 JAIL DIVERSION AND CRIME PREVENTION

http://www.co.cook.il.us

Graffiti Removal Program

PROGRAMS

JUVENILE DIVERSION PROGRAM

This program is an educational alternative to prosecution for youth 17 years of age and younger. Referrals are received from judges, police departments, courts, and high schools. We have provided this 2 session program to over 6,400 youth and their guardians.

CLUB DRUGS

This program is for students in grades 6th through high school, parents and teachers, and teaches them about the dangers of club drugs.

PHARMACOLOGY

This program is for junior and high school students and provides basic information about gateway drugs and their harmful effects.

CONFLICT RESOLUTION

This four session program is geared to students from 5th through 6th grade and teaches peaceful conflict resolution including anger management, problem solving, and communication skills.

R.E.S.P.E.C.T (RESPECTING EVERYONE SO PEOPLE EMBRACE CULTURAL TOGETHERNESS)

This program teaches students to embrace cultural differences and unity. It is offered to youth in grades 3rd through 6th. This program facilitates an open dialogue between students in the areas of diversity, race, culture and gender differences. We help them in understanding and in rejecting discrimination and hate towards others different from themselves

S.A.V.E (STUDENTS AGAINST VIOLENT ENCOUNTERS)

This is a two day session that teaches bullying prevention and conflict resolution to youth from grades kindergarten to 4th grade.

PEER MEDIATION

This two-day training session teaches youth from 7th through 12th grade how to mediate conflicts in a fair and peaceful manner.

MIND YOUR KIDS' BUSINESS

This program provides parents and other adults with the necessary knowledge about the danger of internet use and the necessary guidelines to assist them to keep children safe from on-line predators.

LOVES ME LOVES ME NOT

This two day prevention program is designed to define healthy relationships and promote youth and adult awareness about teen dating abuse. The purpose of the program is to define abuse, to alert students to the possible warning signs of dating violence, and to provide help and referrals.

CHILD SEXUAL ABUSE PREVENTION

This program is offered for kindergarten through 3rd grade, as well as educating adults as to early warning signs of abuse and the need for early detection.

YELL, RUN, TELL

This child abduction prevention program is offered for kindergarten through 3rd grade.

COLLEGE SAFETY 101

This program is aimed at high school students and covers topics such as alcohol, and other drug education, personal safety, gambling, hazing, credit card debt, and sexual assault.

LEADERSHIP TRAINING

This program is designed to help junior and high school students in order to enhance their existing leadership qualities.

GIRLS ON THE RUN

This program is designed for girls in grades 3rd through 5th and focuses on healthy living and positive self image.

TEAM BUILDING

This program is aimed at grades 5th through high school, teaching students to work together to achieve common goals.

238 JAIL DIVERSION AND CRIME PREVENTION

http://www.co.cook.il.us

SHERIFF'S YOUTH SERVICE MEDAL OF HONOR

This program recognizes students who perform more than 100 hours of community service throughout the year.

P.A.C.T (POLICE AND CHILDREN TOGETHER) CAMP

This program partners at -risk youth, ages 9 through 11 years old, with police officers from their community to interact in educational, community service, and recreational activities.

S.M.A.R.T (SHERIFF'S MOTIVATIONAL AND RESPONSIBILITY TRAINING) AND JAIL TOURS

This 2 part program offered training to more than 800 youths in making responsible lifestyle choices. It exposed youth to the consequences of making irresponsible decisions by participating in a healthy dialogue with inmates about the reality of life in jail. We also provide tours for law students and to law enforcement students.

SHERIFF'S YOUTH IMPAIRED DRIVING PREVENTION PROGRAM

This program educates students about the dangers of alcohol-impaired driving.

SHERIFF'S SENIOR LAW ENFORCEMENT ACADEMY

This 6 week informational program provides seniors with information on scams, con games, identity theft, gang and drug awareness, and personal safety and crime prevention tips. Over 1,000 seniors go through the program each year

SENIOR CITIZEN OUTREACH

This is a clearinghouse of information on how to tap the proper jurisdiction and services offered to seniors.

SHERIFF'S CELL PHONES FOR SENIORS

This program provides a free cellular phone that allows access to 911 for emergency communication. Developed partnerships with over 400 collection sites in Cook County and have distributed close to 5,000 phones.

ILLINOIS TRIAD

The program has served as a consortium of law enforcement and senior service professionals dedicated to providing best practices related to senior safety.

CRIME PREVENTION EVENTS

Coordinate and sponsor various events including: Unwanted Medication Disposal, Senior Law Day, Community Shred Day, Senior Sleuths and Elder Sensitivity Training for law enforcement officials.

EDUCATIONAL WORKSHOPS

Over 14,000 seniors have been educated on various topics including identity theft, telemarketing scams and emergency preparedness training.

STATISTICS

CRITERIA	2006	2007	2008 E
Youth Programs	2,321	2,100	2,165
Community Service Programs	996	771	458
SMART Program*			72
Citizen Safety*			200
Graffiti Removal Program*			11,800
Senior Citizen Law Enforcement Academy*			264

^{*} New statistic for FY 2008

DISTRIBUTION BY APPROPRIATION CLASSIFICATION

Department 238 Jail Diversion and Crime Prevention

ACCOUNT NUMBER AND TITLE	2007 EXPENDITURES	07 ADJUSTED APPROPRIATION	APPROVED & ADOPTED	DIFFERENCE
PERSONAL SERVICES				
110 / 501010 Salaries and Wages of Regular Employees	1,067,536.03	1,234,794	1,579,900	345,106
120 / 501210 Overtime Compensation	240.60	4,015		(4,015)
169 / 501490 Reclassification of Position Adjustments			12,000	12,000
178 / 501660 Unemployment Compensation			1,000	1,000
185 / 501810 Professional and Technical Membership Fees		98	1,300	1,202
186 / 501860 Training Programs for Staff Personnel		1,764		(1,764)
190 / 501970 Transportation and Other Travel Expenses for Employees	500.47	1,137	1,000	(137)
PERSONAL SERVICES TOTAL	\$1,068,277.10	\$1,241,808	\$1,595,200	353,392
CONTRACTUAL SERVICES				
225 / 520260 Postage	4,017.72	4,018	25,200	21,182
240 / 520490 Printing and Publishing	7,774.87	9,800	18,700	8,900
CONTRACTUAL SERVICES TOTAL	\$11,792.59	\$13,818	\$43,900	30,082
SUPPLIES AND MATERIALS				
350 / 530600 Office Supplies	3,552.54	3,930		(3,930)
353 / 530640 Books, Periodicals, Publications, Archives and Data Services	77.50	245	500	255
388 / 531650 Computer Operation Supplies	940.01	2,196		(2,196)
SUPPLIES AND MATERIALS TOTAL	\$4,570.05	\$6,371	\$500	(5,871)
OPERATION AND MAINTENANCE				
449 / 540310 Op., Maint. and Repair of Institutional Equipment		9,770		(9,770)
OPERATION AND MAINTENANCE TOTAL		\$9,770		(9,770)
RENTAL AND LEASING				
630 / 550010 Rental of Office Equipment	2,955.12	3,898	2,400	(1,498)
630 / 550018 County Wide Canon Photocopier Lease			1,100	1,100
660 / 550130 Rental of Facilities	471.00	784	2,200	1,416
RENTAL AND LEASING TOTAL	\$3,426.12	\$4,682	\$5,700	1,018
OPERATING FUNDS TOTAL	\$1,088,065.86	\$1,276,449	\$1,645,300	368,851
New/Replacement Capital Equipment Request - 71700238*				
579 / 560450 Computer Equipment			7,200	7,200
NEW/REPLACEMENT CAPITAL EQUIPMENT REQUEST TOTAL			\$7,200	7,200

^{*} FY2007 Adjusted Appropriation and Expenditures for all capital equipment accounts represent the year-end balance and accummulated charges, respectively from current and previous fiscal years.

Department 238 Jail Diversion and Crime Prevention

	2007 APPROPRIATION			APPROVED & ADOPTED		
JOB CODE AND TITLE		GRADE	FTE POS.	SALARIES	FTE POS.	SALARIES
01 JAIL DIVERSION AND	CRIME PREVENTION ADMINSTRATION					
01 SUPERVISORY AN	ID CLERICAL - 2380974					
4761 Director Jail Divers	sion/Crime Prevention	24			1.0	\$104,152
4727 Executive Assistan	nt II	18			1.0	\$48,525
0089 Community Service	es Coordinator	24	1.0	\$101,028		
0051 Administrative Ass	sistant V	20	1.0	\$69,171		
0050 Administrative Ass	sistant IV	18	0.7	\$42,134		
0048 Administrative Ass	sistant III	16	2.0	\$99,048		
			4.7	\$311,381	2.0	\$152,677
02 GRAFITTI REMOVAL						
01 PROVIDING GRAF	ITTI REMOVAL - 2380975					
4725 Graffiti Removal T	echnician	15			9.0	\$389,085
2372 Road Equipment (Operator	X			1.0	\$81,536
					10.0	\$470,621
03 CRIME PREVENTION	PROGRAMS					
01 PROVIDING PREV	ENTION PROGRAMS - 2380976					
4744 Deputy Director Ja	all Diversion	23			1.0	\$91,905
0050 Administrative Ass	istant IV	18	2.0	\$116,498	2.0	\$122,392
0048 Administrative Ass	sistant III	16	2.0	\$99,414		
0907 Clerk V		11			1.0	\$37,444
0954 Data Entry Operat	or II	09			1.0	\$30,194
1333 Deputy Sheriff II		D2	3.2	\$170,650		
			7.2	\$386,562	5.0	\$281,935
04 YOUTH SERVICES						
01 YOUTH SERVICES	S SUPERVISORY AND CLERICAL - 2380977					
1315 Director of Youth S	Services	21	1.0	\$68,474	1.0	\$71,609
0046 Administrative Ass	istant I	12			1.0	\$38,921
			1.0	\$68,474	2.0	\$110,530
02 RESEARCH, PLAN	INING AND PROVIDING YOUTH SERVICES - 2380978					
1318 Youth Service Wo	rker III	18	2.0	\$116,498	2.0	\$122,392
1317 Youth Service Wo	rker II	16	2.6	\$128,187	5.0	\$266,771
1316 Youth Service Wo	rker I	15	4.6	\$199,724	5.0	\$224,703
0907 Clerk V		11	1.0	\$35,987		
			10.2	\$480,396	12.0	\$613,866
TOTAL BUDGETED SAL	ARIES AND POSITIONS		23.1	\$1,246,813	31.0	\$1,629,700
TURNOVER ADJUSTME	VT			(\$21,699)		(\$49,800)
OPERATING FUNDS TO	TAL		23.1	\$1,225,114	31.0	\$1,579,900

PERSONAL SERVICES - SUMMARY OF POSITIONS BY GRADE

Department 238 Jail Diversion and Crime Prevention

	2007 Appropriation		APPROVED & ADOPTED	
GRADE	FTE POS.	SALARIES	FTE POS.	SALARIES
X			1.0	\$81,536
D2	3.2	\$170,650		
24	1.0	\$101,028	1.0	\$104,152
23			1.0	\$91,905
21	1.0	\$68,474	1.0	\$71,609
20	1.0	\$69,171		
18	4.7	\$275,130	5.0	\$293,309
16	6.6	\$326,649	5.0	\$266,771
15	4.6	\$199,724	14.0	\$613,788
12			1.0	\$38,921
11	1.0	\$35,987	1.0	\$37,444
09			1.0	\$30,194
TOTAL BUDGETED SALARIES AND POSITIONS	23.1	\$1,246,813	31.0	\$1,629,700
TURNOVER ADJUSTMENT		(21,699)		(49,800)
OPERATING FUNDS TOTAL	23.1	\$1,225,114	31.0	\$1,579,900

239 DEPARTMENT OF CORRECTIONS

http://www.co.cook.il.us

OVERVIEW

DEPARTMENT MISSION

To ensure the safety and security of the citizens of Cook County, the correctional staff, and any person remanded to the custody of the Sheriff; to offer programs designed to motivate detainees and provide self-improvement opportunities to assist them in becoming more productive members of society; and to provide a secure and professionally operated corrections department with a highly qualified, well-trained staff.

GOALS AND OBJECTIVES

- Implement creative detainee programs
- Continue to decrease absenteeism via abuse of time off policies
- · Increased security measures
- · Decrease inmate population

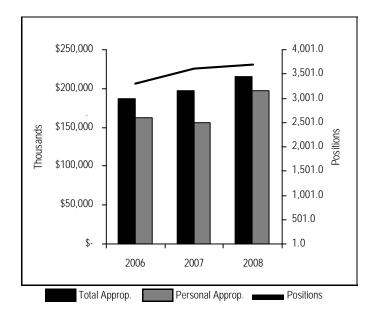
SUMMARY OF OPERATIONS

The Cook County Department of Corrections (CCDOC) is the largest, single-site pre-trial detention facility in the United States and one of the largest detention facilities in the world. The compound covers more than eight city blocks with 10 divisions, a health services facility, 2 education departments, a privatized food service and commissary agency, and 4 additional, onsite Sheriff's With a staff of 3.848 sworn law departments. enforcement officers and civilian employees and a daily count of approximately 9,400 male and female detainees, we have a larger population than many Illinois The CCDOC constantly strives to meet and towns. exceed the standards of the American Correctional Association, the Illinois Department of Corrections Jail and Detention Standards Unit, and the John Howard Association, which monitors the rights of all jail and prison inmates. In addition, the CCDOC has a Canine Unit consisting of eleven (11) Handlers and Canines. The Sheriff's Canine Unit is cross trained in obedience. agility, crowd control, apprehension, narcotics detection, area search, building search, article search and tracking. Utilization of the Sheriff's Canine Unit in the Department of Corrections, as well as on street patrol, has been very productive and is an extremely effective tool for law enforcement. The Program Services Department social provides information. services. assistance, and cultural enrichment programs to detainees at the CCDOC. Religious services are held daily in every division with 9 staff chaplains and 28 religious organizations providing services

counseling to the detainees.

	Appropriations (\$thousands)						
Fund Category	2006 Adopted	2007 Adopted	2008 Approved & Adopted				
General	186,821.0	197,700.1	214,677.8				
Total	186,821.0	197,700.1	214,677.8				
	Adopted	Adopted	Adopted				
FTE Positions	3,294.5	3,606.6	3,687.0				

^{*} Grants prior to FY2008 can be found in Tab Z of the corresponding fiscal year.



MAJOR ACCOMPLISHMENTS

- Increased inmate programming
- Reduction in inmate vandalism and violence
- · Reduction in missed work days by staff
- · Reduction in overtime expenditures

KEY BUDGET INITIATIVES

- Increase use of technology in order to provide cost savings through the Department of Corrections
- Reorganize work force in order to keep overtime at a minimum.

239 DEPARTMENT OF CORRECTIONS

http://www.co.cook.il.us

PROGRAMS

EMERGENCY RESPONSE TEAM

Responsible for transporting high profile inmates to and from court. In cases of inmate disturbances, they regain control. In event of an escape, they investigate, find and return the escapee. They give instruction to youth programs on today's problems of gangs and drugs. Instruct fellow officers on proper ways of handling combative inmates. Help maintain security of institution.

LAW LIBRARY

Library services are available to all detainees. In addition to the services provided, library materials are available to the detainee, which include up-to-date informational, legal, and educational resources.

TRUST OFFICE

The Trust Office is responsible for the accounting of inmate trust fund monies held by the Department. The Office is responsible for recording these monies into the proprietary commissary system efficiently and accurately

RELIGIOUS SERVICE PROGRAM

The Cook County Department of Corrections is committed to fulfilling its obligation to ensure that inmates are able to practice their religion as freely as possible consistent with the operational requirements of a correctional institution. To this end, the Department maintains ongoing affiliations with a member of major faith groups which provide personnel on a volunteer basis, to meet the expressed religious preferences of all segments of the inmate population.

STATISTICS

CRITERIA	2006	2007	2008 E
Average Daily Population	9,335	10,000	10,000
Bookings	99,232	108,000	108,000
Inmates Transported	324,308	320,000	320,000
Inmates Per Officer	4	4	4
Direct Operating Cost per Inmate Day	53	54	59

ACCOUNT NU	JMBER AND TITLE	2007 EXPENDITURES	07 ADJUSTED APPROPRIATION	APPROVED & ADOPTED	DIFFERENCE
PERSONAL S	ERVICES				
110 / 501010	Salaries and Wages of Regular Employees	176,885,532.93	181,193,981	189,414,600	8,220,619
120 / 501210	Overtime Compensation	5,563,271.97	8,702,734	5,250,000	(3,452,734)
136 / 501400	Differential Pay	687.50	750		(750)
169 / 501490	Reclassification of Position Adjustments			84,400	84,400
178 / 501660	Unemployment Compensation			106,700	106,700
185 / 501810	Professional and Technical Membership Fees	2,220.00	2,205	2,200	(5)
189 / 501950	Allowances Per Collective Bargaining Agreement	2,118,871.44	2,049,964	2,100,000	50,036
190 / 501970	Transportation and Other Travel Expenses for Employees	196.00	686		(686)
PERSONAL S	ERVICES TOTAL	\$184,570,779.84	\$191,950,320	\$196,957,900	5,007,580
CONTRACTU	AL SERVICES	, , , , , , , , , , , , , , , , , , , ,	, , , , , , , ,	,,	.,
215 / 520050	Scavenger Services	433,350.00	490,000	480,000	(10,000)
217 / 520100	Transportation for Specific Activities and Purposes	99,283.03	147,000	148,500	1,500
222 / 520190	Laundry and Linen Services	494,808.56	721,280	640,000	(81,280)
223 / 520210	Food Services	8,723,576.96	9,806,491	9,283,200	(523,291)
225 / 520260	Postage	26,451.69	26,950	27,000	50
231 / 520330	Boarding and Lodging of Prisoners	470,000.00	600,000	2,000,000	1,400,000
235 / 520390	Contractual Maintenance Services	67,441.00	88,200	205,000	116,800
240 / 520490	Printing and Publishing	5,402.89	10,290	10,000	(290)
260 / 520830	Professional and Managerial Services	73,307.50	171,500	153,000	(18,500)
298 / 521310	Special or Cooperative Programs	317,179.46	392,000	307,600	(84,400)
	·				
	AL SERVICES TOTAL	\$10,710,801.09	\$12,453,711	\$13,254,300	800,589
	ID MATERIALS				()
320 / 530100	Wearing Apparel	546,102.56	588,000	580,000	(8,000)
330 / 530160	Household, Laundry, Cleaning and Personal Care Supplies	728,190.36	931,000	931,000	
333 / 530270	Institutional Supplies	765,355.88	784,000	1,100,000	316,000
350 / 530600	Office Supplies	141,846.71	161,700		(161,700)
353 / 530640	Books, Periodicals, Publications, Archives and Data Services	213.45	14,700	1,000	(13,700)
355 / 530700	Photographic and Reproduction Supplies	74,626.37	98,000	90,000	(8,000)
388 / 531650	Computer Operation Supplies	69,263.95	73,500		(73,500)
SUPPLIES AN	ID MATERIALS TOTAL	\$2,325,599.28	\$2,650,900	\$2,702,000	51,100
OPERATION A	AND MAINTENANCE				
430 / 540110	Moving Expenses & Minor Remodeling of County Facilities	28,613.17	44,100	15,000	(29,100)
440 / 540130	Maintenance and Repair of Office Equipment	49,698.88	98,000	70,000	(28,000)
441 / 540170	Maintenance and Repair of Data Processing Equipment and Software	464,204.61	539,498	500,000	(39,498)
441 / 540172	County Wide Contract for Maintenance of Data Processing Equipment			166,200	166,200
449 / 540310	Op., Maint. and Repair of Institutional Equipment	481,566.03	514,680	600,000	85,320
OPERATION A	AND MAINTENANCE TOTAL	\$1,024,082.69	\$1,196,278	\$1,351,200	154,922
RENTAL AND	LEASING				
630 / 550010	Rental of Office Equipment	129,380.00	129,380	129,400	20
630 / 550018	County Wide Canon Photocopier Lease			118,300	118,300
	LEASING TOTAL	\$129,380.00	\$129,380	\$247,700	118,320
		\$127,300.00	\$127,300	\$247,700	110,320
819 / 580420	Appropriation Transfer for Corporate Fund/Reimbursement to Corporate Fund	168,000.00	164,640	164,700	60
CONTINGENO	CY TOTAL	\$168,000.00	\$164,640	\$164,700	60
OPERATING I	FUNDS TOTAL	\$198,928,642.90	\$208,545,229	\$214,677,800	6,132,571
New/Rep	placement Capital Equipment Request - 71700239*				
521 / 560420	Institutional Equipment	2,261,895.94	2,850,539	153,500	(2,697,039)
530 / 560510	Office Furnishings and Equipment	380,635.95	440,385	.55,550	(440,385)
540 / 560430	Medical, Dental and Laboratory Equipment	28,638.00	10,000		(470,000)
570 / 560440	Telecommunications Equipment	915,968.34	926,632		(926,632)
	Computer Equipment	925,735.77	920,032 988,504	2 162 200	1,174,796
579 / 560450	Computer Equipment	920,130.11	988,304	2,163,300	1,174,796

ACCOUNT NUMBER AND TITLE	2007 EXPENDITURES	07 ADJUSTED APPROPRIATION	APPROVED & ADOPTED	DIFFERENCE
NEW/REPLACEMENT CAPITAL EQUIPMENT REQUEST TOTAL	\$4,512,874.00	\$5,206,060	\$2,316,800	(2,889,260)
Major Capital Equipment Request 71520530 - JAIL MANAGEMENT INFORMATION SYSTEM				
579 / 560450 Computer Equipment			6,200,000	6,200,000
MAJOR CAPITAL EQUIPMENT REQUEST TOTAL			\$6,200.000	6.200.000

^{*} FY2007 Adjusted Appropriation and Expenditures for all capital equipment accounts represent the year-end balance and accummulated charges, respectively from current and previous fiscal years.

			2007 APPROPRIATION			
JOB C	ODE AND TITLE	GRADE	FTE POS.	SALARIES	FTE POS.	SALARIES
01 OF	FICE OF THE EXECUTIVE DIRECTOR					
01	ADMINISTRATION AND CLERICAL - 2390935					
4762	1st Assistant Executive Director	24			1.0	\$116,724
4729	Executive Assistant IV	20			1.0	\$72,434
4727	Executive Assistant II	18			1.0	\$56,556
4726	Executive Assistant I	16			1.0	\$44,814
0060	Executive Director Department of Corrections	24	1.0	\$124,429	1.0	\$130,724
0012	Assistant To Executive Director - Corrections	24			1.0	\$107,276
1354	Correctional Captain	CO4	0.7	\$50,093		
1355	Correctional Lieutenant	CO3	23.1	\$1,504,503	11.0	\$522,082
1361	Correctional Sergeant	CO2	10.5	\$616,875	3.0	\$160,650
1360	Correctional Officer	CO1	557.9	\$23,184,295	134.0	\$5,886,314
0253	Business Manager III	22	1.0	\$83,343		
0051	Administrative Assistant V	20	1.0	\$64,677		
0050	Administrative Assistant IV	18	2.0	\$109,250		
0048	Administrative Assistant III	16			1.0	\$41,820
0854	Public Information Officer	16	1.0	\$50,081		******
1366	Correctional Rehabilitation Worker I	14	15.0	\$538,049	1.0	\$35,377
0698	Investigator (Doc)	IS2	6.0	\$257,951	2.0	\$92,401
0070	satigator (200)	.02				
00	LEGAL DEDARTMENT, 000000/		619.2	\$26,583,546	158.0	\$7,267,172
	LEGAL DEPARTMENT - 2390936	004				*400.050
1360	Correctional Officer	CO1	4.0	474.044	3.0	\$180,053
0599	Administrative Assistant Legal Affairs	22	1.0	\$74,864		
0051	Administrative Assistant V	20	1.0	\$69,158	1.0	\$68,272
0292	Administrative Analyst II	19	1.0	\$63,613		
0050	Administrative Assistant IV	18			1.0	\$55,602
0048	Administrative Assistant III	16			1.0	\$54,729
0047	Administrative Assistant II	14	1.0	\$45,342	1.0	\$48,117
0906	Clerk IV	09	1.0	\$29,763	1.0	\$30,194
			5.0	\$282,740	8.0	\$436,967
03	INTERNAL INVESTIGATIONS - 2390937					
0641	Investigator IV	20	1.0	\$68,160		
0640	Investigator III	18	1.0	\$48,496		
0046	Administrative Assistant I	12	1.0	\$37,773		
0935	Stenographer IV	11	1.0	\$28,452		
0698	Investigator (Doc)	IS2	10.0	\$516,732		
			14.0	\$699,613		
04	AUDIT AND POLICY UNIT - 2390938		11.0	ψ077,010		
4760	Audit Coordinator	20			1.0	\$71,609
1351	Assistant Correctional Superintendent	22	1.0	\$83,295	1.0	ψ/1,007
1354	Correctional Captain	CO4	1.0	ψ03,273	1.0	\$52,055
1355	Correctional Lieutenant	CO3			1.0	\$66,831
1360	Correctional Officer	CO3			4.0	\$219,000
0051	Administrative Assistant V	20	2.0	¢121 EAE	4.0	ψ ∠ I 7, UUU
			2.0	\$131,545		
0048	Administrative Assistant III	16	1.0	\$52,094		
0046	Administrative Assistant I	12	1.0	\$32,592		
0907	Clerk V	11	1.0	\$34,250		
			6.0	\$333,776	7.0	\$409,495

			2007 Appropriation		APPROVED & ADOPTED	
JOB C	CODE AND TITLE	GRADE	FTE POS.	SALARIES	FTE POS.	SALARIES
02 OF	FICE OF THE ASST EXEC DIR - INTERNAL OPERATIONS					
01	ADMINISTRATION AND CLERICAL - 2390939					
1362	Assistant Executive Director of Corrections	24	1.0	\$102,110	1.0	\$107,276
0050	Administrative Assistant IV	18			1.0	\$60,622
0048	Administrative Assistant III	16	1.0	\$54,203		
0047	Administrative Assistant II	14			1.0	\$41,586
			2.0	\$156,313	3.0	\$209,484
02	DIVISION I - 2390940					
4731	Information/Elevator Operator	X14			1.0	\$34,400
4675	Director of Radio Communications	23	1.0	\$76,869		
1351	Assistant Correctional Superintendent	22	1.0	\$83,801	1.0	\$88,059
1352	Chief Correctional Officer	CO5			1.0	\$77,080
1354	Correctional Captain	CO4	3.0	\$207,140	4.0	\$283,352
1355	Correctional Lieutenant	CO3	5.0	\$303,555	6.0	\$398,656
1361	Correctional Sergeant	CO2	21.0	\$1,236,132	16.0	\$1,040,583
1360	Correctional Officer	CO1	248.0	\$12,208,122	289.0	\$15,216,968
3976	Library Assistant	15	1.0	\$48,756		
0047	Administrative Assistant II	14			1.0	\$50,062
0827	Vocational Instructor II	12	1.0	\$37,773		
2435	Elevator Operator	X14	3.0	\$88,127		
	·		284.0	\$14,290,275	319.0	\$17,189,160
02	DIVISION II - 2390941		204.0	\$14,290,273	319.0	\$17,109,100
1351	Assistant Correctional Superintendent	22	1.0	\$84,165	1.0	\$91,061
1352	Chief Correctional Officer	CO5	1.0	\$04,100	1.0	\$83,783
1354	Correctional Captain	CO3	3.0	\$199,087	4.0	\$267,337
1355	Correctional Lieutenant	CO3	6.0	\$378,109	6.0	\$393,524
1361	Correctional Sergeant	CO2	9.0	\$564,419	15.0	\$965,532
1360	Correctional Officer	CO2	171.0	\$8,449,679	218.0	\$11,541,859
0047	Administrative Assistant II	14	171.0	φ0,447,077	1.0	\$11,341,639
0907	Clerk V	11			1.0	\$28,729
0935	Stenographer IV	11	1.0	\$34,587	1.0	\$20,727
0906	Clerk IV	09	1.0	\$32,068	1.0	\$34,029
0700	Olivity	0,				
0.4	DIVICION VII. 2200042		192.0	\$9,742,114	248.0	\$13,455,916
	DIVISION VI - 2390942	22	1.0	¢02.242	1.0	¢00 411
1351	Assistant Correctional Superintendent	22	1.0	\$83,343	1.0	\$88,411
1352	Chief Correctional Officer	CO5	2.0	¢207.247	1.0	\$83,783
1354	Correctional Captain	CO4	3.0	\$207,246	4.0	\$278,248
1355	Correctional Lieutenant	CO3	6.0	\$358,570	6.0	\$392,893
1361	Correctional Sergeant	CO2	12.0	\$713,919	12.0	\$756,254
1360	Correctional Officer	CO1	195.0	\$9,734,537	204.0	\$10,996,353
0936	Stenographer V	13	1.0	\$41,405		
			218.0	\$11,139,020	228.0	\$12,595,942
	DIVISION IX - 2390943					
1351	Assistant Correctional Superintendent	22	1.0	\$82,119	1.0	\$87,692
1352	Chief Correctional Officer	CO5	1.0	\$65,053	1.0	\$78,500
1354	Correctional Captain	CO4	4.0	\$280,420	4.0	\$262,564
1355	Correctional Lieutenant	CO3	7.0	\$428,250	5.0	\$307,118
1361	Correctional Sergeant	CO2	15.0	\$907,354	14.0	\$855,908
1360	Correctional Officer	CO1	232.0	\$11,502,977	254.0	\$13,140,784
0047	Administrative Assistant II	14			1.0	\$47,142

			2007 APPROPRIATION				APPROVED & ADOPTED
JOB C	CODE AND TITLE	GRADE	FTE POS.	SALARIES	FTE POS.	SALARIES	
0936	Stenographer V	13	1.0	\$42,231			
			261.0	\$13,308,404	280.0	\$14,779,708	
06	DIVISION X - 2390944						
1351	Assistant Correctional Superintendent	22			1.0	\$88,411	
1352	Chief Correctional Officer	CO5	1.0	\$78,149	1.0	\$77,194	
1354	Correctional Captain	CO4	3.0	\$214,375	4.0	\$264,602	
1355	Correctional Lieutenant	CO3	5.0	\$314,809	5.0	\$329,249	
1361	Correctional Sergeant	CO2	17.0	\$1,062,061	12.0	\$777,938	
1360	Correctional Officer	CO1	160.0	\$7,919,947	171.0	\$8,960,094	
0047	Administrative Assistant II	14	1.0	\$39,550	1.0	\$45,008	
			187.0	\$9,628,891	195.0	\$10,542,496	
07	DIVISION XI - 2390945						
1351	Assistant Correctional Superintendent	22	1.0	\$86,674	1.0	\$91,061	
1352	Chief Correctional Officer	CO5	1.0	\$70,920	1.0	\$77,487	
1354	Correctional Captain	CO4	5.0	\$350,965	4.0	\$278,248	
1355	Correctional Lieutenant	CO3	10.0	\$578,514	6.0	\$396,193	
1361	Correctional Sergeant	CO2	23.0	\$1,378,601	19.0	\$1,196,210	
1360	Correctional Officer	CO1	229.0	\$11,152,099	328.0	\$17,608,763	
0047	Administrative Assistant II	14			1.0	\$45,698	
0936	Stenographer V	13	1.0	\$41,405			
			270.0	\$13,659,178	360.0	\$19,693,660	
08	SUPPORT SERVICES - 2390946			, .,,		, ,,,,,,,,,,,,,,,,,,,,,,,,,,,,,,,,,,,,,	
4731	Information/Elevator Operator	X14			2.0	\$65,034	
1351	Assistant Correctional Superintendent	22	1.0	\$86,674			
1352	Chief Correctional Officer	CO5			1.0	\$62,767	
1354	Correctional Captain	CO4			2.0	\$121,998	
1355	Correctional Lieutenant	CO3	2.0	\$127,333	1.0	\$61,812	
1361	Correctional Sergeant	CO2	5.0	\$287,135	9.0	\$595,247	
1360	Correctional Officer	CO1	38.0	\$1,850,261	76.0	\$4,488,924	
2152	Laundry Supervisor II	15	1.0	\$40,773	1.0	\$44,937	
0047	Administrative Assistant II	14			1.0	\$45,162	
2151	Laundry Supervisor I	14	1.0	\$44,425			
0936	Stenographer V	13	1.0	\$43,926			
0046	Administrative Assistant I	12			1.0	\$30,766	
1101	Computer Operator I	12	1.0	\$38,547			
0907	Clerk V	11	1.0	\$36,816			
0906	Clerk IV	09	1.0	\$24,759	3.0	\$93,829	
2145	Seamster I	X12	2.0	\$50,447	2.0	\$56,036	
2171	Laundry Worker I	X11	1.0	\$25,250	1.0	\$27,881	
2412	Janitor II	X09	3.0	\$95,240	3.0	\$105,343	
			58.0	\$2,751,586	103.0	\$5,799,736	
09	DIVISION I ANNEX - 2390947			. , ,		, , . 00	
1351	Assistant Correctional Superintendent	22	1.0	\$83,006			
1352	Chief Correctional Officer	CO5	1.0	\$76,692			
1354	Correctional Captain	CO4	1.0	\$67,222			
1355	Correctional Lieutenant	CO3	2.0	\$120,015			
1361	Correctional Sergeant	CO2	4.0	\$258,272			
1360	Correctional Officer	CO1	50.0	\$2,524,200			
0906	Clerk IV	09	1.0	\$32,068			
0,00							

			2007 APPROPRIATION		APPROVED & ADOPTED	
JOB (CODE AND TITLE	GRADE	FTE POS.	SALARIES	FTE POS.	SALARIES
03 OF	FFICE OF THE ASST. EXEC. DIR ADMIN. & PLANNING					
01	ADMINISTRATION AND CLERICAL - 2390948					
0112	Director of Financial Control III	23	1.0	\$84,146	1.0	\$91,518
1360	Correctional Officer	CO1			4.0	\$210,968
0051	Administrative Assistant V	20	1.0	\$65,028		
0252	Business Manager II	20			1.0	\$56,610
1111	Systems Analyst II	18	1.0	\$57,702		
0048	Administrative Assistant III	16	1.0	\$42,732	2.0	\$81,774
1103	Computer Operator III	16	1.0	\$40,790		
			5.0	\$290,398	8.0	\$440,870
	PERSONNEL AND PAYROLL - 2390949					
4735	Benefits Coordinator	16			1.0	\$54,729
0516	Executive Officer	24	1.0	\$114,435		
0742	Personnel Manager V	22			1.0	\$82,310
0051	Administrative Assistant V	20	1.0	\$64,984		
0246	Payroll Division Supervisor III	18	4.0	*50.004	1.0	\$63,087
0048	Administrative Assistant III	16	1.0	\$52,094	10.0	\$400.00
0047	Administrative Assistant II	14	1.0	\$34,464	12.0	\$482,335
0142	Accountant II	13	1.0	\$35,282		
0936	Stenographer V	13 12	1.0	\$43,926	1.0	¢40.000
0046 0907	Administrative Assistant I Clerk V	11	9.0 1.0	\$327,979	1.0	\$40,082
0907	Clerk IV	09	1.0	\$28,978 \$31,182	1.0	\$27,378
0700	GERTY	07	17.0	\$733,324	17.0	\$749,921
03	DATA PROCESSING - 2390950		17.0	Ψ700,021	17.0	ψ117 ₁ 721
1355	Correctional Lieutenant	CO3			2.0	\$129,584
1360	Correctional Officer	CO1			5.0	\$280,235
1108	Programmer IV	22	1.0	\$65,800	1.0	\$72,463
1107	Programmer III	20	0.7	\$41,781	1.0	\$59,497
1111	Systems Analyst II	18	1.7	\$91,227	1.0	\$60,269
1103	Computer Operator III	16	8.0	\$396,576	8.0	\$419,271
	DDWT NACE CONTRACT		11.4	\$595,384	18.0	\$1,021,319
	PRINT SHOP - 2390951 Administrative Assistant IV	18			1.0	\$50,369
4705	Multilith Operator IV (D.O.C.)	15			1.0	\$50,30 7 \$51,732
0989	Multilith Operator IV	14	1.0	\$43,576	1.0	\$31,732
0906	Clerk IV	09	1.0	ψ 4 5,570	1.0	\$34,029
0934	Stenographer III	09	1.0	\$32,068	1.0	Ψ34,027
2365	Printer	X	1.0	\$58,428	1.0	\$58,428
			3.0	\$134,072	4.0	\$194,558
05	MAIL ROOM - 2390952					
0048	Administrative Assistant III	16			1.0	\$47,048
0046	Administrative Assistant I	12	1.0	\$39,304		
0907	Clerk V	11	14.0	\$485,721	15.0	\$541,140
0955	Data Entry Operator III	11	1.0	\$37,045	1.0	\$39,312
0906	Clerk IV	09	4.0	\$112,333		
0/	I AW LIDDADY CEDVICES 22000E2		20.0	\$674,403	17.0	\$627,500
	LAW LIBRARY SERVICES - 2390953	1/	1.0	¢E2 004		
1267	Administrative Assistant III	16	1.0	\$52,094 \$106,296		
1367	Correctional Rehabilitation Worker II	16	2.0	\$106,286		

			2007 Appropriation		APPROVED & ADOPTED	
JOB (CODE AND TITLE	GRADE	FTE POS.	SALARIES	FTE POS.	SALARIES
3976	Library Assistant	15	4.0	\$195,708		
0047	Administrative Assistant II	14	4.8	\$187,305		
1366	Correctional Rehabilitation Worker I	14	1.0	\$37,457		
			12.8	\$578,850		
07	BUSINESS OFFICE - 2390954		12.0	40.0,000		
1360	Correctional Officer	CO1			1.0	\$63,967
0051	Administrative Assistant V	20			1.0	\$68,272
0048	Administrative Assistant III	16	1.0	\$40,790	1.0	\$40,887
0907	Clerk V	11	1.0	\$37,326	1.0	\$39,312
0226	Cashier I	09	1.0	\$27,140		
0906	Clerk IV	09	1.0	\$32,390	2.0	\$64,566
			4.0	\$137,646	6.0	\$277,004
08	TRUST PROPERTY AND PAYOUTS - 2390955		4.0	\$137,040	0.0	\$211,00°
4763	Trust Supervisor	16			1.0	\$52,996
1360	Correctional Officer	CO1	12.0	\$588,679	4.0	\$231,826
0252	Business Manager II	20	12.0	4000,077	1.0	\$56,610
0251	Business Manager I	18			1.0	\$46,998
0048	Administrative Assistant III	16			1.0	\$52,308
1103	Computer Operator III	16	1.0	\$50,081		**=/***
0046	Administrative Assistant I	12	1.0	\$38,547	10.0	\$307,660
0907	Clerk V	11	4.0	\$124,049	5.0	\$176,814
			18.0	\$801,356	23.0	\$925,212
09	PROGRAM SERVICES DEPARTMENT - 2390956					
1355	Correctional Lieutenant	CO3			1.0	\$64,275
1360	Correctional Officer	CO1			1.0	\$59,154
0095	Program Coordinator	22	1.0	\$77,980	1.0	\$82,310
0837	Law Librarian III	20			1.0	\$70,004
0251	Business Manager I	18	1.0	\$60,048		
1515	Caseworker V	18	1.0	\$57,254	1.0	\$60,622
1369	Correctional Rehabilitation Worker III	17	3.0	\$166,377	3.0	\$162,327
0835	Law Librarian I	16			2.0	\$112,248
1367	Correctional Rehabilitation Worker II	16	8.0	\$423,480	10.0	\$549,728
3976	Library Assistant	15			5.0	\$261,309
0047	Administrative Assistant II	14	1.0	\$38,200	10.0	\$433,351
1366	Correctional Rehabilitation Worker I	14	13.0	\$538,541	31.0	\$1,325,542
0907	Clerk V	11	1.0	\$28,452	1.0	\$35,261
0906	Clerk IV	09	2.0	\$59,683	2.0	\$67,310
			31.0	\$1,450,015	69.0	\$3,283,441
	CENTRAL WAREHOUSE - 2390957			*/0 :==		
1321	Assistant Chief Deputy Sheriff	20	1.0	\$69,158		
1360	Correctional Officer	CO1	4.0	\$193,954	4.0	\$246,242
0906	Clerk IV	09	1.0	\$25,233		
1232	Storekeeper II	09	1.0	\$31,182		
11	INMATE WELFARE - 2390958		7.0	\$319,527	4.0	\$246,242
1360	Correctional Officer	CO1	1.0	\$57,366		
0174	Bookkeeper IV	14	1.0	\$45,794		
0906	Clerk IV	09	2.0	\$60,005		
		3,				
			4.0	\$163,165		

			2007 APPROPRIATION		APPROVED & ADOPTED	
JOB C	CODE AND TITLE	GRADE	FTE POS.	SALARIES	FTE POS.	SALARIES
12	TRAINING ACADEMY - 2390959					
1355	Correctional Lieutenant	CO3	1.0	\$61,180	1.0	\$47,462
1360	Correctional Officer	CO1	14.0	\$702,759	54.0	\$2,354,022
0047	Administrative Assistant II	14	1.0	\$41,115		
0907	Clerk V	11	1.0	\$35,987		
			17.0	\$841,041	55.0	\$2,401,484
13	SAFETY DIVISION - 2390960					
1388	Coordinator of Safety	24	1.0	\$81,283		
4675	Director of Radio Communications	23			1.0	\$91,905
1361	Correctional Sergeant	CO2			1.0	\$65,916
2140	Dietitian V	22	1.0	\$83,323	1.0	\$88,192
1389	Safety Engineer III	21	1.0	\$62,221	1.0	\$68,473
1712	Safety Officer	20	2.0	\$136,734	1.0	\$72,657
2028	Sanitarian II	16		\$41,181	1.0	\$42,971
1366	Correctional Rehabilitation Worker I	14	1.0	\$45,338	1.0	\$35,377
0906	Clerk IV	09			1.0	\$34,029
			6.0	\$450,080	8.0	\$499,520
04 OF	FICE OF THE ASST. EXEC. DIR PROGRAMS & SPECIAL UNITS					
01	ADMINISTRATION AND CLERICAL - 2390961					
0012	Assistant To Executive Director - Corrections	24	1.0	\$102,109		
			1.0	\$102,109		
02	RECORD OFFICE - 2390962					
1355	Correctional Lieutenant	CO3			2.0	\$136,331
1361	Correctional Sergeant	CO2			9.0	\$597,118
0174	Bookkeeper IV	14	1.0	\$43,296		
0046	Administrative Assistant I	12	59.2	\$2,164,907	60.0	\$2,339,036
0907	Clerk V	11			5.0	\$188,681
0984	Microfilm Operator III	10	1.0	\$29,625		
0226	Cashier I	09			1.0	\$28,802
0906	Clerk IV	09			4.0	\$119,563
			61.2	\$2,237,828	81.0	\$3,409,531
03	RECEIVING AND CLASSIFICATION - 2390963			, , . , .		, ,
	Assistant Correctional Superintendent	22			1.0	\$74,542
1354	Correctional Captain	CO4			2.0	\$125,500
1355	Correctional Lieutenant	CO3	3.0	\$183,823	1.0	\$64,275
1361	Correctional Sergeant	CO2	6.0	\$368,596	12.0	\$763,816
1360	Correctional Officer	CO1	115.0	\$5,760,345	151.0	\$8,416,221
0047	Administrative Assistant II	14			1.0	\$47,300
0936	Stenographer V	13	1.0	\$41,419		
			125.0	\$6,354,183	168.0	\$9,491,654
06	DIVISION V - 2390964					
1351	Assistant Correctional Superintendent	22	1.0	\$86,674	1.0	\$85,430
1352	Chief Correctional Officer	CO5	1.0	\$76,692	1.0	\$83,783
1354	Correctional Captain	CO4	3.0	\$212,510	4.0	\$268,752
1355	Correctional Lieutenant	CO3	6.0	\$361,926	6.0	\$379,445
1361	Correctional Sergeant	CO2	10.0	\$602,155	9.0	\$581,294
1360	Correctional Officer	CO1	193.0	\$9,513,360	197.0	\$10,345,317
0047	Administrative Assistant II	14			1.0	\$47,142
0936	Stenographer V	13	1.0	\$42,636		
0907	Clerk V	11	1.0	\$37,037		

			2007 Appropriation			
JOB (CODE AND TITLE	GRADE	FTE POS.	SALARIES	FTE POS.	SALARIES
			216.0	\$10,932,990	219.0	\$11,791,163
	DIVISION IV - 2390965	20		\$70.440		470.000
1351	Assistant Correctional Superintendent	22	1.0	\$78,119	1.0	\$79,292
1352	Chief Correctional Officer	CO5		4004.000	1.0	\$80,573
1354	Correctional Captain	CO4	3.0	\$201,982	5.0	\$291,873
1355	Correctional Lieutenant	CO3	6.0	\$368,366	6.0	\$366,904
1361	Correctional Sergeant	CO2	10.0	\$598,341	10.0	\$645,997
1360	Correctional Officer	CO1	122.0	\$5,999,323	142.0	\$7,338,445
1103	Computer Operator III	16	1.0	\$49,072		445.000
0047	Administrative Assistant II	14	4.0	400 705	1.0	\$45,008
0936	Stenographer V	13	1.0	\$38,735	1// 0	¢0.040.000
09	DIVISION III/VIII - 2390966		144.0	\$7,333,938	166.0	\$8,848,092
1351	Assistant Correctional Superintendent	22	1.0	\$86,674	1.0	\$87,416
1352	Chief Correctional Officer	CO5	1.0	\$79,748	1.0	\$83,783
1354	Correctional Captain	CO4	2.0	\$139,918	5.0	\$331,014
1355	Correctional Lieutenant	CO3	6.0	\$364,914	7.0	\$437,403
1361	Correctional Sergeant	CO2	26.0	\$1,598,356	19.0	\$1,146,296
1360	Correctional Officer	CO1	263.0	\$13,118,750	331.0	\$17,315,648
0047	Administrative Assistant II	14			1.0	\$47,142
0936	Stenographer V	13	1.0	\$41,894		
			300.0	\$15,430,254	365.0	\$19,448,702
	FFICE OF THE ASST. EXEC. DIR EXTERNAL OPERATIONS					
	ADMINISTRATION AND CLERICAL - 2390967					
1387	Director of Residential Program	24	1.0	\$102,109		
1351	Assistant Correctional Superintendent	22	1.0	\$78,346		
1103	Computer Operator III	16	1.0	\$50,081		
0047	Administrative Assistant II	14	2.0	\$85,553	1.0	\$44,858
02	CHIEF OF SECURITY - 2390968		5.0	\$316,089	1.0	\$44,858
4765	Facilities Coordinator	18			1.0	\$47,048
1351	Assistant Correctional Superintendent	22			2.0	\$158,269
1352	Chief Correctional Officer	CO5	6.0	\$451,726	2.0	\$154,974
1354	Correctional Captain	CO4	2.0	\$131,865	3.0	\$184,941
1355	Correctional Lieutenant	CO3			6.0	\$393,637
1361	Correctional Sergeant	CO2	11.0	\$673,786	20.0	\$1,288,051
1360	Correctional Officer	CO1	289.0	\$14,314,894	351.0	\$19,649,639
0047	Administrative Assistant II	14			1.0	\$41,228
0936	Stenographer V	13	2.0	\$74,314		
0906	Clerk IV	09			1.0	\$32,021
			310.0	\$15,646,585	387.0	\$21,949,808
	TRANSPORTATION - 2390969	204			1.0	Φ7/ 27A
1354	Correctional Captain	CO4	2.0	¢102.022	1.0	\$76,374
1355	Correctional Lieutenant	CO3	3.0	\$183,823	4.0	¢2.4F.200
1361	Correctional Sergeant	CO2	1.0	\$45,804	4.0	\$245,280
1360	Correctional Officer	CO1	58.0	\$2,898,519	84.0	\$4,935,788
0907	Clerk V	11	1.0	\$33,283	1.0	\$30,194
04	CANINE UNIT - 2390970		63.0	\$3,161,429	90.0	\$5,287,636
1354	Correctional Captain	CO4			1.0	\$73,445

			2007 APPROPRIATION					PROVED DOPTED
JOB C	ODE AND TITLE	GRADE	FTE POS.	SALARIES	FTE POS.	SALARIES		
1355	Correctional Lieutenant	CO3			1.0	\$61,812		
0597	Canine Specialist	17	9.0	\$488,911	9.0	\$514,051		
			9.0	\$488,911	11.0	\$649,308		
05	SPECIAL RESPONSE TEAM - 2390971							
1354	Correctional Captain	CO4	1.0	\$72,696				
1355	Correctional Lieutenant	CO3			3.0	\$188,990		
1361	Correctional Sergeant	CO2	2.0	\$119,330				
1360	Correctional Officer	CO1	20.0	\$977,163	57.0	\$2,911,290		
			23.0	\$1,169,189	60.0	\$3,100,280		
06	COMMUNICATIONS CENTER - 2390972							
1361	Correctional Sergeant	CO2	1.0	\$59,665	1.0	\$47,888		
0906	Clerk IV	09	1.0	\$26,291				
			2.0	\$85,956	1.0	\$47,888		
06 EX	TERNAL SECURITY BEDS							
01	SECURITY - 2390973							
1355	Correctional Lieutenant	CO3	1.0	\$61,180				
1361	Correctional Sergeant	CO2	2.0	\$119,433				
1360	Correctional Officer	CO1	12.0	\$579,198				
			15.0	\$759,811				
TOTAL	BUDGETED SALARIES AND POSITIONS		3,606.6	\$176,925,464	3,687.0	\$197,115,800		
TURNO	OVER ADJUSTMENT			(\$5,639,231)		(\$7,701,200)		
OPERA	ATING FUNDS TOTAL		3,606.6	\$171,286,233	3,687.0	\$189,414,600		

PERSONAL SERVICES - SUMMARY OF POSITIONS BY GRADE

		2007 APPROPRIATION		
GRADE	FTE POS.	SALARIES	FTE POS.	OOPTED SALARIES
X14	3.0	\$88,127	3.0	\$99,434
X12	2.0	\$50,447	2.0	\$56,036
X11	1.0	\$25,250	1.0	\$27,881
X09	3.0	\$95,240	3.0	\$105,343
X	1.0	\$58,428	1.0	\$58,428
IS2	16.0	\$774,683	2.0	\$92,401
CO5	12.0	\$898,980	12.0	\$943,707
CO4	33.7	\$2,335,519	48.0	\$3,160,303
CO3	92.1	\$5,698,870	83.0	\$5,138,476
CO2	185.5	\$11,210,234	185.0	\$11,729,978
CO1	2,983.9	\$143,230,427	3,067.0	\$162,597,874
24	6.0	\$626,475	4.0	\$462,000
23	2.0	\$161,015	2.0	\$183,423
22	17.0	\$1,388,200	16.0	\$1,344,919
21	1.0	\$62,221	1.0	\$68,473
20	10.7	\$711,225	9.0	\$595,965
19	1.0	\$63,613		
18	7.7	\$423,977	9.0	\$501,173
17	12.0	\$655,288	12.0	\$676,378
16	29.0	\$1,501,635	31.0	\$1,595,323
15	6.0	\$285,237	7.0	\$357,978
14	45.8	\$1,808,005	69.0	\$2,957,497
13	12.0	\$487,173		
12	74.2	\$2,717,422	72.0	\$2,717,544
11	29.0	\$981,983	30.0	\$1,079,443
10	1.0	\$29,625		
09	19.0	\$556,165	18.0	\$565,750
TOTAL BUDGETED SALARIES AND POSITIONS	3,606.6	\$176,925,464	3,687.0	\$197,115,800
TURNOVER ADJUSTMENT		(5,639,231)		(7,701,200)
OPERATING FUNDS TOTAL	3,606.6	\$171,286,233	3,687.0	\$189,414,600



249 SHERIFF'S MERIT BOARD

http://www.co.cook.il.us

OVERVIEW

DEPARTMENT MISSION

To assure the people of Cook County that upon request of the Sheriff, the Sheriff's Merit Board will conduct applicant testing and present to the Sheriff a certified roster of candidates for hiring and promotional purposes. Such rosters shall be in compliance with all legal and regulatory mandates and be representative of the demographics of the County, formulated in an equitable and unbiased manner.

GOALS AND OBJECTIVES

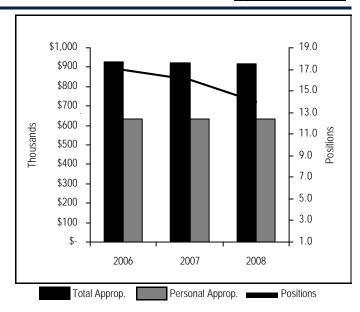
- Ensure that the personnel actions of the Sheriff's Department are done fairly and equitably.
- To continue assisting the Sheriff in the process of hiring, discipline and promotion of employees.

SUMMARY OF OPERATIONS

To assure the people of Cook County that upon request of the Sheriff, the Sheriff's Merit Board will conduct applicant testing and present to the Sheriff a certified roster of candidates for hiring and promotional purposes. Such rosters shall be in compliance with all legal and regulatory mandates and be representative of the demographics of the County, formulated in an equitable and unbiased manner. It is furthermore the mission of the Sheriff's Merit Board to conduct hearings on disciplinary matters which are referred to the Sheriff's Merit Board by the Sheriff wherein the recommended discipline exceeds thirty (30) days suspension. The Board will assure that such hearings are conducted and administered with all legal and regulatory mandates. The authority, duties and responsibilities of the Sheriff's Merit Board are mandated by the Illinois Compiled Statutes (ILCS) Chapter 55 section 3-7 and the Sheriff's Merit Board Rules and Regulations.

	Appropriations (\$thousands)						
Fund Category	2006 Adopted	2007 Adopted	2008 Approved & Adopted				
General	927.6	922.2	917.6				
Total	927.6	922.2	917.6				
	Adopted	Adopted	Adopted				
FTE Positions	17.0	16.0	14.0				

 $^{^{\}star}$ Grants prior to FY2008 can be found in Tab Z of the corresponding fiscal year.



MAJOR ACCOMPLISHMENTS

 Administered approximately 5,500 tests to potential Sheriff's employees.

KEY BUDGET INITIATIVES

 Increase the number of tests administered to candidates with limited budget increase.

PROGRAMS

EMPLOYEE CERTIFICATION

State statute requires that Merit Board employees be certified to conduct physical agility tests to potential Sheriff's employees.

STATISTICS

CRITERIA	2006	2007	2008 E
Cases Opened	46	46	48
Tests Administered - Candidates Scheduled	7,165	6,380	7,500
Tests Administered - Appearance of Candidates	5,530	5,480	6,500

Department 249 Sheriff's Merit Board

ACCOUNT NUMBER AN	D TITLE	2007 EXPENDITURES	07 ADJUSTED APPROPRIATION	APPROVED & ADOPTED	DIFFERENCE
PERSONAL SERVICES					
110 / 501010 Salaries a	and Wages of Regular Employees	608,109.31	618,614	634,200	15,586
169 / 501490 Reclassif	cation of Position Adjustments			1,100	1,100
183 / 501770 Seminars	for Professional Employees		294	300	6
185 / 501810 Professio	nal and Technical Membership Fees		490	500	10
186 / 501860 Training F	Programs for Staff Personnel	2,272.30	9,800	10,000	200
190 / 501970 Transport	ation and Other Travel Expenses for Employees	2,700.00	2,940	3,000	60
PERSONAL SERVICES	TOTAL	\$613,081.61	\$632,138	\$649,100	16,962
CONTRACTUAL SERVICE	ES				
225 / 520260 Postage		4,900.00	4,900	6,000	1,100
240 / 520490 Printing a	nd Publishing	1,524.45	4,410	4,000	(410)
245 / 520610 Advertising	g For Specific Purposes	6,791.64	4,410	4,000	(410)
260 / 520830 Professio	nal and Managerial Services	185,053.75	196,000	166,500	(29,500)
268 / 521030 Court Rep	porting, Stenographic, Transcribing, or Interpreter Services	44,553.25	49,000	50,000	1,000
CONTRACTUAL SERVICE	ES TOTAL	\$242,823.09	\$258,720	\$230,500	(28,220)
SUPPLIES AND MATERI	ALS				
350 / 530600 Office Su	pplies	4,154.03	5,880	6,400	520
353 / 530640 Books, Po	eriodicals, Publications, Archives and Data Services	70.70	294	500	206
360 / 530790 Medical, I	Dental, and Laboratory and Supplies			25,000	25,000
388 / 531650 Computer	Operation Supplies	93.69	1,470	1,500	30
SUPPLIES AND MATERI	ALS TOTAL	\$4,318.42	\$7,644	\$33,400	25,756
OPERATION AND MAIN	FENANCE				
440 / 540130 Maintena	nce and Repair of Office Equipment	2,120.00	1,950	2,100	150
OPERATION AND MAIN	FENANCE TOTAL	\$2,120.00	\$1,950	\$2,100	150
RENTAL AND LEASING					
630 / 550010 Rental of	Office Equipment	2,500.00	3,332		(3,332)
630 / 550018 County W	ide Canon Photocopier Lease			2,500	2,500
RENTAL AND LEASING	TOTAL	\$2,500.00	\$3,332	\$2,500	(832)
OPERATING FUNDS TO	TAL	\$864,843.12	\$903,784	\$917,600	13,816
New/Replacem	ent Capital Equipment Request - 71700249	*			
521 / 560420 Institution	al Equipment	7,250.00	8,000		(8,000)
530 / 560510 Office Fu	rnishings and Equipment	4,587.00	9,400		(9,400)
579 / 560450 Compute	Equipment	53,987.00	55,699		(55,699)
NEW/REPLACEMENT CA	APITAL EQUIPMENT REQUEST TOTAL	\$65,824.00	\$73,099		(73,099)

^{*} FY2007 Adjusted Appropriation and Expenditures for all capital equipment accounts represent the year-end balance and accummulated charges, respectively from current and previous fiscal years.

Department 249 Sheriff's Merit Board

			2007 DPRIATION		PROVED DOPTED
JOB CODE AND TITLE	GRADE	FTE POS.	SALARIES	FTE POS.	SALARIES
01 GENERAL ADMINISTRATION					
01 CLERICAL CERTIFICATION OF PAYROLLS - 2490902					
0098 Chairman - Sheriff's Merit Board	ZZ			1.0	\$31,681
0098 Chairman - Sheriff's Merit Board	22	1.0	\$31,680		
0099 Merit Board Member	ZZ			7.0	\$211,184
0099 Merit Board Member	22	8.0	\$211,176		
0720 Merit Board Administrator	23	1.0	\$91,023	1.0	\$95,628
0050 Administrative Assistant IV	18	2.0	\$115,362	2.0	\$108,713
		12.0	\$449,241	11.0	\$447,206
02 SELECTION PROCESS					
01 PROCESSING APPLICATIONS - 2490903					
0641 Investigator IV	20	1.0	\$66,561		\$59,497
0047 Administrative Assistant II	14	1.0	\$40,127	2.0	\$85,652
0638 Investigator I	14	1.0	\$37,977	1.0	\$41,820
0936 Stenographer V	13	1.0	\$37,333		
		4.0	\$181,998	3.0	\$186,969
TOTAL BUDGETED SALARIES AND POSITIONS		16.0	\$631,239	14.0	\$634,200
TURNOVER ADJUSTMENT					
OPERATING FUNDS TOTAL		16.0	\$631,239	14.0	\$634,200

PERSONAL SERVICES - SUMMARY OF POSITIONS BY GRADE

Department 249 Sheriff's Merit Board

	2007 Appropriation			ROVED OOPTED
GRADE	FTE POS.	SALARIES	FTE POS.	SALARIES
27			8.0	\$242,865
23	1.0	\$91,023	1.0	\$95,628
22	9.0	\$242,856		
20	1.0	\$66,561		\$59,497
18	2.0	\$115,362	2.0	\$108,713
14	2.0	\$78,104	3.0	\$127,472
13	1.0	\$37,333		
TOTAL BUDGETED SALARIES AND POSITIONS	16.0	\$631,239	14.0	\$634,200
TURNOVER ADJUSTMENT				
OPERATING FUNDS TOTAL	16.0	\$631,239	14.0	\$634,200

Department 535 Intergovernmental Agreement/ETSB

ACCOUNT NUMBER AND TITLE	2007 EXPENDITURES	07 ADJUSTED APPROPRIATION	APPROVED & ADOPTED	DIFFERENCE
PERSONAL SERVICES				
110 / 501010 Salaries and Wages of Regular Employees	901,166.99	896,614	962,100	65,486
115 / 501170 Appropriation Adjustment for Personal Services			12,000	12,000
120 / 501210 Overtime Compensation	36,582.70	67,200	67,200	
124 / 501250 Employee Health Insurance Allotment	800.00			
170 / 501510 Mandatory Medicare Costs	13,740.38	13,003	14,000	997
174 / 501570 Pension	66,139.40	76,176	81,800	5,624
175 / 501590 Life Insurance Program	2,680.03	3,269	3,600	331
176 / 501610 Health Insurance	158,116.19	150,888	151,300	412
177 / 501640 Dental Insurance Plan	5,080.62	5,677	5,200	(477)
179 / 501690 Vision Care Insurance	1,586.44	1,269	1,300	31
189 / 501950 Allowances Per Collective Bargaining Agreement	3,150.00			
PERSONAL SERVICES TOTAL	\$1,189,042.75	\$1,214,096	\$1,298,500	84,404
OPERATION AND MAINTENANCE				
441 / 540170 Maintenance and Repair of Data Processing Equipment and Software	6,388.00	26,088		(26,088)
441 / 540172 County Wide Contract for Maintenance of Data Processing Equipment			30,000	30,000
OPERATION AND MAINTENANCE TOTAL	\$6,388.00	\$26,088	\$30,000	3,912
CONTINGENCY				
818 / 580033 Reimbursement to Designated Fund	(246,997.06)	(254,685)	(279,100)	(24,415)
883 / 580260 Cook County Administration	1,327.00	1,327		(1,327)
CONTINGENCY TOTAL	(\$245,670.06)	(\$253,358)	(\$279,100)	(25,742)
OPERATING FUNDS TOTAL	\$949,760.69	\$986,826	\$1,049,400	62,574

Department 535 Intergovernmental Agreement/ETSB

			2007 Opriation		PROVED DOPTED
JOB CODE AND TITLE	GRADE	FTE POS.	SALARIES	FTE POS.	SALARIES
01 EMERGENCY TELEPHONE SYSTEMS BOARD					
01 ADMINISTRATION AND CLERICAL - 5351472					
1039 ETSB Coordinator - 911	24	1.0	\$93,628	1.0	\$98,364
0295 Administrative Analyst V	23	1.0	\$82,177	1.0	\$86,275
0294 Administrative Analyst IV	22	1.0	\$77,424	1.0	\$82,310
0292 Administrative Analyst II	19	2.0	\$125,088	2.0	\$131,376
		5.0	\$378,317	5.0	\$398,325
02 ETSB DISPATCH PERSONNEL - 5350623					
4734 Telecommunicator/Supervisor	19			3.0	\$195,199
4733 Telecommunicator	17			3.0	\$172,587
1373 Radio Dispatch Supervisor	19	3.0	\$182,660		
1344 Radio Dispatcher	17	3.0	\$159,529		
		6.0	\$342,189	6.0	\$367,786
03 FOREST PRESERVE DISPATCH PERSONNEL - 5350624					
4734 Telecommunicator/Supervisor	19			3.0	\$195,976
1373 Radio Dispatch Supervisor	19	3.0	\$175,680		
		3.0	\$175,680	3.0	\$195,976
TOTAL BUDGETED SALARIES AND POSITIONS		14.0	\$896,186	14.0	\$962,100
TURNOVER ADJUSTMENT					
OPERATING FUNDS TOTAL		14.0	\$896,186	14.0	\$962,100

PERSONAL SERVICES - SUMMARY OF POSITIONS BY GRADE

Department 535 Intergovernmental Agreement/ETSB

		2007 Appropriation		ROVED OOPTED
GRADE	FTE POS.	SALARIES	FTE POS.	SALARIES
24	1.0	\$93,628	1.0	\$98,364
23	1.0	\$82,177	1.0	\$86,275
22	1.0	\$77,424	1.0	\$82,310
19	8.0	\$483,428	8.0	\$522,551
17	3.0	\$159,529	3.0	\$172,587
TOTAL BUDGETED SALARIES AND POSITIONS	14.0	\$896,186	14.0	\$962,100
TURNOVER ADJUSTMENT				
OPERATING FUNDS TOTAL	14.0	\$896,186	14.0	\$962,100

Department 546 Sheriff's Youthful Offender Alcohol & Drug Education

ACCOUNT NUMBER AND TITLE	2007 EXPENDITURES	07 ADJUSTED APPROPRIATION	APPROVED & ADOPTED	DIFFERENCE
PERSONAL SERVICES				
185 / 501810 Professional and Technical Membership Fees			500	500
186 / 501860 Training Programs for Staff Personnel			1,500	1,500
190 / 501970 Transportation and Other Travel Expenses for Employees			1,000	1,000
PERSONAL SERVICES TOTAL			\$3,000	3,000
CONTRACTUAL SERVICES				
225 / 520260 Postage			2,000	2,000
240 / 520490 Printing and Publishing			2,500	2,500
CONTRACTUAL SERVICES TOTAL			\$4,500	4,500
SUPPLIES AND MATERIALS				
350 / 530600 Office Supplies			3,000	3,000
353 / 530640 Books, Periodicals, Publications, Archives and Data Services			1,000	1,000
388 / 531650 Computer Operation Supplies			3,500	3,500
SUPPLIES AND MATERIALS TOTAL			\$7,500	7,500
CONTINGENCY				
883 / 580260 Cook County Administration			700	700
CONTINGENCY TOTAL			\$700	700
OPERATING FUNDS TOTAL			\$15,700	15,700

Department 563 Sheriff's Police Narcotics Enforcement Program

ACCOUNT NUMBER AND TITLE	2007 EXPENDITURES	07 ADJUSTED APPROPRIATION	APPROVED & ADOPTED	DIFFERENCE
PERSONAL SERVICES				
110 / 501010 Salaries and Wages of Regular Employees	1,092,118.58	1,137,772		(1,137,772)
120 / 501210 Overtime Compensation	37,188.53			
136 / 501400 Differential Pay	2,214.29			
170 / 501510 Mandatory Medicare Costs	7,750.11	16,498		(16,498)
172 / 501540 Workers' Compensation	17,067.00	17,067		(17,067)
174 / 501570 Pension		102,400		(102,400)
175 / 501590 Life Insurance Program	1,682.37	2,508		(2,508)
176 / 501610 Health Insurance	93,792.75	165,234		(165,234)
177 / 501640 Dental Insurance Plan	2,945.78	4,840		(4,840)
178 / 501660 Unemployment Compensation		17,067		(17,067)
179 / 501690 Vision Care Insurance	341.00	1,803		(1,803)
189 / 501950 Allowances Per Collective Bargaining Agreement	5,200.00			
PERSONAL SERVICES TOTAL	\$1,260,300.41	\$1,465,189		(1,465,189)
OPERATING FUNDS TOTAL	\$1,260,300.41	\$1,465,189		(1,465,189)

PERSONAL SERVICES - SUMMARY OF POSITIONS BY GRADE

Department 563 Sheriff's Police Narcotics Enforcement Program

	2007 Appropriation	APPROVED & ADOPTED
GRADE	FTE POS. SALARIES	FTE POS. SALARIES
P1		_
TOTAL BUDGETED SALARIES AND POSITIONS		
TURNOVER ADJUSTMENT		
OPERATING FUNDS TOTAL		

SECTION CONTENTS

Department Narrative Department Budget

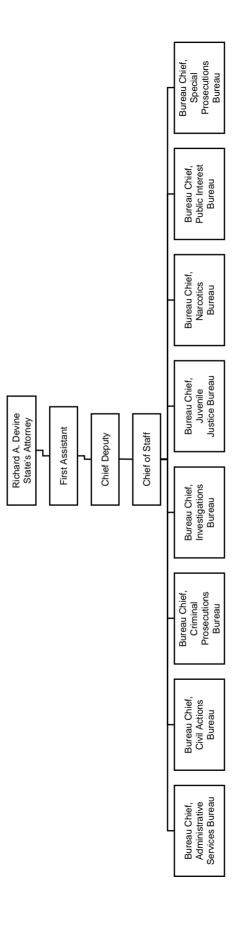
- -- Distribution by Appropriation Classification -- Personal Services, Summary of Positions
- -- Summary of Positions by Grade

Grant Summary

Grant Budget(s)

250 - State's Attorney	T-1
560 - State's Attorney Narcotics Nuisance Abatement	T-25
561 - State's Attorney Narcotics Forfeiture	T-28
562 - State's Attorney Bad Check Diversion Program	T-31
566 - Capital Litigation Trust Fund	T-32

COOK COUNTY STATE'S ATTORNEY'S OFFICE



OVERVIEW

DEPARTMENT MISSION

To preserve the public safety, ensure the fair and efficient administration of justice and improve the delivery of services to the citizens of Cook County in the prosecution of criminal offenses, provide assistance to victims and witnesses, and vigorously represent the County of Cook and its officers in all civil proceedings.

GOALS AND OBJECTIVES

 In 2008 we intend to intensify our ongoing efforts to increase diversity among our prosecutorial staff and promote cultural awareness within the Office

SUMMARY OF OPERATIONS

State's Attorney's Office prosecutes all criminal cases involving misdemeanor and felony crimes committed in Cook County. The office files legal actions to enforce child support orders, protect consumers and the elderly from exploitation, and assist thousands of victims of domestic violence every year. The civil law section of the office represents all county elected officials and county agencies. The State's Attorney's Office is divided into eight bureaus. They are: Criminal Prosecutions Bureau, Civil Actions Bureau, Special Prosecutions Bureau, Investigations Bureau, Public Interest Bureau, Bureau of Administrative Services, Narcotics Prosecutions Bureau, and Juvenile Justice Bureau.

The Criminal Prosecutions Bureau is the largest bureau in the office, and is divided into two major divisions: the Felony Trial Division and Municipal Division. Each division is further divided into specialized units, which are at various locations within the City of Chicago and in five locations in suburban Cook County. On a daily basis, the Bureau staffs over 90 courtrooms in the second largest unified criminal justice system in the country.

The Felony Trial Division is comprised of the Felony Review Unit, the Preliminary Hearing/Grand Jury Unit, the Sex Crimes Division, the Chicago Felony Trial Courts (located at 2650 South California and at the Skokie and Bridgeview Courthouses), the Special Litigation Unit, the DNA Review Unit, and the Criminal Appeals Division. The other major division within the Criminal Prosecutions Bureau is the Municipal Division. This Division is divided into six municipal districts that mirror the organization and structure of the Circuit Court of Cook County. The First Municipal District encompasses the City of Chicago. Within the First Municipal District, the Criminal Prosecutions Bureau

operates the First Municipal Prosecutions Division and the Domestic Violence Division. The First Municipal Prosecutions Division staffs seven misdemeanor courtrooms and handles over 180,000 misdemeanor cases a year. The Domestic Violence Division prosecutes over 20,000 domestic violence cases each year in five dedicated courtrooms. The suburban Cook County court system is organized into five geographic regions. Each of the County's 126 suburban municipalities are assigned to a regional municipal district, served by one courthouse with judges hearing all criminal and traffic cases, as well as certain types of civil cases, for that area.

The Civil Actions Bureau serves as legal counsel for all Cook County government agencies. The Civil Actions Bureau has units focusing on Medical Litigation, Labor and Employment, Torts and Civil Rights, Industrial Claims, Revenue Recovery, Transactions and Health Law, Municipal Litigation, Real Estate Taxation, and Special Projects and Assignments. The Special Prosecutions Bureau employs experienced prosecutors to investigate and prosecute complex criminal cases. It includes special units for Financial and Governmental Crimes, Gang Crimes, Professional Standards (illegal conduct by government employees), Auto Theft, and Organized Crime/Cold Case (primarily old, unsolved The Investigations and Administrative murders). Services Bureaus supply investigative, technical, and administrative assistance to the office. The investigators are sworn law enforcement officers with full police powers.

The Bureau of Administrative Services also contains the national award-winning Victim Assistance Program that provides services to crime victims. The Public Interest Bureau initiates civil and criminal suits to protect individuals and the general public interest. It is comprised of units for Consumer Fraud, Child Support Enforcement, and Seniors and Persons with Disabilities. The Narcotics Prosecutions Bureau was created in response to the tremendous increase in narcotics prosecutions. The units in the Narcotics Bureau are Forfeitures, Complex Narcotics Prosecution, Preliminary Hearings and Grand Jury, Felony Trial, and Day Narcotics (courtroom dedicated exclusively to narcotics cases).

The Juvenile Justice Bureau consists of two divisions: Delinquency and Child Protection. The Delinquency Division is responsible for prosecution of crimes committed by children under the age of 17. The Child Protection Division represents the interests of children who have been abused or neglected by their parents or guardians. These civil cases decide issues concerning who should care for the child and where the child should

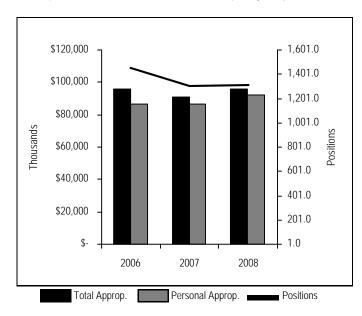
250 STATE'S ATTORNEY

http://www.co.cook.il.us

live. The Criminal Prosecutions Bureau handles the case if a parent or guardian commits a crime against the child.

	Appropriations (\$thousands)					
Fund Category	2006 Adopted	2007 Adopted	2008 Approved & Adopted			
General	96,181.0	90,919.6	95,781.4			
Grants *	N/A	N/A	22,414.6			
Total	96,181.0	90,919.6	118,196.0			
	Adopted	Adopted	Adopted			
FTE Positions	1,448.7	1,301.1	1,601.0			

^{*} Grants prior to FY2008 can be found in Tab Z of the corresponding fiscal year.



MAJOR ACCOMPLISHMENTS

- Joint effort with the Chicago Police to target major drug dealers
- Tripling of the number of referrals to drug treatment programs for minor drug offenses
- Implementation of the philosophy of Balanced and Restorative Justice, which has resulted in a two-thirds reduction in the number of juveniles entering the court system by finding alternatives to incarceration
- Establishment of a Domestic Violence Unit recognized by the Department of Justice as a national model

KEY BUDGET INITIATIVES

 By the end of 2008, we expect to have fully implemented our new criminal case management system. Designed as a replacement for the PROMIS system, which dates from the early 1980's, this system was funded by the Major Capital Equipment Program in 2004, and represents the culmination of a nearly 5 year project. The "go live" date for this project is November, 2008, and we are on schedule and within budget.

PROGRAMS

CONTINUING LEGAL EDUCATION (CLE)

Will train all attornies in compliance with Illinois Supreme Court Continuing Legal Education (CLE) requirements

STATISTICS

CRITERIA	2006	2007	2008 E
Felony Criminal Cases Initiated (1)	59,787	60,000	60,000
Special Prosecutions Bureau - New Investigations Opened	1,072	1,100	1,020
Juvenile Court - Delinquency Cases Screened	18,719	20,000	19,000
Juvenile Court - Child Protection Cases Screened	1,402	1,500	1,560
Public Interest Bureau - Child Support Established (2)	55,196,078	57,000,000	58,000,000
Investigation Bureau - Service Requests (3)	75,662	73,500	73,500
Civil Action Bureau - Cases Pending (4)	29,109	29,000	29,000
Victim Witness Assistance Program - Contacts with Victims & Witnesses	407,816	385,000	385,000

- (1) These totals include felony cases screened 365 days a year by the Office's Felony Review Unit in Chicago and the Cook County suburbs and felony narcotic cases that are not subject to felony review screening before filing.
- (2) These totals reflect the amount of child support in arrears established by court order through the State's Attorney's efforts.
- (3) Service requests include criminal investigations, subpoena service, and other trial support functions.
- (4) The monthly average total of cases pending in the Civil Actions Bureau decreased by approximately 6,000 use tax collection cases in May 2006 when a new policy was adopted by the County's Revenue Department and the State's Attorney's Office. It was decided that it was more cost effective to assign the use and other excise tax cases to a private law firm that is paid a

percentage of the revenue it collects. The staffing in the State's Attorney's Revenue Recovery

Unit, the unit that handled these cases, was reduced by two attorneys (50% of the unit) when

this new policy went into effect.

ACCOUNT NUM	MBER AND TITLE	2007 EXPENDITURES	07 ADJUSTED APPROPRIATION	APPROVED & ADOPTED	DIFFERENCE
PERSONAL SE	RVICES				
110 / 501010	Salaries and Wages of Regular Employees	83,917,724.94	83,917,725	86,543,800	2,626,075
120 / 501210	Overtime Compensation	305,755.30	399,821	450,000	50,179
169 / 501490	Reclassification of Position Adjustments			1,184,600	1,184,600
185 / 501810	Professional and Technical Membership Fees	1,115.00	2,450	2,500	50
186 / 501860	Training Programs for Staff Personnel	67,128.73	68,600	90,000	21,400
189 / 501950	Allowances Per Collective Bargaining Agreement	15,000.00	16,660	15,000	(1,660)
190 / 501970	Transportation and Other Travel Expenses for Employees	345,173.71	299,300	285,000	(14,300)
PERSONAL SE	RVICES TOTAL	\$84,651,897.68	\$84,704,556	\$88,570,900	3,866,344
CONTRACTUA	L SERVICES				
217 / 520100	Transportation for Specific Activities and Purposes	296,912.99	465,500	475,000	9,500
225 / 520260	Postage	173,311.77	294,000	300,000	6,000
228 / 520280	Delivery Services	16,245.04	24,500	25,000	500
232 / 520350	Boarding and Lodging of Non-Employees	304,915.66	231,300	240,000	8,700
240 / 520490	Printing and Publishing	48,143.30	53,900	55,000	1,100
246 / 520650	Imaging of Records	145,343.09	128,200	120,000	(8,200)
260 / 520830	Professional and Managerial Services	701,490.28	717,727	659,200	(58,527)
263 / 520930	Legal Fees	62,948.16	88,200	110,000	21,800
264 / 520960	Expert Witnesses	120,195.77	220,500	225,000	4,500
268 / 521030	Court Reporting, Stenographic, Transcribing, or Interpreter Services	805,832.02	719,000	700,000	(19,000)
CONTRACTUA	L SERVICES TOTAL	\$2,675,338.08	\$2,942,827	\$2,909,200	(33,627)
SUPPLIES AND	MATERIALS				
350 / 530600	Office Supplies	326,222.36	343,000	350,000	7,000
353 / 530640	Books, Periodicals, Publications, Archives and Data Services	413,613.93	399,661	140,000	(259,661)
355 / 530700	Photographic and Reproduction Supplies	234,425.74	250,500	250,000	(500)
388 / 531650	Computer Operation Supplies	79,173.59	142,100	145,000	2,900
SUPPLIES AND	MATERIALS TOTAL	\$1,053,435.62	\$1,135,261	\$885,000	(250,261)
OPERATION A	ND MAINTENANCE				
440 / 540130	Maintenance and Repair of Office Equipment	100,807.57	116,620	64,000	(52,620)
441 / 540170	Maintenance and Repair of Data Processing Equipment and Software	35,269.00	51,204		(51,204)
441 / 540172	County Wide Contract for Maintenance of Data Processing Equipment			37,700	37,700
444 / 540250	Maintenance and Repair of Automotive Equipment	343,080.18	254,800	240,000	(14,800)
445 / 540290	Operation of Automotive Equipment	506,189.43	494,920	540,000	45,080
449 / 540310	Op., Maint. and Repair of Institutional Equipment	46,294.49	45,369	45,400	31
461 / 540370	Maintenance of Facilities	30,260.07	28,211	18,000	(10,211)
470 / 540390	Operating Costs for the Richard J. Daley Center	939,427.00	920,638	975,100	54,462
OPERATION A	ND MAINTENANCE TOTAL	\$2,001,327.74	\$1,911,762	\$1,920,200	8,438
RENTAL AND L	EASING				
630 / 550010	Rental of Office Equipment	347,173.00	348,513		(348,513)
630 / 550018	County Wide Canon Photocopier Lease			311,600	311,600
634 / 550060	Rental of Automotive Equipment	893.27	4,900	5,000	100
660 / 550130	Rental of Facilities	80,593.96	78,400	80,000	1,600
RENTAL AND L	EASING TOTAL	\$428,660.23	\$431,813	\$396,600	(35,213)
CONTINGENCY	,				
	Contingency Fund for the Use of the State's Attorney	48,270.61	58,800	60,000	1,200
	Reimbursement to Designated Fund	1,018,656.00	1,039,445	1,039,500	55
CONTINGENCY	·	\$1,066,926.61	\$1,098,245	\$1,099,500	1,255
			· ·		· · · · · · · · · · · · · · · · · · ·
OPERATING FU		\$91,877,585.96	\$92,224,464	\$95,781,400	3,556,936
-	acement Capital Equipment Request - 71700250*				
	Office Furnishings and Equipment	968,784.11	1,135,096		(1,135,096)
	Vehicle Purchase	4,820,400.82	5,271,079	2,100,000	(3,171,079)
570 / 560440	Telecommunications Equipment	229,088.00	337,468		(337,468)

ACCOUNT NUMBER AND TITLE	2007 EXPENDITURES	07 ADJUSTED APPROPRIATION	APPROVED & ADOPTED	DIFFERENCE
579 / 560450 Computer Equipment	4,508,492.32	5,007,716	886,241	(4,121,475)
NEW/REPLACEMENT CAPITAL EQUIPMENT REQUEST TOTAL	\$10,526,765.25	\$11,751,359	\$2,986,241	(8,765,118)

^{*} FY2007 Adjusted Appropriation and Expenditures for all capital equipment accounts represent the year-end balance and accummulated charges, respectively from current and previous fiscal years.

			2007 APPROPRIATION			
JOB C	CODE AND TITLE	GRADE	FTE POS.	SALARIES	FTE POS.	SALARIES
01 AD	DMINISTRATIVE DIVISION					
01	ADMINISTRATION - 2500890					
0016	State's Attorney	S	1.0	\$179,450	1.0	\$170,872
1176	Assistant State's Attorney	A34	1.0	\$148,552	1.0	\$164,025
1174	Assistant State's Attorney	A32	1.0	\$134,427	1.0	\$148,429
1173	Assistant State's Attorney	A31	2.0	\$254,726	2.0	\$281,258
1158	Assistant State's Attorney	A16	1.0	\$80,742	1.0	\$100,238
			6.0	\$797,897	6.0	\$864,822
02 CR	RIMINAL PROSECUTIONS BUREAU					
01	FELONY TRIAL DIVISION - 2500891					
1173	Assistant State's Attorney	A31	1.0	\$127,363	1.0	\$140,629
1171	Assistant State's Attorney	A29	2.0	\$232,124	2.0	\$256,302
1170	Assistant State's Attorney	A28	1.0	\$113,061	1.0	\$124,838
1169	Assistant State's Attorney	A27	3.0	\$334,254	3.0	\$369,072
1167	Assistant State's Attorney	A25	5.0	\$517,255	5.0	\$571,140
1165	Assistant State's Attorney	A23	2.0	\$195,974	2.0	\$216,388
1164	Assistant State's Attorney	A22			1.0	\$108,194
1163	Assistant State's Attorney	A21	6.0	\$572,136	5.0	\$540,970
1162	Assistant State's Attorney	A20	6.8	\$638,133	7.0	\$749,810
1161	Assistant State's Attorney	A19	7.0	\$635,474	7.0	\$743,045
1160	Assistant State's Attorney	A18	11.0	\$974,237	14.0	\$1,404,338
1159	Assistant State's Attorney	A17	13.0	\$1,123,383	18.0	\$1,787,807
1158	Assistant State's Attorney	A16	22.0	\$1,776,318	16.0	\$1,555,753
1157	Assistant State's Attorney	A15	16.0	\$1,229,745	14.0	\$1,255,461
1156	Assistant State's Attorney	A14	16.6	\$1,244,920	18.0	\$1,530,048
1155	Assistant State's Attorney	A13	33.6	\$2,328,213	34.0	\$2,808,235
1154	Assistant State's Attorney	A12	6.6	\$440,437	10.0	\$799,076
1153	Assistant State's Attorney	A11	1.0	\$65,116		
1152	Assistant State's Attorney	A10	28.6	\$1,799,721	28.0	\$2,096,239
1151	Assistant State's Attorney	A09	2.0	\$124,692		
1150	Assistant State's Attorney	A08	11.0	\$659,110	14.0	\$1,017,695
1149	Assistant State's Attorney	A07	22.0	\$1,255,125	26.0	\$1,689,836
1148	Assistant State's Attorney	A06	21.0	\$1,141,248	18.0	\$1,112,634
1147	Assistant State's Attorney	A05	2.0	\$103,518	2.0	\$113,804
1145	Assistant State's Attorney	A03	1.0	\$51,759	1.0	\$58,270
1144	Assistant State's Attorney	A02	3.0	\$155,277	2.0	\$122,490
0500	Assistant State's Attorney	AOC	6.0	\$292,783	3.0	\$167,685
			250.2	\$18,131,376	252.0	\$21,339,759
02	MUNICIPAL DIVISION - 2500892					
1167	Assistant State's Attorney	A25	5.0	\$517,255	5.0	\$571,140
1165	Assistant State's Attorney	A23	5.0	\$489,935	5.0	\$540,970
1163	Assistant State's Attorney	A21	1.0	\$95,356	1.0	\$108,194
1161	Assistant State's Attorney	A19	1.0	\$90,782	1.0	\$108,194
1160	Assistant State's Attorney	A18	1.0	\$88,567	1.0	\$100,238
1158	Assistant State's Attorney	A16		\$1		
1156	Assistant State's Attorney	A14	2.0	\$149,990	4.0	\$345,962
1155	Assistant State's Attorney	A13	3.0	\$207,876	2.0	\$167,224
1154	Assistant State's Attorney	A12	1.0	\$66,733		
1152	Assistant State's Attorney	A10	6.0	\$377,564	8.0	\$613,204
1151	Assistant State's Attorney	A09	2.0	\$119,838		
1150	Assistant State's Attorney	A08	11.0	\$659,109	15.0	\$1,048,706

			2007 APPROPRIATION				APPROVED & ADOPTED	
JOB C	CODE AND TITLE	GRADE	FTE POS.	SALARIES	FTE POS.	SALARIES		
1149	Assistant State's Attorney	A07	23.0	\$1,312,173	22.0	\$1,433,205		
1148	Assistant State's Attorney	A06	15.0	\$815,175	19.0	\$1,134,587		
1147	Assistant State's Attorney	A05	22.0	\$1,138,698	23.0	\$1,323,136		
1145	Assistant State's Attorney	A03	15.0	\$776,386	15.0	\$886,860		
1144	Assistant State's Attorney	A02	11.0	\$569,349	12.0	\$701,366		
0500	Assistant State's Attorney	A0C	11.0	\$536,768	2.0	\$109,415		
U3	APPELLATE DIVISION - 2500893		135.0	\$8,011,555	135.0	\$9,192,401		
1169	Assistant State's Attorney	A27	1.0	\$111,418	1.0	\$123,024		
1165	Assistant State's Attorney	A23	2.0	\$195,974	2.0	\$216,388		
1163	Assistant State's Attorney	A21	2.0	\$190,712	2.0	\$216,388		
1162	Assistant State's Attorney	A20	0.6	\$55,822	1.0	\$102,322		
1161	Assistant State's Attorney	A19	1.0	\$90,782	1.0	\$100,238		
1160	Assistant State's Attorney	A18	2.0	\$177,134	2.0	\$211,918		
1159	Assistant State's Attorney	A17	1.0	\$86,414	1.0	\$97,792		
1158	Assistant State's Attorney	A16	4.0	\$322,967	8.0	\$721,651		
1157	Assistant State's Attorney	A15	1.2	\$92,230	3.0	\$259,901		
1156	Assistant State's Attorney	A14	2.8	\$209,983	3.0	\$249,841		
1155	Assistant State's Attorney	A13	8.4	\$582,051	15.0	\$1,191,393		
1154	Assistant State's Attorney	A12	3.0	\$206,339	1.0	\$78,921		
1152	Assistant State's Attorney	A10	4.2	\$264,293	4.0	\$305,423		
1150	Assistant State's Attorney	A08	3.0	\$179,757	3.0	\$212,983		
1149	Assistant State's Attorney	A07	1.0	\$57,051	1.0	\$64,220		
1148	Assistant State's Attorney	A06	1.0	\$54,345	1.0	\$61,177		
1147	Assistant State's Attorney	A05	2.0	\$103,519	3.0	\$170,421		
1145	Assistant State's Attorney	A03	17.0	\$879,904	18.0	\$1,053,028		
1144	Assistant State's Attorney	A02	2.0	\$103,518	2.0	\$119,447		
0500	Assistant State's Attorney	A0C	9.0	\$441,151	7.0	\$382,126		
			68.2	\$4,405,364	79.0	\$5,938,602		
	VIL ACTIONS BUREAU CIVIL DIVISION - 2500894							
0556	Law Clerk I	14	1.0	\$43,218	1.0	\$45,781		
1173	Assistant State's Attorney	A31	1.0	\$127,363	1.0	\$140,629		
1171	Assistant State's Attorney	A29	1.0	\$116,062	1.0	\$128,151		
1169	Assistant State's Attorney	A27	2.0	\$222,836	2.0	\$246,048		
1166	Assistant State's Attorney	A24	1.0	\$100,250	3.0	\$327,080		
1165	Assistant State's Attorney	A23	12.0	\$1,175,844	10.0	\$1,081,940		
1164	Assistant State's Attorney	A22	1.0	\$96,099	1.0	\$108,194		
1163	Assistant State's Attorney	A21	1.0	\$95,356	1.0	\$108,194		
1162	Assistant State's Attorney	A20	1.0	\$93,037	1.0	\$108,194		
1161	Assistant State's Attorney	A19	2.0	\$181,564	2.0	\$214,501		
1160	Assistant State's Attorney	A18	1.0	\$88,567	4.0	\$403,032		
1159	Assistant State's Attorney	A17	2.0	\$172,828	3.0	\$293,444		
1158	Assistant State's Attorney	A16	5.0	\$403,706	1.0	\$100,238		
1157	Assistant State's Attorney	A15	11.0	\$845,449	11.0	\$1,001,777		
1156	Assistant State's Attorney	A14	6.0	\$449,970	6.0	\$521,579		
1155	Assistant State's Attorney	A13	7.0	\$485,044	7.0	\$583,098		
	Assistant State's Attorney	A12	8.6	\$573,903	11.0	\$895,805		
1154	•							
	Assistant State's Attorney	A11	1.0	\$65,116				
1154 1153 1152	Assistant State's Attorney Assistant State's Attorney	A10	4.0	\$65,116 \$251,709	3.0	\$231,774		

PASS DECIMAL PRINTED PASS NATIONAL PASS				2007 APPROPRIATION		APPROVED & ADOPTED	
140	JOB C	CODE AND TITLE	GRADE	FTE POS.	SALARIES	FTE POS.	SALARIES
1148 Assisted Sales Sales Sales nog Assisted Sales Sales Sales nog 3 (18.29) 3 (18.29) 3 (18.20) 3 (1150	Assistant State's Attorney	A08	4.0	\$239,676	5.0	\$361,985
144	1149	Assistant State's Attorney	A07	6.0	\$342,307	5.0	\$343,096
114. № Assert State's Autorey ADII 1987 \$ 1,000 <t< td=""><td>1148</td><td>Assistant State's Attorney</td><td>A06</td><td>2.0</td><td>\$108,691</td><td>2.0</td><td>\$122,354</td></t<>	1148	Assistant State's Attorney	A06	2.0	\$108,691	2.0	\$122,354
Section Sect	1147	Assistant State's Attorney	A05	3.0	\$155,277	3.0	\$175,204
No SPECIAL PROSECUTIONS BUREAU 01 SPECIAL PROSECUTIONS 200075 112 Assistant States Mateney A31 10 \$172,36 510 \$140,070 117 Assistant States Mateney A27 10 \$111,000 \$112,000 \$111,000 \$112,000 <th< td=""><td>1145</td><td>Assistant State's Attorney</td><td>A03</td><td>2.0</td><td>\$103,518</td><td>2.0</td><td>\$122,490</td></th<>	1145	Assistant State's Attorney	A03	2.0	\$103,518	2.0	\$122,490
1773	04 SP	PECIAL PROSECUTIONS RUREAU		86.6	\$6,597,309	87.0	\$7,737,896
1171 Assistant Staters Attorney A29 1.0 5110.00 5110.00 5110.00 5110.00 5110.00 5110.00 5110.00 5110.00 5113.00 5113.00 5123.004 100 5110.00 5123.004 5123.004 100 5123.004 <td></td> <td></td> <td></td> <td></td> <td></td> <td></td> <td></td>							
1171 Assistant Staters Attorney A29 1.0 5110.00 5110.00 5110.00 5110.00 5110.00 5110.00 5110.00 5110.00 5113.00 5113.00 5123.004 100 5110.00 5123.004 5123.004 100 5123.004 <td>1173</td> <td>Assistant State's Attorney</td> <td>A31</td> <td>1.0</td> <td>\$127,363</td> <td>1.0</td> <td>\$140,629</td>	1173	Assistant State's Attorney	A31	1.0	\$127,363	1.0	\$140,629
171		-					
164		-		1.0	\$116,062		
116.6 Assistant State's Attorney A23 5.0 \$889.05 4.0 \$32,776 116.1 Assistant State's Attorney A21 3.0 \$286.06 3.0 \$322,695 116.0 Assistant State's Attorney A18 4.0 \$354,270 0.0 \$414,977 116.0 Assistant State's Attorney A16 4.0 \$352,070 0.0 \$693,338 115.7 Assistant State's Attorney A16 4.0 \$327,096 0.0 \$873,338 115.6 Assistant State's Attorney A16 4.0 \$367,003 0.0 \$370,003 115.6 Assistant State's Attorney A13 7.0 \$50,633 1.0 \$373,226 115.6 Assistant State's Attorney A13 7.0 \$60,633 1.0 \$373,226 115.7 Assistant State's Attorney A13 7.0 \$60,633 1.0 \$373,226 115.8 Assistant State's Attorney A1 3.0 \$188,781 3.0 \$287,422 126.0 <	1169	-	A27	1.0	\$111,418	1.0	\$123,024
116.18 Assistant State's Attorney A21 3.0 \$286,088 3.0 \$322,269 116.1 Assistant State's Attorney A18 4.0 \$354,270 4.0 441,477 115.9 Assistant State's Attorney A17 5.0 \$432,070 7.0 \$693,538 115.8 Assistant State's Attorney A16 5.0 \$387,400 1.0 \$97,792 115.7 Assistant State's Attorney A16 5.0 \$387,400 5.0 \$490,000 115.6 Assistant State's Attorney A18 3.0 \$224,985 3.0 \$200,003 115.5 Assistant State's Attorney A13 3.0 \$224,985 3.0 \$200,003 115.6 Assistant State's Attorney A13 3.0 \$284,948 7.0 \$590,168 115.7 Assistant State's Attorney A10 3.0 \$287,949 1.0 \$507,447 116.7 Assistant State's Attorney A20 3.0 \$287,642 \$20 \$102,425 \$20 \$102,425 <td>1167</td> <td>Assistant State's Attorney</td> <td>A25</td> <td>1.0</td> <td>\$103,451</td> <td>2.0</td> <td>\$222,422</td>	1167	Assistant State's Attorney	A25	1.0	\$103,451	2.0	\$222,422
1161 Assistant State's Altorney A19 3.0 \$272,346 4.0 \$441,477 1160 Assistant State's Altorney A18 4.0 3334,270 4.0 404,937 1159 Assistant State's Altorney A16 4.0 3330,700 1.0 8073,732 1157 Assistant State's Altorney A16 3.0 3224,908 5.0 \$444,688 1155 Assistant State's Altorney A16 3.0 3224,908 5.0 \$444,688 1155 Assistant State's Altorney A13 7.0 \$485,044 7.0 \$590,181 1156 Assistant State's Altorney A12 1.0 356,333 1.0 \$733,626 1157 Assistant State's Altorney A17 4.0 303,377 486,208 1158 Assistant State's Altorney A17 3.0 \$575,051 1.0 \$733,626 1159 Assistant State's Altorney A2 A2 \$20 \$255,602 150 Populy Chief Investigative Bureau (State's Altorney) <td>1165</td> <td>Assistant State's Attorney</td> <td>A23</td> <td>5.0</td> <td>\$489,935</td> <td>4.0</td> <td>\$432,776</td>	1165	Assistant State's Attorney	A23	5.0	\$489,935	4.0	\$432,776
1160 Assistant State's Altomey A18 4.0 \$354,270 4.0 \$401,079 1159 Assistant State's Altomey A17 5.0 \$432,070 7.0 \$693,38 1155 Assistant State's Altomey A16 4.0 \$330,700 5.0 \$444,688 1156 Assistant State's Altomey A14 3.0 \$224,965 3.0 \$500,000 1157 Assistant State's Altomey A14 3.0 \$248,965 3.0 \$500,000 1158 Assistant State's Altomey A12 A1 \$66,733 10 \$733,026 1159 Assistant State's Altomey A10 3.0 \$188,781 3.0 \$228,142 1169 Assistant State's Altomey A10 \$30,377 48.0 \$44,688 1159 Assistant State's Altomey A1 \$10 \$37,075 40 \$228,142 1169 Assistant State's Altomey 24 \$10 \$129,252 40 \$129,252 1179 Pellyr Chef Imessigator Universigative Bu	1163	Assistant State's Attorney	A21	3.0	\$286,068	3.0	\$322,695
1159 Assistant Stafe's Altomey A17 5.0 \$432,070 7.0 \$673,538 1158 Assistant Stafe's Altomey A16 4.0 333,070 5.0 \$977,72 1155 Assistant Stafe's Altomey A16 3.0 3224,985 3.0 \$200,003 1156 Assistant Stafe's Altomey A13 7.0 \$485,044 7.0 \$590,181 1152 Assistant Stafe's Altomey A13 7.0 \$485,044 7.0 \$590,181 1152 Assistant Stafe's Altomey A10 3.0 \$188,781 3.0 \$228,142 1149 Assistant Stafe's Altomey A10 \$40,00 \$57,051 4.0 \$67,447 1149 Assistant Stafe's Altomey A10 \$123,045 40 \$40,008 1152 Assistant Stafe's Altomey A24 1.0 \$123,045 1.0 \$123,256 152 Aberlinessigafere Bursau (Stafe's Altomey) A24 1.0 \$123,045 2.0 \$232,500 152 Peptuly Chier Invest	1161	Assistant State's Attorney	A19	3.0	\$272,346	4.0	\$414,977
1158 Assistant State's Altomey A16 40 \$33,07,00 10 \$97,792 1157 Assistant State's Altomey A15 50 \$337,00 50 \$444,688 1158 Assistant State's Altomey A14 30 \$224,985 30 \$200,003 1159 Assistant State's Altomey A13 70 \$465,004 70 \$90,018 1152 Assistant State's Altomey A10 30 \$188,781 30 \$228,142 1152 Assistant State's Altomey A10 30 \$188,781 \$0 \$23,662 1152 Assistant State's Altomey B1 \$4,033,775 486 \$4,042,082 155 Assistant State's Altomey B1 \$4,033,775 486 \$4,042,082 156 Assistant State's Altomey 24 \$10 \$13,305 10 \$222,000 157 Persiliant's Kalterian Marciant's Altomey 24 \$2 \$224,256 22 \$235,602 28 Persiliant's Altomey	1160	Assistant State's Attorney	A18	4.0	\$354,270	4.0	\$401,992
1151 Assistant State's Altoney A15 S.0 \$38,408 \$0.0 \$344,688 1156 Assistant State's Altoney A14 3.0 \$224,995 3.0 \$220,003 1154 Assistant State's Altoney A12 1.0 \$485,04 7.0 \$970,80 1152 Assistant State's Altoney A12 1.0 \$66,733 1.0 \$734,60 1152 Assistant State's Altoney A10 3.0 \$188,78 3.0 \$228,142 1154 Assistant State's Altoney A10 3.0 \$18,00 \$16,440 1159 Assistant State's Altoney A10 \$10,00 \$10	1159	Assistant State's Attorney	A17	5.0	\$432,070	7.0	\$693,538
1156 Assistant State's Attorney	1158	Assistant State's Attorney	A16	4.0	\$330,790	1.0	\$97,792
1155 Assistant State's Attorney A13 7.0 \$485.04 7.0 \$597.081 1154 Assistant State's Attorney A16 A17 A10 \$66.733 1.0 \$73.626 1152 Assistant State's Attorney A17 A10 \$57.051 1.0 \$67.447 126 Assistant State's Attorney A17 A10 \$57.051 1.0 \$67.447 126 Assistant State's Attorney A18 A19.3775 A18 \$4642.083 127 WESTIGATIONS BUREAU A17 A18 A19.3775 A18 A19.2770 128 A19 A19 A19 A19 A19 A19 A19 A19 129 A19 A19 A19 A19 A19 A19 129 A19 A19 A19 A19 120 A19 A19 A19 A19 1	1157	Assistant State's Attorney	A15	5.0	\$387,408	5.0	\$444,688
1154 Asistant State's Attorney	1156	Assistant State's Attorney	A14	3.0	\$224,985	3.0	\$260,003
1152 Assistant State's Attorney A10 A30 \$188.781 A30 \$228.142 A31	1155	Assistant State's Attorney	A13	7.0	\$485,044	7.0	\$590,181
114	1154	Assistant State's Attorney	A12	1.0	\$66,733	1.0	\$73,626
New Horse Stations Bureau 180	1152	Assistant State's Attorney	A10	3.0	\$188,781	3.0	\$228,142
INTESTIGATIONS BUREAU 06.60 Investigative Bureau (State's Attorney) 24 10 \$123,045 10 \$129,270 06.70 Depuly Chief Investigator 24 20 \$224,258 20 \$235,602 0284 Investigator V (State's Attorney) 23 8.0 \$687,609 8.0 \$235,602 0284 Investigator V (State's Attorney) 22 10 \$88,323 1.0 \$88,002 0640 Investigator I (State's Attorney) 5A2 96.0 \$64,03,660 95.0 \$67,077 2502 Investigator I (State's Attorney) 22 15.0 \$1,190,884 15.0 \$1,285,761 069 Investigator I (State's Attorney) 21 40 \$207,245 50 \$279,657 069 Investigator I (State's Attorney) 22 15.0 \$1,190,884 15.0 \$279,657 05 PUBLIC INTEREST BUREAU 2 16.0 \$207,245 \$1 \$9,451,288 1173 Assistant State's Attorney A31 1.0 \$127,253 1.0 \$140,629 1164 Assistant State's Attorney	1149	Assistant State's Attorney	A07	1.0	\$57,051	1.0	\$67,447
Page	OE INI	WESTICATIONS BUILDEAU		48.0	\$4,033,775	48.0	\$4,642,083
0647 Deputy Chief Investigator 24 2.0 \$224,258 2.0 \$235,602 0284 Investigator V (State's Attorney) 23 8.0 \$687,609 8.0 \$731,123 0642 Investigator IV (State's Attorney) 22 1.0 \$83,323 1.0 \$88,092 0696 Investigator IV (Accountant/State's Attorney) 22 15.0 \$1,190,884 15.0 \$1,285,761 0697 Investigator I (State's Attorney) 22 15.0 \$1,190,884 15.0 \$12,285,761 0698 Investigator I (State's Attorney) 22 15.0 \$1,190,884 15.0 \$12,285,761 0699 Investigator I (State's Attorney) 22 15.0 \$8,90,024 120 \$94,585 0699 Investigator I (State's Attorney) A31 1 \$127,265 \$1 \$279,657 0799 PUBLIC INTEREST BUREAU A31 1 \$127,363 1 \$140,629 \$1 \$1 \$140,629 \$1 \$140,629 \$150,602 \$150,802 \$1							
0284 Investigator V (State's Attorney) 23 8.0 \$687,609 8.0 \$731,123 0642 Investigator V 22 1.0 \$83,323 1.0 \$88,092 0696 Investigator II (State's Attorney) \$A2 96.0 \$6,403,660 95.0 \$6,701,777 2502 Investigator IV (Accountant/State's Attorney) 22 15.0 \$1,190,884 15.0 \$279,657 069 Investigator I (State's Attorney) 22 15.0 \$1,190,884 15.0 \$279,657 069 Investigator I (State's Attorney) 22 15.0 \$1,190,884 15.0 \$279,657 069 Investigator I (State's Attorney) 23 4.0 \$207,245 5.0 \$279,657 06 PUBLIC INTEREST BUREAU 172 Resistant State's Attorney 31 1.0 \$127,363 1.0 \$140,629 1163 Assistant State's Attorney A31 1.0 \$127,363 1.0 \$140,629 1164 Assistant State's Attorney A22 1.0 \$96,099 1.0 \$100,724 1163 Assistant State's Attorney A21 1.0	0626	Chief-Investigative Bureau (State's Attorney)	24	1.0	\$123,045	1.0	\$129,270
0642 Investigator V 22 1.0 \$83,323 1.0 \$88,092 0696 Investigator II (State's Attorney) \$A2 96.0 \$6,403,660 95.0 \$6,701,777 2502 Investigator IV (Accountant/State's Attorney) 22 15.0 \$1,190,884 15.0 \$279,657 069 Investigator I (State's Attorney) \$A1 4.0 \$207,245 5.0 \$279,657 06 PUBLIC INTEREST BUREAU 127.0 \$8,920,024 127.0 \$9,451,282 1173 Assistant State's Attorney A31 1.0 \$127,363 1.0 \$140,629 1165 Assistant State's Attorney A31 1.0 \$195,794 2.0 \$216,388 1164 Assistant State's Attorney A23 2.0 \$195,794 2.0 \$216,388 1164 Assistant State's Attorney A22 1.0 \$96,099 1.0 \$108,724 1165 Assistant State's Attorney A21 1.0 \$95,356 1.0 \$102,728 1164 Assistant State's Attorney A18 1.0 \$86,414 1.0 \$97,792 1155 A	0647	Deputy Chief Investigator	24	2.0	\$224,258	2.0	\$235,602
666 Investigator II (State's Attorney) SA2 96.0 \$6,403,660 95.0 \$6,701,777 2502 Investigator IV (Accountant/State's Attorney) 22 15.0 \$1,190,884 15.0 \$1,285,761 069 Investigator I (State's Attorney) SA1 4.0 \$207,245 5.0 \$279,657 10 PUBLIC INTEREST BUREAU 1773 Assistant State's Attorney A31 1.0 \$127,363 1.0 \$140,629 1165 Assistant State's Attorney A31 1.0 \$127,363 1.0 \$140,629 1164 Assistant State's Attorney A23 2.0 \$195,974 2.0 \$216,388 1164 Assistant State's Attorney A22 1.0 \$96,099 1.0 \$100,728 1163 Assistant State's Attorney A21 1.0 \$95,356 1.0 \$102,728 1164 Assistant State's Attorney A20 2.0 \$186,074 2.0 \$210,031 1165 Assistant State's Attorney A16 1.0 \$88,567 1.0 \$97,792 1164 Assistant State's Attorney A16 <t< td=""><td>0284</td><td>Investigator V (State's Attorney)</td><td>23</td><td>8.0</td><td>\$687,609</td><td>8.0</td><td>\$731,123</td></t<>	0284	Investigator V (State's Attorney)	23	8.0	\$687,609	8.0	\$731,123
22 15.0 \$1,190,884 15.0 \$1,285,761 26 Investigator I (State's Attorney) 22 15.0 \$1,190,884 15.0 \$279,657 27 \$8,920,024 127.0 \$9,451,282 28 \$1,000,024 127.0 \$9,451,282 29 \$1,000,024 127.0 \$9,451,282 20 \$1,285,761 20 \$1,285,761 20 \$2,200,657 21 \$2,000,024 127.0 \$9,451,282 20 \$1,285,761 21 \$2,000,024 127.0 \$9,451,282 20 \$1,285,761 21 \$	0642	Investigator V	22	1.0	\$83,323	1.0	\$88,092
0695 Investigator I (State's Attorney) SA1 4.0 \$207,245 5.0 \$279,657 06 PUBLIC INTEREST BUREAU 127.0 \$8,920,024 127.0 \$9,451,282 01 PUBLIC INTEREST - 2500897 1173 Assistant State's Attorney A31 1.0 \$127,363 1.0 \$140,629 1165 Assistant State's Attorney A23 2.0 \$195,974 2.0 \$216,388 1164 Assistant State's Attorney A22 1.0 \$96,099 1.0 \$102,728 1163 Assistant State's Attorney A21 1.0 \$95,356 1.0 \$102,728 1164 Assistant State's Attorney A20 2.0 \$186,074 2.0 \$210,031 1165 Assistant State's Attorney A18 1.0 \$88,567 1.0 \$97,792 1158 Assistant State's Attorney A16 1.0 \$80,414 1.0 \$97,792 1158 Assistant State's Attorney A14 1.0 \$74,995 1.0 \$97,792	0696	Investigator II (State's Attorney)	SA2	96.0	\$6,403,660	95.0	\$6,701,777
127.0 \$8,920,024 127.0 \$9,451,282 106 PUBLIC INTEREST BUREAU 1173 Assistant State's Attorney 1173 Assistant State's Attorney A31 1.0 \$127,363 1.0 \$140,629 1165 Assistant State's Attorney A23 2.0 \$195,974 2.0 \$216,388 1164 Assistant State's Attorney A22 1.0 \$96,099 1.0 \$108,194 1163 Assistant State's Attorney A21 1.0 \$95,356 1.0 \$102,728 1164 Assistant State's Attorney A20 2.0 \$186,074 2.0 \$210,031 1160 Assistant State's Attorney A18 1.0 \$88,567 1.0 \$103,724 1159 Assistant State's Attorney A16 1.0 \$80,742 1.0 \$97,792 1158 Assistant State's Attorney A16 1.0 \$80,742 1.0 \$97,792 1158 Assistant State's Attorney A14 1.0 \$74,995 1.0 \$87,837 1155 Assistant State's Attorney A13 3.0 \$207,877 3.0 \$238,128 1154 Assistant State's Attorney A12 4.0 \$266,932 5.0 \$398,988	2502	Investigator IV (Accountant/State's Attorney)	22	15.0	\$1,190,884	15.0	\$1,285,761
06 PUBLIC INTEREST BUREAU 01 PUBLIC INTEREST - 2500897 1173 Assistant State's Attorney A31 1.0 \$127,363 1.0 \$140,629 1165 Assistant State's Attorney A23 2.0 \$195,974 2.0 \$216,388 1164 Assistant State's Attorney A22 1.0 \$96,099 1.0 \$108,194 1163 Assistant State's Attorney A21 1.0 \$95,356 1.0 \$102,728 1164 Assistant State's Attorney A20 2.0 \$186,074 2.0 \$210,031 1165 Assistant State's Attorney A18 1.0 \$88,567 1.0 \$97,792 1156 Assistant State's Attorney A16 1.0 \$80,742 1.0 \$97,792 1156 Assistant State's Attorney A14 1.0 \$74,995 1.0 \$87,837 1155 Assistant State's Attorney A13 3.0 \$207,877 3.0 \$238,128 1156 Assistant State's Attorney A12 4.0 \$266,932 5.0 \$398,988	0695	Investigator I (State's Attorney)	SA1	4.0	\$207,245	5.0	\$279,657
PUBLIC INTEREST - 2500897 1173 Assistant State's Altorney A31 1.0 \$127,363 1.0 \$140,629 1165 Assistant State's Altorney A23 2.0 \$195,974 2.0 \$216,388 1164 Assistant State's Altorney A22 1.0 \$96,099 1.0 \$108,194 1163 Assistant State's Altorney A21 1.0 \$95,356 1.0 \$102,728 1162 Assistant State's Altorney A20 2.0 \$186,074 2.0 \$210,031 1163 Assistant State's Altorney A18 1.0 \$88,567 1.0 \$103,724 1159 Assistant State's Altorney A17 1.0 \$86,414 1.0 \$97,792 1158 Assistant State's Altorney A16 1.0 \$80,742 1.0 \$97,792 1155 Assistant State's Altorney A14 1.0 \$74,995 1.0 \$87,837 1155 Assistant State's Altorney A13 3.0 \$207,877 3.0 \$238,128 1154 Assistant State's Altorney A12 4.0	06 PI	IRLIC INTEREST RURFALI		127.0	\$8,920,024	127.0	\$9,451,282
1173 Assistant State's Attorney A31 1.0 \$127,363 1.0 \$140,629 1165 Assistant State's Attorney A23 2.0 \$195,974 2.0 \$216,388 1164 Assistant State's Attorney A22 1.0 \$96,099 1.0 \$108,194 1163 Assistant State's Attorney A21 1.0 \$95,356 1.0 \$102,728 1162 Assistant State's Attorney A20 2.0 \$186,074 2.0 \$210,031 1163 Assistant State's Attorney A18 1.0 \$88,567 1.0 \$103,724 1159 Assistant State's Attorney A17 1.0 \$86,414 1.0 \$97,792 1158 Assistant State's Attorney A16 1.0 \$80,742 1.0 \$97,792 1156 Assistant State's Attorney A14 1.0 \$74,995 1.0 \$87,837 1155 Assistant State's Attorney A13 3.0 \$207,877 3.0 \$238,128 1154 Assistant State's Attorney A12 4.0 \$266,932 5.0 \$398,988 <td></td> <td></td> <td></td> <td></td> <td></td> <td></td> <td></td>							
1165 Assistant State's Attorney A23 2.0 \$195,974 2.0 \$216,388 1164 Assistant State's Attorney A22 1.0 \$96,099 1.0 \$108,194 1163 Assistant State's Attorney A21 1.0 \$95,356 1.0 \$102,728 1162 Assistant State's Attorney A20 2.0 \$186,074 2.0 \$210,031 1160 Assistant State's Attorney A18 1.0 \$88,567 1.0 \$103,724 1159 Assistant State's Attorney A17 1.0 \$86,414 1.0 \$97,792 1158 Assistant State's Attorney A16 1.0 \$80,742 1.0 \$97,792 1156 Assistant State's Attorney A14 1.0 \$74,995 1.0 \$87,837 1155 Assistant State's Attorney A13 3.0 \$207,877 3.0 \$238,128 1154 Assistant State's Attorney A12 4.0 \$266,932 5.0 \$398,988			A31	1.0	\$127.363	1.0	\$140.629
1164 Assistant State's Attorney A22 1.0 \$96,099 1.0 \$108,194 1163 Assistant State's Attorney A21 1.0 \$95,356 1.0 \$102,728 1162 Assistant State's Attorney A20 2.0 \$186,074 2.0 \$210,031 1160 Assistant State's Attorney A18 1.0 \$88,567 1.0 \$103,724 1159 Assistant State's Attorney A17 1.0 \$86,414 1.0 \$97,792 1158 Assistant State's Attorney A16 1.0 \$80,742 1.0 \$97,792 1156 Assistant State's Attorney A14 1.0 \$74,995 1.0 \$87,837 1155 Assistant State's Attorney A13 3.0 \$207,877 3.0 \$238,128 1154 Assistant State's Attorney A12 4.0 \$266,932 5.0 \$398,988		•					
1163 Assistant State's Attorney A21 1.0 \$95,356 1.0 \$102,728 1162 Assistant State's Attorney A20 2.0 \$186,074 2.0 \$210,031 1160 Assistant State's Attorney A18 1.0 \$88,567 1.0 \$103,724 1159 Assistant State's Attorney A17 1.0 \$86,414 1.0 \$97,792 1158 Assistant State's Attorney A16 1.0 \$80,742 1.0 \$97,792 1150 Assistant State's Attorney A14 1.0 \$74,995 1.0 \$87,837 1155 Assistant State's Attorney A13 3.0 \$207,877 3.0 \$238,128 1154 Assistant State's Attorney A12 4.0 \$266,932 5.0 \$398,988		•					
1162 Assistant State's Attorney A20 2.0 \$186,074 2.0 \$210,031 1160 Assistant State's Attorney A18 1.0 \$88,567 1.0 \$103,724 1159 Assistant State's Attorney A17 1.0 \$86,414 1.0 \$97,792 1158 Assistant State's Attorney A16 1.0 \$80,742 1.0 \$97,792 1156 Assistant State's Attorney A14 1.0 \$74,995 1.0 \$87,837 1155 Assistant State's Attorney A13 3.0 \$207,877 3.0 \$238,128 1154 Assistant State's Attorney A12 4.0 \$266,932 5.0 \$398,988							
1160 Assistant State's Attorney A18 1.0 \$88,567 1.0 \$103,724 1159 Assistant State's Attorney A17 1.0 \$86,414 1.0 \$97,792 1158 Assistant State's Attorney A16 1.0 \$80,742 1.0 \$97,792 1156 Assistant State's Attorney A14 1.0 \$74,995 1.0 \$87,837 1155 Assistant State's Attorney A13 3.0 \$207,877 3.0 \$238,128 1154 Assistant State's Attorney A12 4.0 \$266,932 5.0 \$398,998							
1159 Assistant State's Attorney A17 1.0 \$86,414 1.0 \$97,792 1158 Assistant State's Attorney A16 1.0 \$80,742 1.0 \$97,792 1156 Assistant State's Attorney A14 1.0 \$74,995 1.0 \$87,837 1155 Assistant State's Attorney A13 3.0 \$207,877 3.0 \$238,128 1154 Assistant State's Attorney A12 4.0 \$266,932 5.0 \$398,998							
1158 Assistant State's Attorney A16 1.0 \$80,742 1.0 \$97,792 1156 Assistant State's Attorney A14 1.0 \$74,995 1.0 \$87,837 1155 Assistant State's Attorney A13 3.0 \$207,877 3.0 \$238,128 1154 Assistant State's Attorney A12 4.0 \$266,932 5.0 \$398,998							
1156 Assistant State's Attorney A14 1.0 \$74,995 1.0 \$87,837 1155 Assistant State's Attorney A13 3.0 \$207,877 3.0 \$238,128 1154 Assistant State's Attorney A12 4.0 \$266,932 5.0 \$398,998		•					
1155 Assistant State's Attorney A13 3.0 \$207,877 3.0 \$238,128 1154 Assistant State's Attorney A12 4.0 \$266,932 5.0 \$398,998							
1154 Assistant State's Attorney A12 4.0 \$266,932 5.0 \$398,998		-					
		•					
		•					

			2007 APPROPRIATION		APPROVED & ADOPTED	
JOB C	CODE AND TITLE	GRADE	FTE POS.	SALARIES	FTE POS.	SALARIES
1152	Assistant State's Attorney	A10	2.0	\$125,854	2.0	\$150,884
1149	Assistant State's Attorney	A07	2.0	\$114,103	2.0	\$115,058
1148	Assistant State's Attorney	A06	2.0	\$108,690	3.0	\$183,939
1147	Assistant State's Attorney	A05	2.0	\$103,518	1.0	\$58,270
1145	Assistant State's Attorney	A03	1.0	\$51,759	1.0	\$58,270
0500	Assistant State's Attorney	AOC	1.0	\$48,797	1.0	\$55,534
07 DI	IDEALL OF ADMINISTRATIVE SERVICES		29.0	\$2,124,230	29.0	\$2,424,196
	JREAU OF ADMINISTRATIVE SERVICES					
	GENERAL ADMINISTRATIVE - 2500898	24	EΛ	¢42E 404	ΕΛ	¢421 240
0028 0516	Program Manager Executive Officer	24 24	5.0 1.0	\$425,484 \$86,332	5.0 1.0	\$431,240 \$90,701
0510	Chief Court Reporter	24	1.0	\$67,994	1.0	\$71,434
0611	•	24	1.0	\$07,994 \$112,129	1.0	\$109,263
0612	Deputy Chief of Administrative Services Chief of Administrative Services	24	1.0	\$112,129	1.0	\$109,203
0615	Director of Computer Systems (State's Attorney)	24	1.0	\$95,755	1.0	\$129,270
4697	Coordinator of Video Transfer Specialist	23	1.0	\$82,119	1.0	\$100,000
0113	Director of Financial Control IV	23	1.0	\$95,866	1.0	\$100,716
0625	Assistant To Chief of Administrative Services II	24	2.0	\$171,661	2.0	\$100,710
0112	Director of Financial Control III	23	1.0	\$88,351	1.0	\$92,820
0254	Business Manager IV	23	1.0	\$00,331	1.0	\$72,020
0295	Administrative Analyst V	23	1.0	\$88,351	1.0	\$92,820
0056	Project Director	22	3.0	\$227,835	3.0	\$244,560
0205	Budget Analyst V	22	1.0	\$86,675	1.0	\$91,061
0588	Court Reporter V	22	4.0	\$338,306	5.0	\$442,961
0609	Administrative Assistant To The State's Attorney	22	1.0	\$82,324	1.0	\$87,692
0613	Assistant To Chief of Administrative Services	22	1.0	\$86,674	1.0	\$91,061
0742	Personnel Manager V	22	1.0	\$83,323	1.0	\$87,539
0293	Administrative Analyst III	21	2.8	\$187,392	3.0	\$201,000
0051	Administrative Assistant V	20	13.0	\$894,040	13.0	\$947,680
1112	Systems Analyst III	20	2.0	\$135,251	2.0	\$145,450
4698	Video Transcriptionist	20	2.0	\$120,441	2.0	\$131,337
4699	Courtroom Video Presentation Specialist	20	2.0	\$120,645	2.0	\$131,807
0145	Accountant V	19	1.0	\$57,406	1.0	\$62,213
0050	Administrative Assistant IV	18	33.4	\$1,875,957	34.0	\$2,027,216
0979	Duplicating Section Supervisor III	18	1.0	\$50,328	1.0	\$55,411
1111	Systems Analyst II	18	3.0	\$163,872	3.0	\$175,373
0048	Administrative Assistant III	16	21.0	\$1,017,311	21.0	\$1,079,812
0553	Court Clerk III	16	1.0	\$40,886	1.0	\$42,961
0047	Administrative Assistant II	14	57.0	\$2,396,783	56.0	\$2,501,108
0174	Bookkeeper IV	14	1.0	\$43,576	1.0	\$45,781
0556	Law Clerk I	14	22.0	\$918,313	21.0	\$935,953
1122	Data Entry Manager	14	1.0	\$33,674	1.0	\$42,826
2264	Draftsman III	14	1.0	\$44,009	1.0	\$46,237
0552	Court Clerk II	14	2.0	\$85,044	2.0	\$91,568
0142	Accountant II	13	1.0	\$40,021	1.0	\$42,900
0842	Librarian II	13	1.0	\$39,313	1.0	\$41,808
0936	Stenographer V	13	21.0	\$816,027	20.0	\$821,734
0046	Administrative Assistant I	12	13.7	\$497,114	14.0	\$537,818
0690	Victim Witness Coordinator Aide	11		\$1		
0907	Clerk V	11	91.0	\$3,068,439	92.0	\$3,268,279
0935	Stenographer IV	11	35.0	\$1,161,583	34.0	\$1,200,283
	• •	•				

			2007 APPROPRIATION				
JOB C	CODE AND TITLE	GRADE	FTE POS.		FTE POS.	SALARIES	
0906	Clerk IV	09	4.2	\$111,289	4.0	\$119,020	
0934	Stenographer III	09	5.0	\$134,187	7.0	\$205,740	
1232	Storekeeper II	09	1.0	\$23,796			
1676	Reproduction Technician I	09	3.0	\$77,225	2.0	\$57,771	
			369.1	\$16,496,148	368.0	\$17,492,329	
02	VICTIM/WITNESS SERVICES - 2500899						
0056	Project Director	22	1.0	\$82,119	1.0	\$87,559	
0691	Victim Witness Coordinator IV	19	2.0	\$127,775	2.0	\$135,686	
0050	Administrative Assistant IV	18	1.0	\$60,048	1.0	\$63,087	
0692	Victim Witness Coordinator III	16	6.0	\$295,735	6.0	\$311,751	
0667	Victim Witness Coordinator II	15	17.0	\$764,506	18.0	\$851,273	
0666	Victim Witness Coordinator I	14	6.0	\$240,100	7.0	\$300,004	
0936	Stenographer V	13	1.0	\$31,367	1.0	\$39,685	
0690	Victim Witness Coordinator Aide	11	6.0	\$190,670	5.0	\$168,566	
0906	Clerk IV	09		\$1			
			40.0	\$1,792,321	41.0	\$1,957,611	
	ARCOTICS PROSECUTIONS BUREAU						
	NARCOTICS - 2500900	A04	1.0	\$107.040	1.0	\$1.40.700	
1173	Assistant State's Attorney	A31	1.0	\$127,363	1.0	\$140,629	
1171	Assistant State's Attorney	A29	1.0	\$116,062	1.0	\$128,151	
1167	Assistant State's Attorney	A25	1.0	\$103,451	1.0	\$114,228	
1165	Assistant State's Attorney	A23	2.0	\$195,974	2.0	\$216,388	
1164	Assistant State's Attorney	A22	1.0	\$96,099	1.0	\$108,194	
1162	Assistant State's Attorney	A20	1.0	\$93,037	1.0	\$108,194	
1160	Assistant State's Attorney	A18	1.0	\$88,567	1.0	\$108,194	
1159	Assistant State's Attorney	A17	1.0	\$86,414	1.0	\$100,238	
1158	Assistant State's Attorney	A16	3.0	\$245,496	3.0	\$286,242	
1157	Assistant State's Attorney	A15	1.0	\$76,859	1.0	\$88,554	
1156	Assistant State's Attorney	A14	4.0	\$299,981	4.0	\$355,455	
1155	Assistant State's Attorney	A13	5.0	\$346,460	5.0	\$411,175	
1154	Assistant State's Attorney	A12		\$1	1.0	\$73,626	
1152	Assistant State's Attorney	A10	1.0	\$62,927			
1150	Assistant State's Attorney	A08	1.0	\$59,919	1.0	\$73,626	
1149	Assistant State's Attorney	A07	8.0	\$456,410	9.0	\$597,866	
1148	Assistant State's Attorney	A06	5.0	\$271,726	5.0	\$309,336	
1147	Assistant State's Attorney	A05	3.0	\$155,601	3.0	\$175,204	
1145	Assistant State's Attorney	A03	3.0	\$155,277	2.0	\$116,540	
1144	Assistant State's Attorney	A02	2.0	\$103,518	2.0	\$113,804	
0500	Assistant State's Attorney	AOC	3.0	\$146,391	3.0	\$166,602	
00 111	NACHILE HICTOR DIDEATI		48.0	\$3,287,533	48.0	\$3,792,246	
	IVENILE JUSTICE BUREAU JUVENILE - 2500901						
0614	Special Assistant State's Attorney	A35	1.0	\$134,427	1.0	\$148,429	
1171	Assistant State's Attorney	A29			1.0	\$128,151	
1170	Assistant State's Attorney	A28	1.0	\$113,061	1.0	\$121,793	
1165	Assistant State's Attorney	A23	4.0	\$391,948	4.0	\$432,776	
1164	Assistant State's Attorney	A22		7	1.0	\$108,194	
1162	Assistant State's Attorney	A20	2.0	\$186,073	1.0	\$108,194	
1160	Assistant State's Attorney	A18	1.0	\$88,567	1.0	\$97,792	
1159	Assistant State's Attorney	A17	12.0	\$1,036,968	15.0	\$1,468,322	
,		7.17	.2.0	+ .,000,700		.,,,,,,,,,,,,,,,,,,,,,,,,,,,,,,,,,,,,,,	

		2007 APPROPRIATION				APPROVED & ADOPTED	
JOB CODE AND TITLE	GRADE	FTE POS.	SALARIES	FTE POS.	SALARIES		
1158 Assistant State's Attorney	A16	3.0	\$242,223	1.0	\$97,792		
1157 Assistant State's Attorney	A15	1.0	\$76,858				
1156 Assistant State's Attorney	A14	4.0	\$299,981	3.0	\$261,370		
1154 Assistant State's Attorney	A12		\$1				
1152 Assistant State's Attorney	A10			1.0	\$67,447		
1151 Assistant State's Attorney	A09	1.0	\$59,919				
1150 Assistant State's Attorney	A08	2.0	\$119,838	2.0	\$141,073		
1149 Assistant State's Attorney	A07	16.0	\$912,817	18.0	\$1,213,476		
1148 Assistant State's Attorney	A06	15.0	\$815,175	16.0	\$979,250		
1147 Assistant State's Attorney	A05	12.0	\$621,109	10.0	\$592,481		
1145 Assistant State's Attorney	A03	8.0	\$414,072	9.0	\$525,389		
1144 Assistant State's Attorney	A02	6.0	\$310,554	7.0	\$418,566		
0500 Assistant State's Attorney	A0C	5.0	\$243,986	3.0	\$160,328		
		94.0	\$6,067,577	95.0	\$7,070,823		
TOTAL BUDGETED SALARIES AND POSITIONS		1,301.1	\$80,665,109	1,315.0	\$91,904,100		
TURNOVER ADJUSTMENT					(\$5,360,300)		
OPERATING FUNDS TOTAL		1,301.1	\$80,665,109	1,315.0	\$86,543,800		

PERSONAL SERVICES - SUMMARY OF POSITIONS BY GRADE

GRADE	2007 APPROPRIATION FTE POS. SALARIES FTE		APPROVED & ADOPTED FTE POS. SALARIES	
SA2	96.0	\$6,403,660	95.0	\$6,701,777
SA1	4.0	\$207,245	5.0	\$279,657
S	1.0	\$179,450	1.0	\$170,872
A35	1.0	\$134,427	1.0	\$148,429
A34	1.0	\$148,552	1.0	\$164,025
A32	1.0	\$134,427	1.0	\$148,429
A31	7.0	\$891,541	7.0	\$984,403
A30			1.0	\$128,151
A29	5.0	\$580,310	5.0	\$640,755
A28	2.0	\$226,122	2.0	\$246,631
A27	7.0	\$779,926	7.0	\$861,168
A25	12.0	\$1,241,412	13.0	\$1,478,930
A24	1.0	\$100,250	3.0	\$327,080
A23	34.0	\$3,331,558	31.0	\$3,354,014
A22	3.0	\$288,297	5.0	\$540,970
A21	14.0	\$1,334,984	13.0	\$1,399,169
A20	13.4	\$1,252,176	13.0	\$1,386,745
A19	14.0	\$1,270,948	15.0	\$1,580,955
A18	22.0	\$1,948,476	28.0	\$2,831,228
A17	35.0	\$3,024,491	46.0	\$4,538,933
A16	43.0	\$3,482,985	32.0	\$3,057,498
A15	35.2	\$2,708,549	34.0	\$3,050,381
A14	39.4	\$2,954,805	42.0	\$3,612,095
A13	67.0	\$4,642,565	73.0	\$5,989,434
A12	24.2	\$1,621,079	29.0	\$2,320,052
A11	3.0	\$195,348		
A10	48.8	\$3,070,849	49.0	\$3,693,113
AOC	35.0	\$1,709,876	19.0	\$1,041,690
A09	6.0	\$364,368	1.0	\$73,308
A08	32.0	\$1,917,409	40.0	\$2,856,068
A07	79.0	\$4,507,037	84.0	\$5,524,204
A06	61.0	\$3,315,050	64.0	\$3,903,277
A05 A03	46.0	\$2,381,240	45.0	\$2,608,520
A03 A02	47.0	\$2,432,675	48.0	\$2,820,847
24	24.0 16.0	\$1,242,216 \$1,525,569	25.0 16.0	\$1,475,673 \$1,578,441
23	11.0	\$1,325,304	16.0 11.0	\$1,005,923
22	28.0	\$2,261,463	29.0	\$2,506,286
21	2.8	\$187,392	3.0	\$2,300,200
20	19.0	\$1,270,377	19.0	\$1,356,274
19	3.0	\$185,181	3.0	\$197,899
18	38.4	\$2,150,205	39.0	\$2,321,087
16	28.0	\$1,353,932	28.0	\$1,434,524
15	17.0	\$764,506	18.0	\$851,273
14	91.0	\$3,804,717	90.0	\$4,009,258
13	24.0	\$926,728	23.0	\$946,127
12	13.7	\$497,114	14.0	\$537,818
11	132.0	\$4,420,693	131.0	\$4,637,128
09	13.2	\$346,498	13.0	\$382,531

PERSONAL SERVICES - SUMMARY OF POSITIONS BY GRADE

		2007 APPROPRIATION		
GRADE	FTE POS.	SALARIES	FTE POS.	SALARIES
TOTAL BUDGETED SALARIES AND POSITIONS	1,301.1	\$80,665,109	1,315.0	\$91,904,100
TURNOVER ADJUSTMENT				(5,360,300)
OPERATING FUNDS TOTAL	1,301.1	\$80,665,109	1,315.0	\$86,543,800

Grant Summary

	GRANT NUMBER AND TITLE		FTE PERIOD POSITIONS		RECOMMENDED
STA	TE'S ATTORNEY				
613	STATE'S ATTORNEY DOMESTIC VIOLENCE TARGETED ABUSER CALL	9/05-2/08			324,100
614	STATE'S ATTORNEY JUVENILE COURT VICTIM ASSISTANCE SERVICES	12/06-12/07	3.0	129,689	178,400
615	STATE'S ATTORNEY SERVICES TO COOK COUNTY VICTIMS	10/07-9/08	6.0	262,228	365,400
616	STATE'S ATTORNEY HOMICIDE ADVOCACY SERVICES	10/06-10/07	3.0	127,641	189,100
618	STATE'S ATTORNEY VICTIM ASSISTANCE SERVICES	2/07-2/08	2.0	85,085	122,300
622	STATE'S ATTORNEY APPELLATE ASSISTANCE PROGRAM	7/06-6/07	41.0	2,383,384	2,700,300
624	STATE'S ATTORNEY MOTOR VEHICLE THEFT PROSECUTIONS	1/07-12/07	7.0	568,757	753,000
627	STATE'S ATTORNEY SOUTH SUBURBAN AUTO THEFT PROGRAM	1/07-12/07	1.0	59,878	84,000
633	STATE'S ATTORNEY VICTIM ASSISTANCE TAC	3/07-3/08	1.0	44,858	61,100
638	STATE'S ATTORNEY PROSECUTOR BASED VICTIM ASSISTANCE	10/06-9/07	4.0	181,586	250,700
648	STATE'S ATTORNEY DNA TRAINING/PROSECUTIONS	10/07-9/08	3.0	252,620	373,800
653	STATE'S ATTORNEY PROJECT SAFE NEIGHBORHOOD	4/06-9/07	3.0	123,887	166,700
742	STATE'S ATTORNEY VICTIM SENSITIVE INTERVIEW	7/07-6/08	1.0	71,609	98,400
746	STATE'S ATTORNEY HOMICIDE FAMILIES SUPPORT GROUP	7/07-6/08			11,300
747	STATE'S ATTORNEY VICTIM WITNESS SEXUAL ASSAULT SERVICES	7/07-6/08			24,000
756	STATE'S ATTORNEY DOMESTIC VIOLENCE CHICAGO RESPONSE	12/06-12/07	12.0	777,678	1,041,600
762	STATE'S ATTORNEY PROSECUTION BASED VICTIM ASSISTANCE	10/06-9/07	9.0	401,950	585,400
782	STATE'S ATTORNEY CHILD SUPPORT ENFORCEMENT	7/07-6/08	168.0	8,701,851	13,300,100
830	STATE'S ATTORNEY COMPLEX DRUG PROSECUTIONS	10/07-9/08	22.0	1,588,628	1,642,000
STATE	S'S ATTORNEY TOTAL		286.0	\$15,761,329	\$22,271,700

613 STATE'S ATTORNEY DOMESTIC VIOLENCE TARGETED ABUSER CALL

FUNDING PERIOD: 9/05-2/08

DISTRIBUTION BY APPROPRIATION CLASSIFICATION

ACCOUNT NUMBER AND TITLE	RECOMMENDED
190 / 501970 Transpt & Other Travel ExpEmpls	15,000
260 / 520830 Professional & Mgrl Services	309,100
OPERATING FUNDS	\$324.100

614 STATE'S ATTORNEY JUVENILE COURT VICTIM ASSISTANCE SERVICES

FUNDING PERIOD: 12/06-12/07

PERSONAL SERVICES - SUMMARY BY GRADE

		DED

GRADE	FTE POSITIONS	SALARIES
14	3.0	129,689
	3.0	\$129,689
TURNOVER ADJUSTMENT		
OPERATING FUNDS TOTAL	3.0	\$129,689

PERSONAL SERVICES - SUMMARY OF POSITIONS

RECOMMENDED

JOB CODE AND TITLE		GRADE	FTE POSITIONS	SALARIES
0666	Victim Witness Coordinator I	14	3.0	129,689
			3.0	\$129,689
TURNO	OVER ADJUSTMENT			
OPER/	ATING FUNDS TOTAL		3.0	\$129,689

ACCOUNT NU	RECOMMENDED	
110 / 501010	Sal & Wgs Of Reg Employees	129,700
170 / 501510	Mandatory Medicare Cost	1,900
172 / 501540	Worker's Compensation	2,000
174 / 501570	Pension	11,100
175 / 501590	Group Life Insurance	500
176 / 501610	Group Health Insurance	18,700
177 / 501640	Group Dental Insurance	400
178 / 501660	Unemployment Compensation	2,000
179 / 501690	Vision Care	300
260 / 520830	Professional & Mgrl Services	11,100
814 / 580380	Approp. Adjustment	700
OPERATING FUNDS		\$178,400

^{*} Pending Renewal

615 STATE'S ATTORNEY SERVICES TO COOK COUNTY VICTIMS FUNDING PERIOD: 10/07-9/08

PERSONAL SERVICES - SUMMARY BY GRADE

RECOMMENDED

	11200111111	
GRADE	FTE POSITIONS	SALARIES
14	6.0	262,228
	6.0	\$262,228
TURNOVER ADJUSTMENT		
OPERATING FUNDS TOTAL	6.0	\$262,228

PERSONAL SERVICES - SUMMARY OF POSITIONS

RECOMMENDED

JOB CODE AND TITLE	GRADE	FTE POSITIONS	SALARIES	
0556 Law Clerk I	14	6.0	262,228	
		6.0	\$262,228	
TURNOVER ADJUSTMENT				
OPERATING FUNDS TOTAL		6.0	\$262,228	

DISTRIBUTION BY APPROPRIATION CLASSIFICATION

ACCOUNT NU	JMBER AND TITLE	RECOMMENDED
110 / 501010	Sal & Wgs Of Reg Employees	262,300
170 / 501510	Mandatory Medicare Cost	3,200
172 / 501540	Worker's Compensation	4,000
174 / 501570	Pension	22,300
175 / 501590	Group Life Insurance	1,000
176 / 501610	Group Health Insurance	61,400
177 / 501640	Group Dental Insurance	2,400
178 / 501660	Unemployment Compensation	4,000
179 / 501690	Vision Care	700
260 / 520830	Professional & Mgrl Services	4,100
OPERATING I	FUNDS	\$365,400

616 STATE'S ATTORNEY HOMICIDE ADVOCACY SERVICES FUNDING PERIOD: 10/06-10/07

PERSONAL SERVICES - SUMMARY BY GRADE

RECOMMENDED

GRADE	FTE POSITIONS	SALARIES
14	3.0	127,641
	3.0	\$127,641
TURNOVER ADJUSTMENT		
OPERATING FUNDS TOTAL	3.0	\$127,641

PERSONAL SERVICES - SUMMARY OF POSITIONS

RECOMMENDED

JOB CODE AND TITLE	GRADE	FTE POSITIONS	SALARIES
0556 Law Clerk I	14	3.0	127,641
		3.0	\$127,641
TURNOVER ADJUSTMENT			
OPERATING FUNDS TOTAL		3.0	\$127,641

ACCOUNT NU	RECOMMENDED	
110 / 501010	Sal & Wgs Of Reg Employees	127,700
170 / 501510	Mandatory Medicare Cost	1,200
172 / 501540	Worker's Compensation	2,000
174 / 501570	Pension	10,900
175 / 501590	Group Life Insurance	500
176 / 501610	Group Health Insurance	30,400
177 / 501640	Group Dental Insurance	1,000
178 / 501660	Unemployment Compensation	2,000
179 / 501690	Vision Care	400
260 / 520830	Professional & Mgrl Services	300
814 / 580380	Approp. Adjustment	12,700
OPERATING FUNDS		\$189,100

^{*} Pending Renewal

618 STATE'S ATTORNEY VICTIM ASSISTANCE SERVICES FUNDING PERIOD: 2/07-2/08

PERSONAL SERVICES - SUMMARY BY GRADE

DF			

GRADE	FTE POSITIONS	SALARIES
15	1.0	40,030
14	1.0	45,055
	2.0	\$85,085
TURNOVER ADJUSTMENT		
OPERATING FUNDS TOTAL	2.0	\$85,085

PERSONAL SERVICES - SUMMARY OF POSITIONS

RECOMMENDED

JOB CO	DDE AND TITLE	GRADE	FTE POSITIONS	SALARIES
0667	Victim Witness Coordinator II	15	1.0	40,030
0047	Administrative Assistant II	14	1.0	45,055
			2.0	\$85,085
TURNO	OVER ADJUSTMENT			
OPER#	ATING FUNDS TOTAL		2.0	\$85,085

DISTRIBUTION BY APPROPRIATION CLASSIFICATION

ACCOUNT NUMBER AND TITLE		RECOMMENDED
110 / 501010	Sal & Wgs Of Reg Employees	85,100
170 / 501510	Mandatory Medicare Cost	1,300
172 / 501540	Worker's Compensation	1,300
174 / 501570	Pension	7,300
175 / 501590	Group Life Insurance	400
176 / 501610	Group Health Insurance	24,400
177 / 501640	Group Dental Insurance	600
178 / 501660	Unemployment Compensation	1,300
179 / 501690	Vision Care	300
260 / 520830	Professional & Mgrl Services	300
OPERATING I	FUNDS	\$122,300

622 STATE'S ATTORNEY APPELLATE ASSISTANCE PROGRAM FUNDING PERIOD: 8/03-6/04

PERSONAL SERVICES - SUMMARY BY GRADE

RECOMMENDED

GRADE	FTE POSITIONS	SALARIES
A17	3.0	279,267
A14	3.0	242,364
A12	4.0	287,548
A0C	27.0	1,419,282
18	1.0	56,079
14	1.0	36,253
11	2.0	62,591
	41.0	\$2,383,384
TURNOVER ADJUSTMENT		-380,100
OPERATING FUNDS TOTAL	41.0	\$2,763,484

PERSONAL SERVICES - SUMMARY OF POSITIONS

RECOMMENDED

JOB C	ODE AND TITLE	GRADE	FTE POSITIONS	SALARIES
1159	Assistant State's Attorney	A17	3.0	279,267
1156	Assistant State's Attorney	A14	3.0	242,364
1154	Assistant State's Attorney	A12	4.0	287,548
0500	Assistant State's Attorney	A0C	27.0	1,419,282
1111	Systems Analyst II	18	1.0	56,079
0556	Law Clerk I	14	1.0	36,253
0935	Stenographer IV	11	2.0	62,591
			41.0	\$2,383,384
TURNO	OVER ADJUSTMENT			-380,100
OPER#	ATING FUNDS TOTAL		41.0	\$2,763,484

ACCOUNT NU	JMBER AND TITLE	RECOMMENDED
109 / 501030	Turnover Adjustment	(380,100)
110 / 501010	Sal & Wgs Of Reg Employees	2,383,400
170 / 501510	Mandatory Medicare Cost	34,600
172 / 501540	Worker's Compensation	35,100
174 / 501570	Pension	198,700
175 / 501590	Group Life Insurance	8,700
176 / 501610	Group Health Insurance	366,200
177 / 501640	Group Dental Insurance	10,700
178 / 501660	Unemployment Compensation	35,100
179 / 501690	Vision Care	4,100
260 / 520830	Professional & Mgrl Services	3,800
OPERATING I	FUNDS	\$2,700,300

^{*} Pending Renewal

624 STATE'S ATTORNEY MOTOR VEHICLE THEFT PROSECUTIONS

FUNDING PERIOD: 1/07-12/07

PERSONAL SERVICES - SUMMARY BY GRADE

RECOMMENDED

GRADE	FTE POSITIONS	SALARIES
SA2	2.0	127,660
A23	1.0	105,554
A16	3.0	260,934
16	1.0	46,237
	7.0	\$540,385
TURNOVER ADJUSTMENT		
OPERATING FUNDS TOTAL	7.0	\$540,385

PERSONAL SERVICES - SUMMARY OF POSITIONS

RECOMMENDED

JOB C	ODE AND TITLE	GRADE	FTE POSITIONS	SALARIES
0696	Investigator II (State's Attorney)	SA2	2.0	127,660
1165	Assistant State's Attorney	A23	1.0	105,554
1158	Assistant State's Attorney	A16	3.0	260,934
0048	Administrative Assistant III	16	1.0	46,237
			7.0	\$540,385
TURNO	OVER ADJUSTMENT			
OPER#	ATING FUNDS TOTAL		7.0	\$540,385

DISTRIBUTION BY APPROPRIATION CLASSIFICATION

ACCOUNT NU	JMBER AND TITLE	RECOMMENDED
110 / 501010	Sal & Wgs Of Reg Employees	540,400
170 / 501510	Mandatory Medicare Cost	6,400
172 / 501540	Worker's Compensation	8,000
174 / 501570	Pension	45,100
175 / 501590	Group Life Insurance	2,000
176 / 501610	Group Health Insurance	85,300
177 / 501640	Group Dental Insurance	4,400
178 / 501660	Unemployment Compensation	8,000
179 / 501690	Vision Care	900
189 / 501950	Allow.Per Coll. Barg. Agreements	1,200
634 / 550060	Automotive Equipment Rental	18,000
814 / 580380	Approp. Adjustment	33,300
OPERATING I	FUNDS	\$753,000

627 STATE'S ATTORNEY SOUTH SUBURBAN AUTO THEFT PROGRAM

FUNDING PERIOD: 1/07-12/07

PERSONAL SERVICES - SUMMARY BY GRADE

RECOMMENDED

GRADE	FTE POSITIONS	SALARIES
SA2	1.0	59,878
	1.0	\$59,878
TURNOVER ADJUSTMENT		
OPERATING FUNDS TOTAL	1.0	\$59,878

PERSONAL SERVICES - SUMMARY OF POSITIONS

RECOMMENDED

JOB CODE AND TITLE	GRADE	FTE POSITIONS	SALARIES
0696 Investigator II (State's Attorney)	SA2	1.0	59,878
		1.0	\$59,878
TURNOVER ADJUSTMENT			
OPERATING FUNDS TOTAL		1.0	\$59,878

ACCOUNT NUMBER AND TITLE		RECOMMENDED
110 / 501010	Sal & Wgs Of Reg Employees	59,900
170 / 501510	Mandatory Medicare Cost	900
172 / 501540	Worker's Compensation	900
174 / 501570	Pension	5,100
175 / 501590	Group Life Insurance	300
176 / 501610	Group Health Insurance	14,700
177 / 501640	Group Dental Insurance	900
178 / 501660	Unemployment Compensation	900
179 / 501690	Vision Care	200
189 / 501950	Allow.Per Coll. Barg. Agreements	200
OPERATING I	FUNDS	\$84,000

^{*} Pending Renewal

633 STATE'S ATTORNEY VICTIM ASSISTANCE TAC FUNDING PERIOD: 3/07-3/08

PERSONAL SERVICES - SUMMARY BY GRADE

RECOMMENDED

GRADE	FTE POSITIONS	SALARIES
14	1.0	44,858
	1.0	\$44,858
TURNOVER ADJUSTMENT		
OPERATING FUNDS TOTAL	1.0	\$44,858

PERSONAL SERVICES - SUMMARY OF POSITIONS

RECOMMENDED

JOB CODE AND TITLE		GRADE	FTE POSITIONS	SALARIES
0666 Victim W	/itness Coordinator I	14	1.0	44,858
			1.0	\$44,858
TURNOVER ADJ	USTMENT			
OPERATING FUN	IDS TOTAL		1.0	\$44,858

DISTRIBUTION BY APPROPRIATION CLASSIFICATION

ACCOUNT NUMBER AND TITLE REC		RECOMMENDED
110 / 501010	Sal & Wgs Of Reg Employees	44,900
170 / 501510	Mandatory Medicare Cost	600
172 / 501540	Worker's Compensation	700
174 / 501570	Pension	4,000
175 / 501590	Group Life Insurance	200
176 / 501610	Group Health Insurance	9,400
177 / 501640	Group Dental Insurance	400
178 / 501660	Unemployment Compensation	700
179 / 501690	Vision Care	200
OPERATING F	FUNDS	\$61,100
	110 / 501010 170 / 501510 172 / 501540 174 / 501570 175 / 501590 176 / 501610 177 / 501640 178 / 501660 179 / 501690	170 / 501510 Mandatory Medicare Cost 172 / 501540 Worker's Compensation 174 / 501570 Pension 175 / 501590 Group Life Insurance 176 / 501610 Group Health Insurance 177 / 501640 Group Dental Insurance 178 / 501660 Unemployment Compensation

638 STATE'S ATTORNEY PROSECUTOR BASED VICTIM ASSISTANCE

FUNDING PERIOD: 10/06-9/07

PERSONAL SERVICES - SUMMARY BY GRADE

RECOMMENDED

GRADE	FTE POSITIONS	SALARIES
15	4.0	181,586
	4.0	\$181,586
TURNOVER ADJUSTMENT		
OPERATING FUNDS TOTAL	4.0	\$181,586

PERSONAL SERVICES - SUMMARY OF POSITIONS

RECOMMENDED

JOB CODE AND TITLE		GRADE	FTE POSITIONS	SALARIES
0667 V	/ictim Witness Coordinator II	15 4.0		181,586
			4.0	\$181,586
TURNOVE	ER ADJUSTMENT			
OPERATII	NG FUNDS TOTAL		4.0	\$181,586

ACCOUNT NUMBER AND TITLE		RECOMMENDED
110 / 501010	Sal & Wgs Of Reg Employees	181,600
170 / 501510	Mandatory Medicare Cost	2,700
172 / 501540	Worker's Compensation	2,100
174 / 501570	Pension	11,800
175 / 501590	Group Life Insurance	700
176 / 501610	Group Health Insurance	41,000
177 / 501640	Group Dental Insurance	1,300
178 / 501660	Unemployment Compensation	2,100
179 / 501690	Vision Care	500
260 / 520830	Professional & Mgrl Services	500
814 / 580380	Approp. Adjustment	6,400
OPERATING FUNDS		\$250,700

^{*} Pending Renewal

648 STATE'S ATTORNEY DNA TRAINING/PROSECUTIONS FUNDING PERIOD: 10/07-9/08

PERSONAL SERVICES - SUMMARY BY GRADE

RECOMMENDED

GRADE	FTE POSITIONS	SALARIES
SA2	1.0	70,056
A21	1.0	102,721
24	1.0	79,843
	3.0	\$252,620
TURNOVER ADJUSTMENT		
OPERATING FUNDS TOTAL	3.0	\$252,620

PERSONAL SERVICES - SUMMARY OF POSITIONS

RECOMMENDED

JOB CODE AND TITLE		GRADE	FTE POSITIONS	SALARIES
0696	Investigator II (State's Attorney)	SA2	1.0	70,056
1163	Assistant State's Attorney	A21	1.0	102,721
0028	Program Manager	24	1.0	79,843
			3.0	\$252,620
TURNO				
OPER/	ATING FUNDS TOTAL		3.0	\$252,620

DISTRIBUTION BY APPROPRIATION CLASSIFICATION

ACCOUNT NU	IMBER AND TITLE	RECOMMENDED
110 / 501010	Sal & Wgs Of Reg Employees	252,700
170 / 501510	Mandatory Medicare Cost	3,700
172 / 501540	Worker's Compensation	5,500
174 / 501570	Pension	31,200
175 / 501590	Group Life Insurance	1,000
176 / 501610	Group Health Insurance	31,200
177 / 501640	Group Dental Insurance	700
178 / 501660	Unemployment Compensation	5,500
179 / 501690	Vision Care	400
186 / 501860	Training Programs for Staff Persnl	1,500
189 / 501950	Allow.Per Coll. Barg. Agreements	600
190 / 501970	Transpt & Other Travel ExpEmpls	2,600
220 / 520150	Communication Services	2,500
260 / 520830	Professional & Mgrl Services	34,700
OPERATING FUNDS		\$373,800

653 STATE'S ATTORNEY PROJECT SAFE NEIGHBORHOOD FUNDING PERIOD: 4/06-9/07

PERSONAL SERVICES - SUMMARY BY GRADE

RECOMMENDED

GRADE	FTE POSITIONS	SALARIES
A12	1.0	71,887
14	2.0	52,000
	3.0	\$123,887
TURNOVER ADJUSTMENT		
OPERATING FUNDS TOTAL	3.0	\$123,887

PERSONAL SERVICES - SUMMARY OF POSITIONS

RECOMMENDED

JOB CODE AND TITLE		GRADE	FTE POSITIONS	SALARIES
1154	Assistant State's Attorney	A12	1.0	71,887
0556	Law Clerk I	14	2.0	52,000
			3.0	\$123,887
TURNOVER ADJUSTMENT				
OPERATING FUNDS TOTAL			3.0	\$123,887

ACCOUNT NUMBER AND TITLE		RECOMMENDED
110 / 501010	Sal & Wgs Of Reg Employees	123,900
170 / 501510	Mandatory Medicare Cost	1,800
172 / 501540	Worker's Compensation	1,200
174 / 501570	Pension	6,300
175 / 501590	Group Life Insurance	500
176 / 501610	Group Health Insurance	30,400
177 / 501640	Group Dental Insurance	1,000
178 / 501660	Unemployment Compensation	1,200
179 / 501690	Vision Care	400
OPERATING I	FUNDS	\$166,700

^{*} Pending Renewal

742 STATE'S ATTORNEY VICTIM SENSITIVE INTERVIEW FUNDING PERIOD: 7/07-6/08

PERSONAL SERVICES - SUMMARY BY GRADE

RECOMMENDED

GRADE	FTE POSITIONS	SALARIES
20	1.0	71,609
	1.0	\$71,609
TURNOVER ADJUSTMENT		
OPERATING FUNDS TOTAL	1.0	\$71,609

PERSONAL SERVICES - SUMMARY OF POSITIONS

RECOMMENDED

JOB CODE AND TITLE	GRADE	FTE POSITIONS	SALARIES
0051 Administrative Assistant V	20	1.0	71,609
		1.0	\$71,609
TURNOVER ADJUSTMENT			
OPERATING FUNDS TOTAL		1.0	\$71,609

DISTRIBUTION BY APPROPRIATION CLASSIFICATION

ACCOUNT NUMBER AND TITLE REC		RECOMMENDED	
	110 / 501010	Sal & Wgs Of Reg Employees	71,700
	170 / 501510	Mandatory Medicare Cost	1,100
	172 / 501540	Worker's Compensation	1,200
	174 / 501570	Pension	4,100
	175 / 501590	Group Life Insurance	300
	176 / 501610	Group Health Insurance	13,400
	177 / 501640	Group Dental Insurance	400
	178 / 501660	Unemployment Compensation	1,200
	179 / 501690	Vision Care	200
	814 / 580380	Approp. Adjustment	4,800
OPERATING FUNDS		\$98,400	

746 STATE'S ATTORNEY HOMICIDE FAMILIES SUPPORT GROUP FUNDING PERIOD: 7/07-6/08

ACCOUNT NUMBER AND TITLE	RECOMMENDED
260 / 520830 Professional & Mgrl Services	11,300
OPERATING FUNDS	\$11,300

^{*} Pending Renewal

747 STATE'S ATTORNEY VICTIM WITNESS SEXUAL ASSAULT SERVICES

FUNDING PERIOD: 7/07-6/08

DISTRIBUTION BY APPROPRIATION CLASSIFICATION

ACCOUNT NUMBER AND TITLE RE		RECOMMENDED
818 / 580033	Reimbursement to Designated Fund	24,000
OPERATING	FUNDS	\$24,000

756 STATE'S ATTORNEY DOMESTIC VIOLENCE CHICAGO RESPONSE

FUNDING PERIOD: 6/03-12/03

PERSONAL SERVICES - SUMMARY BY GRADE

RECOMMENDED

GRADE	FTE POSITIONS	SALARIES
SA2	3.0	189,483
A15	1.0	82,795
A14	4.0	323,152
16	2.0	105,649
14	2.0	76,599
	12.0	\$777,678
TURNOVER ADJUSTMENT		
OPERATING FUNDS TOTAL	12.0	\$777,678

PERSONAL SERVICES - SUMMARY OF POSITIONS

RECOMMENDED

JOB CODE AND TITLE GRADE		FTE POSITIONS	SALARIES	
0696	Investigator II (State's Attorney)	SA2	3.0	189,483
1157	Assistant State's Attorney	A15	1.0	82,795
1156	Assistant State's Attorney	A14	4.0	323,152
0048	Administrative Assistant III	16	2.0	105,649
0666	Victim Witness Coordinator I	14	1.0	39,416
0047	Administrative Assistant II	14	1.0	37,183
			12.0	\$777,678
TURNO	OVER ADJUSTMENT			
OPERATING FUNDS TOTAL			12.0	\$777,678

ACCOUNT NUMBER AND TITLE		RECOMMENDED
110 / 501010	Sal & Wgs Of Reg Employees	777,700
170 / 501510	Mandatory Medicare Cost	11,300
172 / 501540	Worker's Compensation	11,900
174 / 501570	Pension	67,100
175 / 501590	Group Life Insurance	2,900
176 / 501610	Group Health Insurance	148,100
177 / 501640	Group Dental Insurance	6,700
178 / 501660	Unemployment Compensation	11,900
179 / 501690	Vision Care	1,700
189 / 501950	Allow.Per Coll. Barg. Agreements	500
260 / 520830	Professional & Mgrl Services	1,800
OPERATING I	FUNDS	\$1,041,600

^{*} Pending Renewal

762 STATE'S ATTORNEY PROSECUTION BASED VICTIM ASSISTANCE

FUNDING PERIOD: 10/06-9/07

PERSONAL SERVICES - SUMMARY BY GRADE

		IDED	

GRADE	FTE POSITIONS	SALARIES
15	4.0	189,328
14	5.0	212,622
	9.0	\$401,950
TURNOVER ADJUSTMENT		
OPERATING FUNDS TOTAL	9.0	\$401,950

PERSONAL SERVICES - SUMMARY OF POSITIONS

RECOMMENDED

JOB CODE AND TITLE		GRADE	FTE POSITIONS	SALARIES
0667	Victim Witness Coordinator II	15	4.0	189,328
0666	Victim Witness Coordinator I	14	5.0	212,622
			9.0	\$401,950
TURNO	OVER ADJUSTMENT			
OPERATING FUNDS TOTAL			9.0	\$401,950

DISTRIBUTION BY APPROPRIATION CLASSIFICATION

ACCOUNT NU	JMBER AND TITLE	RECOMMENDED
110 / 501010	Sal & Wgs Of Reg Employees	402,000
170 / 501510	Mandatory Medicare Cost	5,100
172 / 501540	Worker's Compensation	6,100
174 / 501570	Pension	34,200
175 / 501590	Group Life Insurance	1,500
176 / 501610	Group Health Insurance	92,300
177 / 501640	Group Dental Insurance	2,300
178 / 501660	Unemployment Compensation	6,100
179 / 501690	Vision Care	1,100
260 / 520830	Professional & Mgrl Services	900
814 / 580380	Approp. Adjustment	33,800
OPERATING I	FUNDS	\$585,400

782 STATE'S ATTORNEY CHILD SUPPORT ENFORCEMENT FUNDING PERIOD: 7/07-6/08

PERSONAL SERVICES - SUMMARY BY GRADE

RECOMMENDED

	RECOMME	RECOMMENDED			
GRADE	FTE POSITIONS	SALARIES			
SA2	5.0	325,122			
A28	1.0	121,793			
A26	1.0	114,190			
A24	1.0	107,992			
A22	3.0	310,560			
A18	1.0	95,408			
A15	1.0	82,795			
A13	3.0	223,929			
A12	2.0	143,774			
A10	6.0	406,716			
AOC	20.0	1,052,635			
A05	6.0	334,542			
23	2.0	188,448			
22	2.0	149,315			
20	3.0	210,643			
18	9.0	530,193			
16	15.0	764,225			
14	45.0	2,000,603			
12	4.0	158,916			
11	21.0	741,430			
09	17.0	494,541			
	168.0	\$8,557,770			
TURNOVER ADJUSTMENT		-314,600			
OPERATING FUNDS TOTAL	168.0	\$8,872,370			

PERSONAL SERVICES - SUMMARY OF POSITIONS

RECOMMENDED

JOB CODE AND TITLE		GRADE	FTE POSITIONS	SALARIES
0696	Investigator II (State's Attorney)	SA2	5.0	325,122
1170	Assistant State's Attorney	A28	1.0	121,793
1168	Assistant State's Attorney	A26	1.0	114,190
1166	Assistant State's Attorney	A24	1.0	107,992
1164	Assistant State's Attorney	A22	3.0	310,560
1160	Assistant State's Attorney	A18	1.0	95,408
1157	Assistant State's Attorney	A15	1.0	82,795
1155	Assistant State's Attorney	A13	3.0	223,929
1154	Assistant State's Attorney	A12	2.0	143,774
1152	Assistant State's Attorney	A10	6.0	406,716
0500	Assistant State's Attorney	A0C	20.0	1,052,635
1147	Assistant State's Attorney	A05	6.0	334,542
0537	Chief Deputy Clerk (Administrative Clerk)	23	1.0	95,628
0254	Business Manager IV	23	1.0	92,820
0056	Project Director	22	2.0	149,315
0252	Business Manager II	20	1.0	75,573
0110	Director of Financial Control I	20	1.0	75,573
0051	Administrative Assistant V	20	1.0	59,497
1111	Systems Analyst II	18	1.0	56,610
0050	Administrative Assistant IV	18	8.0	473,583

^{*} Pending Renewal

782 STATE'S ATTORNEY CHILD SUPPORT ENFORCEMENT FUNDING PERIOD: 7/07-6/08

PERSONAL SERVICES - SUMMARY OF POSITIONS

RECOMMENDED

JOB C	ODE AND TITLE	GRADE	FTE POSITIONS	SALARIES
0048	Administrative Assistant III	16	15.0	764,225
0047	Administrative Assistant II	14	45.0	2,000,603
0046	Administrative Assistant I	12	4.0	158,916
0907	Clerk V	11	21.0	741,430
0906	Clerk IV	09	17.0	494,541
			168.0	\$8,557,770
TURNO	TURNOVER ADJUSTMENT			-314,600
OPER/	ATING FUNDS TOTAL		168.0	\$8,872,370

DISTRIBUTION BY APPROPRIATION CLASSIFICATION

ACCOUNT NU	JMBER AND TITLE	RECOMMENDED
109 / 501030	Turnover Adjustment	(314,600)
110 / 501010	Sal & Wgs Of Reg Employees	8,557,800
129 / 501300	Sal & Wgs of Seasonal Employees	1,300
130 / 501320	Sal & Wages Extra Employees	142,900
170 / 501510	Mandatory Medicare Cost	108,300
172 / 501540	Worker's Compensation	125,500
174 / 501570	Pension	711,000
175 / 501590	Group Life Insurance	31,300
176 / 501610	Group Health Insurance	1,666,200
177 / 501640	Group Dental Insurance	60,900
178 / 501660	Unemployment Compensation	125,500
179 / 501690	Vision Care	18,500
186 / 501860	Training Programs for Staff Persnl	15,000
189 / 501950	Allow.Per Coll. Barg. Agreements	100
190 / 501970	Transpt & Other Travel ExpEmpls	1,000
217 / 520100	Transpt for Specific Activities	100
220 / 520150	Communication Services	23,500
225 / 520260	Postage	60,000
232 / 520350	Board & Lodging - Non-Empls	100
240 / 520490	Printing And Publishing	8,000
245 / 520610	Advertising For Specific Purposes	8,000
246 / 520650	Imaging & Microfilming Records	100
260 / 520830	Professional & Mgrl Services	14,000
268 / 521030	Court Rptg,Steno or Transcptn Svcs	3,000
350 / 530600	Office Supplies	10,000
355 / 530700	Photographic & Reproduction Supplies	12,000
388 / 531650	Computer Operation Supplies	15,000
410 / 540050	Utilities-Electricity	35,000
440 / 540130	Maint & Repair of Office Equip	3,000
441 / 540170	Maint & Repair of Data Prcng Equip	37,000
444 / 540250	Operation, Maint & Rep of Auto Equip	8,000
461 / 540370	Maintenance of Facilities	4,000
530 / 560510	Office Furnishings and Equip	5,100
549 / 560610	Vehicle Purchase	100
579 / 560450	Computer Equipment	100
630 / 550010	Office Equipment Rental	25,000
* Pending Renew	val	

782 STATE'S ATTORNEY CHILD SUPPORT ENFORCEMENT FUNDING PERIOD: 7/07-6/08

ACCOUNT NU	JMBER AND TITLE	RECOMMENDED
634 / 550060	Automotive Equipment Rental	100
660 / 550130	Facilities Rental	870,000
814 / 580380	Approp. Adjustment	38,100
883 / 580260	Cook County Administration	1,013,000
OPERATING I	FUNDS	\$13,443,000

830 STATE'S ATTORNEY COMPLEX DRUG PROSECUTIONS **FUNDING PERIOD: 10/07-9/08**

PERSONAL SERVICES - SUMMARY BY GRADE

RECOMMENDED

GRADE	FTE POSITIONS	SALARIES
SA2	7.0	452,846
A25	1.0	111,441
A20	4.0	393,752
A17	4.0	372,356
A16	1.0	86,978
16	1.0	42,971
14	1.0	37,183
13	1.0	34,632
11	1.0	30,194
09	1.0	26,275
	22.0	\$1,588,628
TURNOVER ADJUSTMENT		-405,700
OPERATING FUNDS TOTAL	22.0	\$1,994,328

PERSONAL SERVICES - SUMMARY OF POSITIONS

RECOMMENDED

JOB C	ODE AND TITLE	GRADE	FTE POSITIONS	SALARIES
0696	Investigator II (State's Attorney)	SA2	7.0	452,846
1167	Assistant State's Attorney	A25	1.0	111,441
1159	Assistant State's Attorney	A20	1.0	93,089
1162	Assistant State's Attorney	A20	3.0	300,663
1159	Assistant State's Attorney	A17	4.0	372,356
1158	Assistant State's Attorney	A16	1.0	86,978
0048	Administrative Assistant III	16	1.0	42,971
0047	Administrative Assistant II	14	1.0	37,183
0936	Stenographer V	13	1.0	34,632
0907	Clerk V	11	1.0	30,194
0906	Clerk IV	09	1.0	26,275
			22.0	\$1,588,628
TURNO	OVER ADJUSTMENT			-405,700
OPERA	ITING FUNDS TOTAL		22.0	\$1,994,328

DISTRIBUTION BY APPROPRIATION CLASSIFICATION

ACCOUNT NU	JMBER AND TITLE	RECOMMENDED
109 / 501030	Turnover Adjustment	(405,700)
110 / 501010	Sal & Wgs Of Reg Employees	1,588,700
170 / 501510	Mandatory Medicare Cost	21,900
172 / 501540	Worker's Compensation	24,000
174 / 501570	Pension	135,500
175 / 501590	Group Life Insurance	5,800
176 / 501610	Group Health Insurance	232,900
177 / 501640	Group Dental Insurance	8,600
178 / 501660	Unemployment Compensation	24,000
179 / 501690	Vision Care	2,600
189 / 501950	Allow.Per Coll. Barg. Agreements	1,200
260 / 520830	Professional & Mgrl Services	2,500

^{*} Pending Renewal

830 STATE'S ATTORNEY COMPLEX DRUG PROSECUTIONS **FUNDING PERIOD: 10/07-9/08**

DISTRIBUTION BY APPROPRIATION CLASSIFICATION

ACCOUNT NUMBER AND TITLE	RECOMMENDED
OPERATING FUNDS	\$1,642,000

Department 560 State's Attorney Narcotics Nuisance Abatement

ACCOUNT NUMBER AND TITLE	2007 EXPENDITURES	07 ADJUSTED APPROPRIATION	APPROVED & ADOPTED	DIFFERENCE
PERSONAL SERVICES				
110 / 501010 Salaries and Wages of Regular Employees	368,694.10	471,154		(471,154)
120 / 501210 Overtime Compensation	4,089.43	20,000		(20,000)
170 / 501510 Mandatory Medicare Costs	3,613.33	5,171		(5,171)
174 / 501570 Pension	31,338.99	29,777		(29,777)
175 / 501590 Life Insurance Program	1,107.45	1,519		(1,519)
176 / 501610 Health Insurance	77,923.07	89,054		(89,054)
177 / 501640 Dental Insurance Plan	3,012.07	2,759		(2,759)
179 / 501690 Vision Care Insurance	894.00	987		(987)
189 / 501950 Allowances Per Collective Bargaining Agreement		150		(150)
PERSONAL SERVICES TOTAL	\$490,672.44	\$620,571		(620,571)
OPERATING FUNDS TOTAL	\$490,672.44	\$620,571		(620,571)

Department 560 State's Attorney Narcotics Nuisance Abatement

		2007 Appropriation			PROVED DOPTED
JOB CODE AND TITLE	GRADE	FTE POS.	SALARIES	FTE POS.	SALARIES
01 NARCOTICS NUSIANCE ABATEMENT					
01 NARCOTICS NUSIANCE ABATEMENT - 5600101					
0050 Administrative Assistant IV	18	2.0	\$111,871		
0047 Administrative Assistant II	14	1.0	\$44,009		
0935 Stenographer IV	11	2.0	\$70,432		
1167 Assistant State's Attorney	A25	1.0	\$103,451		
0696 Investigator II (State's Attorney)	SA2	1.0	\$54,388		
2502 Investigator IV (Accountant/State's Attorney)	22	1.0	\$86,674		
		8.0	\$470,825		
TOTAL BUDGETED SALARIES AND POSITIONS		8.0	\$470,825		
TURNOVER ADJUSTMENT					
OPERATING FUNDS TOTAL		8.0	\$470,825		

PERSONAL SERVICES - SUMMARY OF POSITIONS BY GRADE

Department 560 State's Attorney Narcotics Nuisance Abatement

		2007 Opriation	APPROVED & ADOPTED		
GRADE	FTE POS.	SALARIES	FTE POS.	SALARIES	
SA2	1.0	\$54,388			
A25	1.0	\$103,451			
22	1.0	\$86,674			
18	2.0	\$111,871			
14	1.0	\$44,009			
11	2.0	\$70,432			
TOTAL BUDGETED SALARIES AND POSITIONS	8.0	\$470,825			
TURNOVER ADJUSTMENT					
OPERATING FUNDS TOTAL	8.0	\$470,825			

Department 561 State's Attorney Narcotics Forfeiture

ACCOUNT NUMBER AND TITLE	2007 EXPENDITURES	07 ADJUSTED APPROPRIATION	APPROVED & ADOPTED	DIFFERENCE
PERSONAL SERVICES				
110 / 501010 Salaries and Wages of Regular Employees	1,851,479.67	2,611,880	2,637,600	25,720
115 / 501170 Appropriation Adjustment for Personal Services			23,000	23,000
120 / 501210 Overtime Compensation	3,794.78	25,000		(25,000)
124 / 501250 Employee Health Insurance Allotment	1,600.00			
129 / 501300 Salaries and Wages of Seasonal Work Employees	16,688.31			
170 / 501510 Mandatory Medicare Costs	25,287.24	28,762	35,500	6,738
174 / 501570 Pension	157,375.80	174,401	169,100	(5,301)
175 / 501590 Life Insurance Program	4,897.49	7,801	10,000	2,199
176 / 501610 Health Insurance	280,320.29	289,500	354,300	64,800
177 / 501640 Dental Insurance Plan	6,970.73	8,461	13,200	4,739
179 / 501690 Vision Care Insurance	3,248.98	3,807	4,600	793
189 / 501950 Allowances Per Collective Bargaining Agreement	300.00	300	500	200
PERSONAL SERVICES TOTAL	\$2,351,963.29	\$3,149,912	\$3,247,800	97,888
OPERATING FUNDS TOTAL	\$2,351,963.29	\$3,149,912	\$3,247,800	97,888

Department 561 State's Attorney Narcotics Forfeiture

		2007 APPROPRIATION			APPROVED & ADOPTED	
JOB CODE AND TITLE	GRADE	FTE POS.	SALARIES	FTE POS.	SALARIES	
01 STAT'ES ATTORNEY NARCOTICS FOREFEITURE						
01 STATE'S ATTORNEY NARCOTICS FORFEITURE - 5610101						
0028 Program Manager	24	1.0	\$79,508	1.0	\$83,531	
0284 Investigator V (State's Attorney)	23	1.0	\$86,204	1.0	\$90,566	
0618 Legal Systems Analyst	22	2.0	\$166,646	2.0	\$175,131	
0051 Administrative Assistant V	20	2.0	\$136,376	2.0	\$143,845	
1112 Systems Analyst III	20	1.0	\$69,158	1.0	\$73,104	
0292 Administrative Analyst II	19	1.0	\$60,678			
0050 Administrative Assistant IV	18	0.6	\$28,138	3.0	\$174,631	
0048 Administrative Assistant III	16	1.0	\$43,591	1.0	\$48,004	
0047 Administrative Assistant II	14	11.0	\$434,149	10.0	\$443,057	
0556 Law Clerk I	14	4.6	\$156,700	2.0	\$75,158	
0936 Stenographer V	13	1.0	\$40,819	1.0	\$43,050	
0907 Clerk V	11	13.0	\$409,672	11.0	\$387,404	
0935 Stenographer IV	11	4.0	\$110,390	4.0	\$134,948	
1158 Assistant State's Attorney	A16	1.0	\$80,742	1.0	\$60,004	
1156 Assistant State's Attorney	A14	3.0	\$224,985	3.0	\$255,061	
1155 Assistant State's Attorney	A13	2.0	\$138,584	1.0	\$83,612	
1152 Assistant State's Attorney	A10	2.0	\$125,854	1.0	\$73,308	
1148 Assistant State's Attorney	A06	1.0	\$54,345	1.0	\$73,308	
0696 Investigator II (State's Attorney)	SA2	2.0	\$147,490	3.0	\$210,286	
2502 Investigator IV (Accountant/State's Attorney)	22			1.0	\$91,061	
		54.2	\$2,594,029	50.0	\$2,719,069	
TOTAL BUDGETED SALARIES AND POSITIONS		54.2	\$2,594,029	50.0	\$2,719,100	
TURNOVER ADJUSTMENT					(\$81,500)	
OPERATING FUNDS TOTAL		54.2	\$2,594,029	50.0	\$2,637,600	

PERSONAL SERVICES - SUMMARY OF POSITIONS BY GRADE

Department 561 State's Attorney Narcotics Forfeiture

		2007 Opriation	APPROVED & ADOPTED	
GRADE	FTE POS.	SALARIES	FTE POS.	SALARIES
SA2	2.0	\$147,490	3.0	\$210,286
A16	1.0	\$80,742	1.0	\$60,004
A14	3.0	\$224,985	3.0	\$255,061
A13	2.0	\$138,584	1.0	\$83,612
A10	2.0	\$125,854	1.0	\$73,308
A06	1.0	\$54,345	1.0	\$73,308
24	1.0	\$79,508	1.0	\$83,531
23	1.0	\$86,204	1.0	\$90,566
22	2.0	\$166,646	3.0	\$266,192
20	3.0	\$205,534	3.0	\$216,949
19	1.0	\$60,678		
18	0.6	\$28,138	3.0	\$174,631
16	1.0	\$43,591	1.0	\$48,004
14	15.6	\$590,849	12.0	\$518,215
13	1.0	\$40,819	1.0	\$43,050
11	17.0	\$520,062	15.0	\$522,352
TOTAL BUDGETED SALARIES AND POSITIONS	54.2	\$2,594,029	50.0	\$2,719,100
TURNOVER ADJUSTMENT				(81,500)
OPERATING FUNDS TOTAL	54.2	\$2,594,029	50.0	\$2,637,600

Department 562 State's Attorney Bad Check Diversion Program

ACCOUNT NUMBER AND TITLE	2007 EXPENDITURES	07 ADJUSTED APPROPRIATION	APPROVED & ADOPTED	DIFFERENCE
PERSONAL SERVICES				
186 / 501860 Training Programs for Staff Personnel	18,826.70	45,600	82,800	37,200
PERSONAL SERVICES TOTAL	\$18,826.70	\$45,600	\$82,800	37,200
CONTRACTUAL SERVICES				
240 / 520490 Printing and Publishing		5,000	10,000	5,000
CONTRACTUAL SERVICES TOTAL		\$5,000	\$10,000	5,000
SUPPLIES AND MATERIALS				
350 / 530600 Office Supplies		500	2,200	1,700
SUPPLIES AND MATERIALS TOTAL		\$500	\$2,200	1,700
CAPITAL OUTLAY				
579 / 560450 Computer Equipment		9,500	9,500	
CAPITAL OUTLAY TOTAL		\$9,500	\$9,500	
CONTINGENCY				
814 / 580380 Appropriation Adjustments		39,400	133,800	94,400
CONTINGENCY TOTAL		\$39,400	\$133,800	94,400
OPERATING FUNDS TOTAL	\$18,826.70	\$100,000	\$238,300	138,300
New/Replacement Capital Equipment Request - 5620101*				
579 / 560450 Computer Equipment		9,500		(9,500)
NEW/REPLACEMENT CAPITAL EQUIPMENT REQUEST TOTAL		\$9,500		(9,500)

^{*} FY2007 Adjusted Appropriation and Expenditures for all capital equipment accounts represent the year-end balance and accummulated charges, respectively from current and previous fiscal years.

Department 566 Capital Litigation Trust Fund

ACCOUNT NUMBER AND TITLE	2007 EXPENDITURES	07 ADJUSTED APPROPRIATION	APPROVED & ADOPTED	DIFFERENCE
PERSONAL SERVICES				_
110 / 501010 Salaries and Wages of Regular Employees			1,854,800	1,854,800
170 / 501510 Mandatory Medicare Costs			150,100	150,100
172 / 501540 Workers' Compensation			24,700	24,700
174 / 501570 Pension			139,900	139,900
175 / 501590 Life Insurance Program			37,700	37,700
176 / 501610 Health Insurance			218,400	218,400
177 / 501640 Dental Insurance Plan			8,000	8,000
178 / 501660 Unemployment Compensation			24,700	24,700
179 / 501690 Vision Care Insurance			2,700	2,700
189 / 501950 Allowances Per Collective Bargaining Agreement			3,000	3,000
PERSONAL SERVICES TOTAL			\$2,464,000	2,464,000
CONTINGENCY				
814 / 580380 Appropriation Adjustments			187,900	187,900
818 / 580033 Reimbursement to Designated Fund			124,600	124,600
883 / 580260 Cook County Administration			165,000	165,000
CONTINGENCY TOTAL			\$477,500	477,500
OPERATING FUNDS TOTAL			\$2,941,500	2,941,500

Department 566 Capital Litigation Trust Fund

				2007 PRIATION		PROVED DOPTED
JOB CO	DE AND TITLE	GRADE	FTE POS.	SALARIES	FTE POS.	SALARIES
01 STA	TE'S ATTORNEY'S CAPITAL LITIGATION TRUST FUND					
01 5	STATE'S ATTORNEY'S CAPITAL LITIGATION TRUST FUND - 5660101					
0056	Project Director	22			1.0	\$87,539
0642	Investigator V	22			1.0	\$86,275
0667	Victim Witness Coordinator II	15			3.0	\$137,034
0936	Stenographer V	13			1.0	\$41,808
1162	Assistant State's Attorney	A20			2.5	\$256,287
1159	Assistant State's Attorney	A17			2.0	\$196,829
1158	Assistant State's Attorney	A16			2.0	\$173,956
1156	Assistant State's Attorney	A14			1.0	\$80,788
1148	Assistant State's Attorney	A06			1.0	\$58,542
0696	Investigator II (State's Attorney)	SA2			10.0	\$735,734
					24.5	\$1,854,792
TOTAL	BUDGETED SALARIES AND POSITIONS				24.5	\$1,854,800
TURNO	VER ADJUSTMENT					
OPERA	TING FUNDS TOTAL				24.5	\$1,854,800

PERSONAL SERVICES - SUMMARY OF POSITIONS BY GRADE

Department 566 Capital Litigation Trust Fund

	2007 APPROPRIATION			ROVED OOPTED
GRADE	FTE POS.	SALARIES	FTE POS.	SALARIES
SA2			10.0	\$735,734
A20			2.5	\$256,287
A17			2.0	\$196,829
A16			2.0	\$173,956
A14			1.0	\$80,788
A06			1.0	\$58,542
22			2.0	\$173,814
15			3.0	\$137,034
13			1.0	\$41,808
TOTAL BUDGETED SALARIES AND POSITIONS			24.5	\$1,854,800
TURNOVER ADJUSTMENT				
OPERATING FUNDS TOTAL			24.5	\$1,854,800

SECTION CONTENTS

Department Narrative Department Budget

- -- Distribution by Appropriation Classification
 -- Personal Services, Summary of Positions
 -- Summary of Positions by Grade

Grant Summary Grant Budget(s)

060 - County Treasurer	U-1
534 - County Treasurer - Tax Sales Automation Fund	U-10

060 COUNTY TREASURER

http://www.co.cook.il.us

OVERVIEW

DEPARTMENT MISSION

The Office of the Treasurer is responsible for the collection of real estate tax revenues and the distribution of those funds to taxing agencies throughout Cook County. The Office also serves as the County's banker, responsible for the safekeeping and prudent investment of public funds.

GOALS AND OBJECTIVES

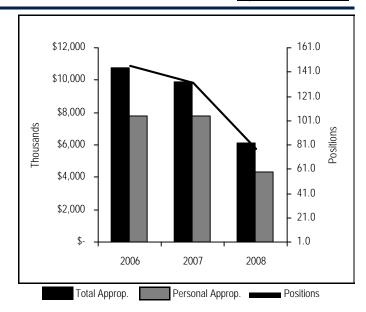
- Increase operational efficiencies for collections, refunds and distributions.
- Expand automation throughout office.
- Decrease reliance on Corporate Funds by Increasing Revenues in Automation Fund.

SUMMARY OF OPERATIONS

The Office of the Cook County Treasurer, a constitutional office in Illinois, manages the second largest property-tax collection system in the United States of America. The Cook County Treasurer's Office is chiefly responsible for mailing tax bills and accurately collecting, investing, distributing and issuing refunds on approximately \$10 billion in real-estate tax payments annually. These billings and collections involve the owners and owners' representatives for nearly 1.7 million parcels of taxable real estate, whose tax payments support 1,700 local governmental agencies and subagencies across Cook County. As one of the leading sources of revenue in Illinois, these property taxes provide crucial financial support to local schools, municipalities, police and fire protection, libraries, park systems, townships, senior services, transportation programs, sewage and drainage, local economic development projects, mosquito abatement and a host of other public health and safety initiatives.

	Appropriations (\$thousands)					
Fund Category	2006 Adopted	2007 Adopted	2008 Approved & Adopted			
General	10,757.6	9,870.0	6,120.5			
Total	10,757.6	9,870.0	6,120.5			
	Adopted	Adopted	Adopted			
FTE Positions	146.1	132.4	77.5			

^{*} Grants prior to FY2008 can be found in Tab Z of the corresponding fiscal year.



MAJOR ACCOMPLISHMENTS

- · Improved services to citizens
- Expanded Internet web site
- Increased revenues

KEY BUDGET INITIATIVES

- Decrease number of full time equivalent employees
- Decrease operating budget
- Increase Automation Fund revenues

PROGRAMS

AUTOMATION PLAN

An in-house Information Technology Staff developed a 5-Year Automation Plan comprised of data repository, 36 modules, an information portal and an imaging/workflow system. The major automation efforts have included a comprehensive Refund System that streamlines the entire refund process. The next two projects include upgrades to the IT infrastructure and restructuring of the technology architecture.

WEB BASED SYSTEMS

Treasurer's based The web site Cookcountytreasurer.com – provides various information to taxpayers including: payment status; 3 year history of homeowners exemptions; searches for refunds; name change forms, applications for receiving copy of bill, annual tax sale and scavenger sale information; tax due dates; portal for e-mailing questions including eligibility for refunds. Over 5 million payments have been made using the Tax-Paying Agent Program since the implementation of the system in September 2003. The Online Taxing Agency Extranet provides informational site for communicating with taxing agencies. The reporting to Taxing Agencies has been streamlined by eliminating the mailing of between 2,000 and 4,000 reports each week.

TAXPAYER CONVENIENCE

The Treasurer provides three (3) convenient methods of paying Cook County taxes: Chase Bank Branches; Community Banking Program; and On-Line payments. There are close to 300 Chase Branches, including 69 locations in Dominick's Grocery Stores that accept property tax payments. These locations accepted over 1.5 million payments. There were over 200 community banks that participated in the program. Over 365,000 payments have been made on-line.

TREASURER'S OUTREACH PROGRAM & SERVICES (TOPS)-FESTIVALS & COMMUNITY EVENTS

The Treasurer's Outreach Program & Services Program has distributed property-tax information to thousands of homeowners and has been represented at nearly 100 summer festivals and events. This program has also reached out to ethnic and minority groups in order to provide information about the property-tax system.

STATISTICS

CRITERIA	2006	2007	2008 E
Condemnation Court Orders Received & Recorded	439	450	425
Refunds for Overpayment, Court Orders	282,025	280,000	240,000
Investment Transactions	43,279	41,000	41,000
Scavenger Sales-Parcels	18,154		18,000
Number of Tax Installment Transactions*	*	*	*

Department 060 County Treasurer

ACCOUNT NU	JMBER AND TITLE	2007 EXPENDITURES	07 ADJUSTED APPROPRIATION	APPROVED & ADOPTED	DIFFERENCE
PERSONAL S	SERVICES				
110 / 501010	Salaries and Wages of Regular Employees	7,095,384.11	7,307,167	3,984,100	(3,323,067)
120 / 501210	Overtime Compensation	34,006.45	89,500	12,000	(77,500)
129 / 501300	Salaries and Wages of Seasonal Work Employees	32,795.82	36,000	100	(35,900)
185 / 501810	Professional and Technical Membership Fees	2,725.50	2,960	2,000	(960)
186 / 501860	Training Programs for Staff Personnel	9,769.60	9,800	5,000	(4,800)
190 / 501970	Transportation and Other Travel Expenses for Employees		1,176	100	(1,076)
PERSONAL S	SERVICES TOTAL	\$7,174,681.48	\$7,446,603	\$4,003,300	(3,443,303)
CONTRACTU	AL SERVICES				
214 / 520030	Armored Car Service	19,600.00	19,600	19,600	
217 / 520100	Transportation for Specific Activities and Purposes		98	100	2
225 / 520260	Postage	1,303,784.50	1,301,364	1,214,200	(87,164)
228 / 520280	Delivery Services		98	100	2
240 / 520490	Printing and Publishing	559,429.37	572,000	628,000	56,000
242 / 520550	Surveys, Operations and Reports	8,365.80	9,800	9,800	
245 / 520610	Advertising For Specific Purposes	5,552.22	9,800	4,900	(4,900)
246 / 520650	Imaging of Records		490	500	10
250 / 520730	Premiums on Fidelity, Surety Bonds and Public Liability	67,544.00	75,000	40,000	(35,000)
260 / 520830	Professional and Managerial Services	108,768.46	109,760	22,400	(87,360)
261 / 520890	Legal Fees Regarding Labor Matters	105,000.00	105,000	30,000	(75,000)
CONTRACTU	AL SERVICES TOTAL	\$2,178,044.35	\$2,203,010	\$1,969,600	(233,410)
SUPPLIES AN	ND MATERIALS				
320 / 530100	Wearing Apparel	4,825.16	4,900	4,900	
350 / 530600	Office Supplies	45,551.67	44,100	22,100	(22,000)
353 / 530640	Books, Periodicals, Publications, Archives and Data Services	7,555.10	7,283	1,000	(6,283)
353 / 530675	County Wide Lexis-Nexis Contract			2,000	2,000
355 / 530700	Photographic and Reproduction Supplies	476.40	490	500	10
388 / 531650	Computer Operation Supplies	29,313.76	29,400	5,000	(24,400)
SUPPLIES AN	ND MATERIALS TOTAL	\$87,722.09	\$86,173	\$35,500	(50,673)
OPERATION A	AND MAINTENANCE				
440 / 540130	Maintenance and Repair of Office Equipment	11,655.65	11,800	9,800	(2,000)
441 / 540170	Maintenance and Repair of Data Processing Equipment and Software	62,998.74	83,837	100	(83,737)
441 / 540172	County Wide Contract for Maintenance of Data Processing Equipment			100	100
445 / 540290	Operation of Automotive Equipment	7,698.84	8,000	8,000	
OPERATION A	AND MAINTENANCE TOTAL	\$82,353.23	\$103,637	\$18,000	(85,637)
RENTAL AND		, , , , , , , ,	,,	,	(,,
630 / 550010	Rental of Office Equipment	95,699.32	95,157	60,000	(35,157)
630 / 550018	County Wide Canon Photocopier Lease			21,800	21,800
634 / 550060	Rental of Automotive Equipment	10,915.76	9,800	9,800	
RENTAL AND	LEASING TOTAL	\$106,615.08	\$104,957	\$91,600	(13,357)
CONTINGENO		***************************************	,,,,,,,	***,	(10,001)
881 / 580240		2,142.81	2,450	2,500	50
CONTINGENO	·	\$2,142.81	\$2,450	\$2,500	50
	FUNDS TOTAL	\$9,631,559.04	\$9,946,830		
		φ7,031,339.U4	φ7,740,03U	\$6,120,500	(3,826,330)
_	placement Capital Equipment Request - 71700060*				
	Computer Equipment	4,253,098.51	320,000	262,600	(57,400)
NEW/REPLAC	CEMENT CAPITAL EQUIPMENT REQUEST TOTAL	\$4,253,098.51	\$320,000	\$262,600	(57,400)

^{*} Capital equipment requests for 717000 accounts only represent amounts exceeding projected unexpended balances at the year-end of FY2006. Capital equipment expenditures represent charges against current and previous fiscal appropriations.

Major Capital Equipment Request

71520330 - TREASURER GENERAL LEDGER

579 / 560450 Computer Equipment

1,000,000.00

ACCOUNT NUMBER AND TITLE	2007 EXPENDITURES	07 ADJUSTED APPROPRIATION	APPROVED & ADOPTED	DIFFERENCE
Major Capital Equipment Request				
MAJOR CAPITAL EQUIPMENT REQUEST TOTAL	\$1,000,000.00			

			2007 APPROPRIATION		APPROVED & ADOPTED	
JOB (CODE AND TITLE	GRADE		SALARIES	FTE POS.	SALARIES
01 EX	ECUTIVE DIVISION					
01	EXECUTIVE - 0601228					
8000	County Treasurer	S	1.0	\$105,000	1.0	\$105,000
0108	Deputy County Treasurer	24	2.0	\$256,468		
0285	Assistant To County Treasurer	22	1.0	\$82,119	1.0	\$86,275
00 511	NAMES DIVISION		4.0	\$443,587	2.0	\$191,275
	NANCE DIVISION ADMINISTRATION - 0601231					
0108	Deputy County Treasurer	24	1.0	\$128,234	1.0	\$147,084
0050	Administrative Assistant IV	18	1.0	\$56,541	1.0	\$59,401
0030	Administrative Assistant I	12	0.2	\$9,637	1.0	\$37,401
1101	Computer Operator I	12	1.0	\$40,595	1.0	\$43,404
1101	Computer Operator i	12				
02	ACCOUNTING - GENERAL/RECORD KEEPING - 0601232		3.2	\$235,007	3.0	\$249,889
		24	1.0	¢101 021		
0118	Financial Control Officer	24	1.0	\$101,831		
0113 0142	Director of Financial Control IV	24 13	1.0	\$96,227	1.0	\$43,938
0369	Accountant II Tax Examiner IV	13	1.0	\$39,433	1.0	\$43,930
0307	TOA CAUTITIES TV	13	3.0	\$237,491	1.0	\$43,938
03	HUMAN RESOURCES - 0601233		3.0	\$237,471	1.0	φ 4 3,730
1137	Manager-Systems Development	23	1.0	\$86,990		
0050	Administrative Assistant IV	18	1.0	\$54,884		
0048	Administrative Assistant III	16	1.0	\$48,795		
			3.0	\$190,669		,
04	GENERAL OFFICE SUPPLIES - 0601234					
0048	Administrative Assistant III	16	0.2	\$12,765		
0709	Personnel Technician IV	13	1.0	\$39,433	1.0	\$42,371
0907	Clerk V	11	0.2	\$8,997		
4640	Collector II	11	2.0	\$73,032	2.0	\$78,161
ΛĒ	RECORDS RETENTION - 0601408		3.4	\$134,227	3.0	\$120,532
0048	Administrative Assistant III	16	1.0	\$51,058		
4225	Warehouse Records Clerk IV	13	1.0	\$34,479	1.0	\$38,441
			2.0	\$85,537	1.0	\$38,441
03 C	DLLECTION DIVISION		2.0	400,007		400/111
01	ADMINISTRATIVE - 0601239					
0118	Financial Control Officer	24	1.0	\$96,121		
0186	Cash Management Director/Investment	24	1.0	\$117,033		
0048	Administrative Assistant III	16	1.0	\$51,058		
0370	Tax Examiner V	15	1.0	\$47,650	1.0	\$50,709
			4.0	\$311,862	1.0	\$50,709
	ACCOUNTING - 0601409					
1114	Systems Analyst V	23	1.0	\$73,392		
0111	Director of Financial Control II	21	1.0	\$62,104		
1113	Systems Analyst IV	21	1.0	\$71,392		
0144	Accountant IV	17	1.0	\$52,934	1.0	AFE /40
0291	Administrative Analyst I	17	3.0	\$152,342	1.0	\$55,613
0048 0370	Administrative Assistant III Tax Examiner V	16 15	3.0 1.0	\$133,337 \$40,065	3.0 1.0	\$146,944 \$44,178
03/0	TUA LAUTHING V	10	1.0	\$4U,UU3	1.0	944,178

			2007 APPROPRIATION			PROVED DOPTED
JOB C	CODE AND TITLE	GRADE	FTE POS.	SALARIES	FTE POS.	SALARIES
4694	Tax Services Supervisor II	15	1.0	\$47,784	1.0	\$51,593
0369	Tax Examiner IV	13	1.0	\$39,433	1.0	\$44,728
0360	Tax Collection Supervisor I	12	1.0	\$36,839	1.0	\$40,659
1101	Computer Operator I	12	1.0	\$39,695	1.0	\$42,123
0955	Data Entry Operator III	11	0.2	\$8,563		
			15.2	\$757,880	9.0	\$425,838
	BUDGET AND PURCHASING - 0601241					
0813	Project Leader-Mid Range Systems	23	1.0	\$84,799	1.0	\$91,133
1114	Systems Analyst V	23	1.0	\$78,346	1.0	\$87,682
0292	Administrative Analyst II	19	2.0	\$117,699		
0291	Administrative Analyst I	17	1.0	\$54,484	1.0	\$57,240
			5.0	\$335,328	3.0	\$236,055
	CASH MANAGEMENT - 0601242					
0118	Financial Control Officer	24	1.0	\$101,831		
0112	Director of Financial Control III	23	2.0	\$173,683	1.0	\$91,905
1108	Programmer IV	22	1.0	\$66,054		
0051	Administrative Assistant V	20	1.0	\$56,067		
0145	Accountant V	19	1.0	\$49,261		
0048	Administrative Assistant III	16	1.0	\$51,058		
0143	Accountant III	15	1.0	\$43,073	1.0	\$45,817
4694	Tax Services Supervisor II	15	1.0	\$47,784	1.0	\$50,709
0047	Administrative Assistant II	14	2.0	\$92,249		
0142	Accountant II	13	1.0	\$39,433	1.0	\$42,640
0046	Administrative Assistant I	12	1.0	\$38,547	1.0	\$41,506
0955	Data Entry Operator III	11	0.2	\$9,546		
0.5	CONTROL CAMP DELIEN AVAILABLE		13.2	\$768,586	5.0	\$272,577
	CONTROLS AND REVIEW - 0601243	10	1.0	¢E0.01/		
0292	Administrative Analyst II	19	1.0	\$59,216		
0143	Accountant III	15	2.0	\$84,658		
0907	Clerk V	11	0.2	\$8,620		
04 SY	STEMS DIVISION		3.2	\$152,494		
	DATA BASE AND SOFTWARE DEVELOPMENT - 0600610					
0813	Project Leader-Mid Range Systems	23	1.0	\$85,235		
			1.0	\$85,235		
	FFICE SERVICES DIVISION					
	ADMINISTRATIVE - 0601410					
0708	Personnel Director	24			1.0	\$95,630
0295	Administrative Analyst V	23	1.0	\$72,422		
0231	Cashier Division Supervisor II	16	1.0	\$52,094		
0047	Administrative Assistant II	14	1.0	\$42,414	0.5	\$22,504
0359	Tax Collection Supervisor II	14	1.0	\$37,602	1.0	\$37,773
ດວ	TAXPAYER ASSISTANCE - 0601251		4.0	\$204,532	2.5	\$155,907
0106	Assistant County Treasurer III	23	1.0	\$74,864		
0100	Assistant County Treasurer II	23	1.0	\$65,927		
0102	Accountant V	19	1.0	\$59,216		
0251	Business Manager I	18	1.0	\$39,210 \$47,628	1.0	\$63,087
0291	Administrative Analyst I	17	3.0	\$47,628 \$153,636	3.0	\$63,087 \$163,691
0048	Administrative Assistant III	16	3.0	\$153,030 \$153,149	3.0	\$165,279
UU40	Annumental desired Apply (III)	10	3.0	φ100,14 9	3.0	φ100,275

			2007 APPROPRIATION		APPROVED & ADOPTED	
JOB C	CODE AND TITLE	GRADE	FTE POS.	SALARIES	FTE POS.	SALARIES
0143	Accountant III	15	1.0	\$47,784		
0370	Tax Examiner V	15	1.0	\$49,414	1.0	\$52,260
4692	Tax Information Representative III	15	1.0	\$46,864	1.0	\$51,319
0047	Administrative Assistant II	14	2.0	\$86,482	2.0	\$94,075
0046	Administrative Assistant I	12	2.0	\$67,731	2.0	\$82,400
0228	Cashier III	12	0.2	\$9,210		
0907	Clerk V	11	0.2	\$7,114		
			17.4	\$869,019	13.0	\$672,111
03	COLLECTIONS - 0601252					
1114	Systems Analyst V	23	1.0	\$82,119		
1112	Systems Analyst III	20	1.0	\$62,805		
0291	Administrative Analyst I	17	1.0	\$50,200	1.0	\$55,613
0048	Administrative Assistant III	16	4.0	\$200,865	2.0	\$86,560
0047	Administrative Assistant II	14	1.0	\$47,175	1.0	\$50,062
0917	Mail Section Supervisor	14	1.0	\$45,092	1.0	\$44,418
0046	Administrative Assistant I	12	1.0	\$39,695	1.0	\$42,123
1101	Computer Operator I	12	1.0	\$40,902	1.0	\$43,404
0907	Clerk V	11	0.2	\$9,062		
			11.2	\$577,915	7.0	\$322,180
04	REFUNDS - 0601253					
0253	Business Manager III	22	1.0	\$64,984		
0293	Administrative Analyst III	21	2.0	\$138,254	2.0	\$143,326
0144	Accountant IV	17	2.0	\$97,597	1.0	\$51,889
0351	Condemnation Awards Officer II	17	1.0	\$43,222		
0048	Administrative Assistant III	16	5.0	\$232,504	4.0	\$199,118
0361	Tax Collection Supervisor III	16	1.0	\$52,109		
0557	Law Clerk II (Attorney)	16	1.0	\$42,697	1.0	\$47,048
1109	Programmer I	16	1.0	\$39,391		
0143	Accountant III	15	2.0	\$94,456	1.0	\$48,115
0047	Administrative Assistant II	14	1.0	\$43,296		
0230	Cashier Division Supervisor I	14	1.0	\$37,457	2.0	\$88,048
1102	Computer Operator II	14	1.0	\$45,074	1.0	\$48,117
0046	Administrative Assistant I	12	0.2	\$9,210		
1101	Computer Operator I	12	1.2	\$48,503	1.0	\$42,123
0173	Bookkeeper III	11	0.4	\$18,128		
0955	Data Entry Operator III	11	0.4	\$18,259		
4640	Collector II	11	0.2	\$8,997		
			21.4	\$1,034,138	13.0	\$667,784
06 LE	GAL DIVISION					
	ADMINISTRATION - 0600616					
0057	Director of Communications	24	1.0	\$89,848	1.0	\$106,983
1034	Chief Legal Counsel - Treasurer	24	1.0	\$101,831	1.0	\$110,313
	TAY CALL CECTION 0/00/47		2.0	\$191,679	2.0	\$217,296
0144	TAX SALE SECTION - 0600617 Accountant IV	17	1.0	\$50,682		
0291	Administrative Analyst I	17	1.0	φJU,002	1.0	\$55,721
0164	-	14	1.0	¢27 1∩7		
	Refund Supervisor Tay Sorvices Supervisor I		1.0	\$37,107 \$20,015	1.0	\$41,189 \$42,250
4693	Tax Services Supervisor I	14	1.0	\$38,815 \$35,740	1.0	\$43,250
0369	Tax Examiner IV	13	1.0	\$35,749	1.0	\$41,250
0046	Administrative Assistant I	12	1.0	\$39,581		

			2007 PRIATION		ROVED DOPTED
JOB CODE AND TITLE	GRADE	FTE POS.	SALARIES	FTE POS.	SALARIES
		5.0	\$201,934	4.0	\$181,410
03 LEGAL DEPARTMENT - 0600618					
0106 Assistant County Treasurer III	23	1.0	\$84,635	1.0	\$90,566
1114 Systems Analyst V	23	1.0	\$82,119		
0102 Assistant County Treasurer II	22	1.0	\$65,013		
0050 Administrative Assistant IV	18	1.0	\$58,249		
1036 Assistant General Counsel	18	1.0	\$51,548	1.0	\$56,556
0291 Administrative Analyst I	17	2.0	\$98,889	2.0	\$106,460
1109 Programmer I	16	1.0	\$40,950	1.0	\$43,026
0907 Clerk V	11	0.2	\$9,177		
		8.2	\$490,580	5.0	\$296,608
07 OUTREACH PROGRAM AND SERVICES (TOPS)					
01 ADMINISTRATION - 0600701					
0820 Chief of Government And Community Affairs	24	1.0	\$89,278	1.0	\$93,794
		1.0	\$89,278	1.0	\$93,794
02 ETHNIC AFFAIRS/SENIOR CITIZENS OUTREACH PROGRAM - 0600702					
0852 Information Supervisor	16	1.0	\$47,455	1.0	\$51,822
		1.0	\$47,455	1.0	\$51,822
03 COMMUNITY PROGRAMS - 0600703					
0047 Administrative Assistant II	14	1.0	\$42,146	1.0	\$45,008
		1.0	\$42,146	1.0	\$45,008
TOTAL BUDGETED SALARIES AND POSITIONS		132.4	\$7,486,579	77.5	\$4,333,200
TURNOVER ADJUSTMENT					(\$349,100)
OPERATING FUNDS TOTAL		132.4	\$7,486,579	77.5	\$3,984,100

PERSONAL SERVICES - SUMMARY OF POSITIONS BY GRADE

		2007 PRIATION	APPROVED & ADOPTED		
GRADE	FTE POS.	SALARIES	FTE POS.	SALARIES	
S	1.0	\$105,000	1.0	\$105,000	
24	11.0	\$1,178,702	5.0	\$553,804	
23	12.0	\$978,604	4.0	\$361,286	
22	5.0	\$344,097	1.0	\$86,275	
21	4.0	\$271,750	2.0	\$143,326	
20	2.0	\$118,872			
19	5.0	\$285,392			
18	5.0	\$268,850	3.0	\$179,044	
17	15.0	\$753,986	10.0	\$546,227	
16	25.2	\$1,209,285	15.0	\$739,797	
15	12.0	\$549,532	8.0	\$394,700	
14	14.0	\$594,909	11.5	\$514,444	
13	6.0	\$227,960	6.0	\$253,368	
12	10.8	\$420,145	9.0	\$377,742	
11	4.4	\$179,495	2.0	\$78,161	
TOTAL BUDGETED SALARIES AND POSITIONS	132.4	\$7,486,579	77.5	\$4,333,200	
TURNOVER ADJUSTMENT				(349,100)	
OPERATING FUNDS TOTAL	132.4	\$7,486,579	77.5	\$3,984,100	

Department 534 County Treasurer - Tax Sales Automation Fund

ACCOUNT NUMBER AND TITLE	2007 EXPENDITURES	07 ADJUSTED APPROPRIATION	APPROVED & ADOPTED	DIFFERENCE
PERSONAL SERVICES				-
110 / 501010 Salaries and Wages of Regular Employees	334,945.14	732,662	4,388,000	3,655,338
115 / 501170 Appropriation Adjustment for Personal Services			14,400	14,400
120 / 501210 Overtime Compensation		10,500	22,000	11,500
129 / 501300 Salaries and Wages of Seasonal Work Employees			51,200	51,200
170 / 501510 Mandatory Medicare Costs	4,920.39	5,455	50,300	44,845
175 / 501590 Life Insurance Program	1,063.18	1,372	15,000	13,628
176 / 501610 Health Insurance	43,516.87	56,748	482,000	425,252
177 / 501640 Dental Insurance Plan	1,287.62	2,127	21,600	19,473
179 / 501690 Vision Care Insurance	698.00	705	6,400	5,695
183 / 501770 Seminars for Professional Employees		2,000	1,000	(1,000)
185 / 501810 Professional and Technical Membership Fees	820.00	600	1,500	900
186 / 501860 Training Programs for Staff Personnel	11,569.50	43,000	44,800	1,800
190 / 501970 Transportation and Other Travel Expenses for Employees		2,500	3,600	1,100
PERSONAL SERVICES TOTAL	\$398,820.70	\$857,669	\$5,101,800	4,244,131
CONTRACTUAL SERVICES				
245 / 520610 Advertising For Specific Purposes			4,900	4,900
260 / 520830 Professional and Managerial Services	10,000.00	105,000	95,000	(10,000)
CONTRACTUAL SERVICES TOTAL	\$10,000.00	\$105,000	\$99,900	(5,100)
SUPPLIES AND MATERIALS				
350 / 530600 Office Supplies	556.84	1,000	23,100	22,100
353 / 530640 Books, Periodicals, Publications, Archives and Data Services	379.50	500	5,000	4,500
388 / 531650 Computer Operation Supplies	102,157.17	99,450	153,400	53,950
SUPPLIES AND MATERIALS TOTAL	\$103,093.51	\$100,950	\$181,500	80,550
OPERATION AND MAINTENANCE				
441 / 540170 Maintenance and Repair of Data Processing Equipment and Software	230,883.79	230,350	318,000	87,650
OPERATION AND MAINTENANCE TOTAL	\$230,883.79	\$230,350	\$318,000	87,650
CAPITAL OUTLAY				
530 / 560510 Office Furnishings and Equipment			59,000	59,000
579 / 560450 Computer Equipment		345,000	365,000	20,000
CAPITAL OUTLAY TOTAL		\$345,000	\$424,000	79,000
CONTINGENCY				
883 / 580260 Cook County Administration	49,414.00	49,414	47,300	(2,114)
CONTINGENCY TOTAL	\$49,414.00	\$49,414	\$47,300	(2,114)
OPERATING FUNDS TOTAL	\$792,212.00	\$1,688,383	\$6,172,500	4,484,117
New/Replacement Capital Equipment Request - 5341897*				
530 / 560510 Office Furnishings and Equipment			59,000	59,000
579 / 560450 Computer Equipment			365,000	365,000
NEW/REPLACEMENT CAPITAL EQUIPMENT REQUEST TOTAL		-	\$424,000	424,000

^{*} Capital equipment requests for 717000 accounts only represent amounts exceeding projected unexpended balances at the year-end of FY2006. Capital equipment expenditures represent charges against current and previous fiscal appropriations.

Department 534 County Treasurer - Tax Sales Automation Fund

			2007 Opriation	APPROVED & ADOPTED	
JOB CODE AND TITLE	GRADE	FTE POS.	SALARIES	FTE POS.	SALARIES
01 INFORMATION AND TECHNOLOGY DIVISION					
01 ADMINISTRATION - 5341897					
1133 Chief Information Officer	24	1.0	\$117,033	1.0	\$136,579
0108 Deputy County Treasurer	24			3.0	\$454,166
0118 Financial Control Officer	24			3.0	\$380,185
0186 Cash Management Director/Investment	24			1.0	\$141,200
1055 Project Director V	24			1.0	\$141,200
0813 Project Leader-Mid Range Systems	23	2.0	\$141,844	3.0	\$227,435
0113 Director of Financial Control IV	24			1.0	\$101,096
0106 Assistant County Treasurer III	23	1.0	\$70,922	1.0	\$83,762
0112 Director of Financial Control III	23			1.0	\$73,243
1114 Systems Analyst V	23	3.0	\$219,546	5.0	\$399,110
1137 Manager-Systems Development	23			1.0	\$92,451
0102 Assistant County Treasurer II	22			2.0	\$152,314
0253 Business Manager III	22			1.0	\$71,944
1108 Programmer IV	22			1.0	\$79,992
0111 Director of Financial Control II	21			1.0	\$63,647
1113 Systems Analyst IV	21	1.0	\$65,927	2.0	\$136,354
0051 Administrative Assistant V	20			1.0	\$64,331
1112 Systems Analyst III	20			1.0	\$68,272
0145 Accountant V	19	2.0	\$115,442	4.0	\$238,884
0292 Administrative Analyst II	19			3.0	\$190,234
0050 Administrative Assistant IV	18			2.0	\$120,597
0144 Accountant IV	17			2.0	\$109,265
0291 Administrative Analyst I	17			2.0	\$106,738
0351 Condemnation Awards Officer II	17			1.0	\$47,538
0048 Administrative Assistant III	16			5.0	\$272,071
0231 Cashier Division Supervisor II	16			1.0	\$54,729
0361 Tax Collection Supervisor III	16			1.0	\$40,887
1109 Programmer I	16			1.0	\$43,337
0143 Accountant III	15			3.0	\$156,122
0047 Administrative Assistant II	14			2.0	\$98,179
0046 Administrative Assistant I	12			1.0	\$42,123
		10.0	\$730,714	58.0	\$4,387,985
TOTAL BUDGETED SALARIES AND POSITIONS		10.0	\$730,714	58.0	\$4,388,000
TURNOVER ADJUSTMENT					
OPERATING FUNDS TOTAL		10.0	\$730,714	58.0	\$4,388,000

PERSONAL SERVICES - SUMMARY OF POSITIONS BY GRADE

Department 534 County Treasurer - Tax Sales Automation Fund

	2007 Appropriation			ROVED OOPTED
GRADE	FTE POS.	SALARIES	FTE POS.	SALARIES
24	1.0	\$117,033	10.0	\$1,354,426
23	6.0	\$432,312	11.0	\$876,001
22			4.0	\$304,250
21	1.0	\$65,927	3.0	\$200,001
20			2.0	\$132,603
19	2.0	\$115,442	7.0	\$429,118
18			2.0	\$120,597
17			5.0	\$263,541
16			8.0	\$411,024
15			3.0	\$156,122
14			2.0	\$98,179
12			1.0	\$42,123
TOTAL BUDGETED SALARIES AND POSITIONS	10.0	\$730,714	58.0	\$4,388,000
TURNOVER ADJUSTMENT				
OPERATING FUNDS TOTAL	10.0	\$730,714	58.0	\$4,388,000